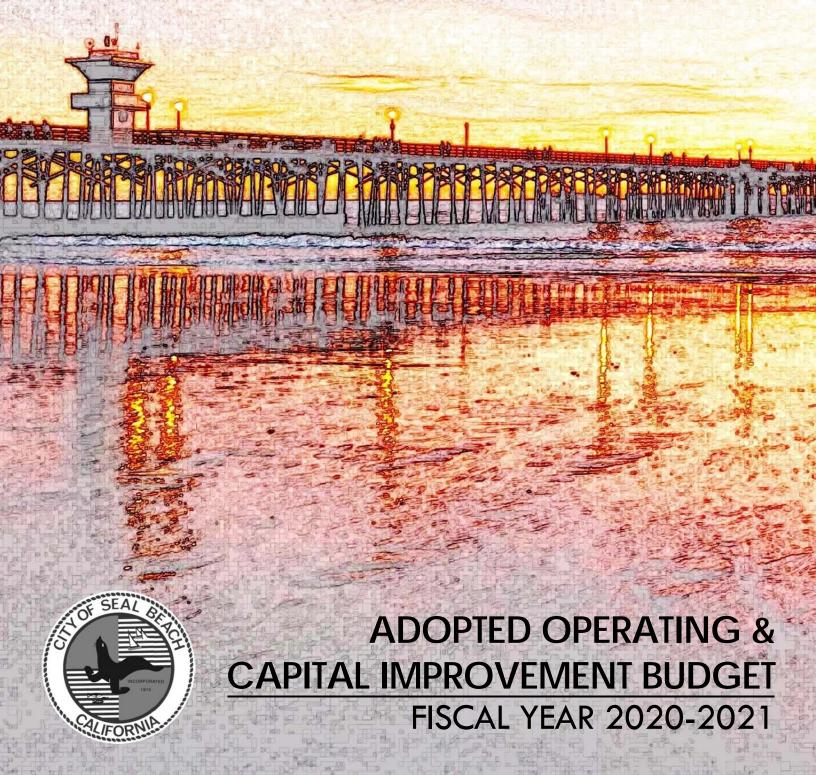
CITY OF SEAL BEACH, California



CITY OF SEAL BEACH, California

ADOPTED OPERATING AND CAPITAL IMPROVEMENT BUDGET FISCAL YEAR 2020-2021



Prepared by the Finance Department

BUDGET MESSAGE	
City Manager's Budget Message	. 1
City Council Strategic Goals	4
GENERAL INFORMATION	
City Leadership	5
Organizational Chart	6
Budget Adoption Resolution	. 7
Guide to the Budget	. 11
Financial and Budget Policies	
BUDGET SUMMARIES	
Summary of Projected Fund Balance	22
Summary Chart of Revenues and Appropriations (by fund type) - All Funds	
Summary of Total Revenues (by fund) - All Funds	
Summary of Total Appropriations (by fund) - All Funds	
Revenue Detail (by account/by fund) - All Funds	
Analysis of Major Revenues	. 39
Summary of Appropriations (by department/by category) - All Funds	. 48
Summary of Appropriations (by department/by fund) - All Funds	
Summary of Appropriations (by account) - All Funds	
Transfers In/Out	. 55
General Fund:	
Summary of Appropriations (by account) - General Fund	
Summary Chart of Revenues and Appropriations - General Fund	
General Fund - Fund Balance	
Personnel Summary	02
DEPARTMENT BUDGETS	
City Council	
City Manager	
City Clerk	
City Attorney	
Finance	91
Non-Departmental	
Police	
Fire	
Community Development	. 137
Public Works	147
Community Services	187
Marine Safety	. 201
CAPITAL IMPROVEMENT PROGRAM	
Capital Improvement Program Overview	. 211
Ongoing Capital Projects	
Capital Improvement Projects by Funding Source	
5-Year Capital Improvement Program	
Capital Project Information Shoots	222

TABLE OF CONTENTS

FY 2020-2021

SPECIAL ASSESSMENT DISTRICTS	
Community Facilities District Funds	
SUCCESSOR AGENCY TO THE SEAL BEACH REDEVELOPMENT A	GENCY
Successor Agency Funds	
California Department of Finance Approval Letter	
APPENDIX	
History of Seal Beach	
Statistical Information	
Description of Funds	
Description of Accounts	
Glossary of Terms	308
Position Allocation Plan	
Appropriations Limit	
Ten Year Financial Trend	
Assessed Value - Last Ten Years	317
Schedule of Long Term Debt	
Economic Profile	
Cost Recovery Schedule	

June 22, 2020

To the Honorable Mayor and Members of the City Council:

It is my pleasure to present to you the Operating and Capital Improvement Budget for the City of Seal Beach for the Fiscal Year 2020-21. This document implements the policy direction provided by the Mayor and City Council through your adopted Strategic Goals and serves as a financial plan for the continued improvement of the quality of life for Seal Beach residents, businesses and stakeholders.

The City of Seal Beach, along with cities across the nation, is facing unprecedented economic uncertainty as a result of the COVID-19 pandemic. In March 2020, Governor Newsom issued a stay-at-home order that inevitably changed everything including how we live our lives, our working environment, and the way we as public servants provide critical services to our community every day. What it didn't change was our resilience, our determination, and our commitment to the City, our residents, our business community, our families, and each other. Our priorities shifted in a matter of a few days to emergency preparedness and the protection of our community and our employees from the spread of COVID-19. This continues to remain a high priority today.

The COVID-19 pandemic hit in the middle of the budget development process, resulting in our need to reprioritize goals, objectives, and priorities, and therefore the need for deeper expenditure reductions. Our sales tax and transient occupancy tax receipts are seeing significant decreases of 13% and 37%, respectively. Even with these challenges, our focus has been to preserve and maintain the excellent level of service that our community has become accustomed to, and also maintain and preserve our staffing levels to provide those services. We are pleased to present to you a balanced budget for Fiscal Year 2020-21, without the use of reserves, during a worldwide public health crisis.

CITYWIDE BUDGET HIGHLIGHTS

The citywide Fiscal Year 2020-21 Operating and Capital Improvement Budget for the City of Seal Beach is \$63,252,203 (including transfers out). The budget reflects the operating and capital activities of 37 funds across 11 departments and includes 112 full-time positions and 32.9 part-time positions (in full-time equivalents). The table below shows a summary of the estimated citywide revenues and expenditures for all funds.

Description	Amended Budget Y 2019-20	Adopted Budget FY 2020-21	\$ Increase/ (Decrease)	% Increase/ (Decrease)
Revenues	\$ 61,815,600	\$ 57,136,375	\$ (4,679,225)	-8%
Operating Expenditures	58,143,200	55,189,203	(2,953,997)	-5%
Net Operating Surplus/(Deficit)	3,672,400	1,947,172		
Capital Improvement Program Net Surplus/(Deficit)	\$ 11,344,200 (7,671,800)	8,063,000 \$ (6,115,828)	(3,281,200)	-29%

Citywide revenues are estimated at \$57.1 million, an 8% decrease from the Amended Fiscal Year 2019-20 Budget. Other than the revenues impacted by COVID-19, the estimated revenue budget has been prepared based on projections received from the City's financial consultants or using the projected revenues for the last three fiscal years as a base. The base has been adjusted for known one-time events and then projected to increase or decrease based upon current economic conditions.

Citywide operating expenditures are estimated at \$55.2 million, a 5% decrease from the Amended Fiscal Year 2019-20 Budget. As previously mentioned, departments took deep cuts in operating expenditures in order to balance the budget. The personnel services portion of the Fiscal Year 2020-21 Budget has been prepared by projecting salaries and benefits by position and has been adjusted by 2% as provided for in the applicable Memoranda of Understanding for the following employee groups: Mid-Management and Confidential, Seal Beach Supervisors and Professionals Association, Orange County Employees Association; and Seal Beach Marine Safety Management Association; and 0.7% for the Executive Management employees representing CPI as of April 2020. The Police Officers Association and the Police Management Association contracts expire on June 30, 2020 and therefore a funding plan will be developed once the negotiations are complete. The maintenance and operations, and capital outlay/improvements portions of the Fiscal Year 2020-21 Budget, have been prepared by using historical data as a basis to estimate costs, which are then verified through a zero-based budgeting process. Once this baseline was created, departments determined where costs could be temporarily reduced to help balance the upcoming budget without the use of reserves. While the City plans to provide all services provided in previous years, there are no additional funds for ad-hoc requests and unanticipated costs. This is a lean budget that is intended to help the City temporarily adjust to the revenue declines caused by COVID-19, while preserving and maintaining the excellent level of service to the community.

GENERAL FUND BUDGET HIGHLIGHTS

The Fiscal Year 2020-21 General Fund Budget includes estimated revenues of \$34.7 million, operating expenditures of \$34.8 million and capital project expenditures of \$3.0 million. The revenues projected for the next year are conservatively estimated to reflect the current state of the economy. This represents a balanced budget with the exception of a COVID-19 temporary business reopening support program that was approved by the City Council on June 8, 2020, which authorized the Finance Director to incorporate the program into the Fiscal Year 2020-21 Budget using reserves. These are one-time costs and will not continue beyond Fiscal Year 2020-21. The table below shows a summary of the estimated revenues and expenditures for the General Fund.

Description	Amended Budget FY 2019-20		Adopted Budget FY 2020-21	\$ Increase/ (Decrease)	% Increase/ (Decrease)
Revenues	\$	35,676,400	\$ 34,692,700	\$ (983,700)	-3%
Operating Expenditures		37,804,300	34,820,700	(2,983,600)	-8%
Net Operating Surplus/(Deficit)		(2,127,900)	(128,000)		
Transfer Out - CIP		3,416,700	2,987,600	(429,100)	-13%
Net Surplus/(Deficit)	\$	(5,544,600)	\$ (3,115,600)		

CAPITAL IMRPOVEMENT PROGRAM

The Capital Improvement Program (CIP) is included as part of the Fiscal Year 2020-21 Operating and Capital Improvement Budget. This program identifies specific projects that are planned for construction in the city. Improvements to the water, sewer, buildings, streets, and other facilities are discussed in the project information sheets in the Capital Improvement Program section of the budget. During Fiscal Year 2020-21, the Public Works Department is expected to spend approximately \$8.1 million on capital projects. In addition, approximately \$4.9 million is being carried over from the Fiscal Year 2019-20 appropriations. The projects that are funded using the General Fund total \$1.9 million, which is funded out of reserves. Funding capital projects from reserves is a standard practice in the City of Seal Beach.

ACKNOWLEDGEMENT

The Executive Management Team of the City deserves special recognition for their diligent efforts in developing realistic revenue and expenditure projections that continue to meet the needs of the community. The City of Seal Beach is supported by a lean, accountable, effective, and well-managed team of professionals focused on the needs of the community. The City extends a special thank you to the staff in the Finance Department for their commitment in completing the budget amid these unprecedented times. Their leadership, dedication, long hours, and necessary teamwork required to bring this budget to completion is greatly appreciated.

CONCLUSION

The Fiscal Year 2020-21 Operating and Capital Improvement Budget incorporates recommendations from our professional City staff that are responsive to the City Council's core priority of providing, and preserving, quality services to the residents of Seal Beach. The budget has been prepared in concurrence with the City Council's fiscal policies and is based upon Federal, State, and City Council mandates.

In that regard, we continue to be prudent and conservative in our approach to budgeting, and will continue to monitor the fiscal impacts of COVID-19, providing financial updates to City Council more frequently than previously done, to ensure we are prudent in adjusting revenues and expenditures accordingly. We are strongly committed to our community and are making every effort to achieve operational efficiencies and cost reductions. In doing so, we believe that our residents will continue to receive an exceptional level of service that will serve to enhance their quality of life.

Respectfully submitted,

Jill R. Ingram City Manager



City of Seal Beach CITY COUNCIL STRATEGIC OBJECTIVES



FISCAL SUSTAINABILITY

- 1. Develop a 3-5 year general fund financial forecast to inform Council regarding the financial condition of the City as part of the annual budget
- 2. Study the feasibility of reducing the City's pension liability and other long-term debt obligations, including an analysis of issuing pension obligation bonds (POB)
- 3. Review revenue generated from Measure BB, history of expenditures, and spending plan going forward



ORGANIZATIONAL CULTURE

- 4. Assess the existing phone system, identify deficiencies and solicit proposals for replacement
- 5. Develop an IT Master Plan and Needs Assessment, to include the identification of software improvements
- 6. Prepare and present assessment of City's development review and permitting process and identify possible process improvements



COMMUNITY OUTREACH AND CAPITAL PROJECTS

- 7. Improve communication with the community through enhanced use of social media and other outlets
- 8. Compile results of community outreach from stakeholder committee and schedule a presentation for Council on preliminary scope, project cost and options to finance the Community Pool
- 9. Stakeholder committee to undertake community outreach; Staff to solicit and present design concept for Downtown street/sidewalk enhancements
- 10. Engage community in a discussion about whether or not to allow a restaurant at the end of the Pier

CITY COUNCIL



Schelly Sustarsic Mayor DISTRICT 4



Joe Kalmick Mayor Pro Tem DISTRICT 1



Thomas Moore Council Member DISTRICT 2



Mike Varipapa Council Member DISTRICT 3



Sandra Massa-Lavitt
Council Member
DISTRICT 5

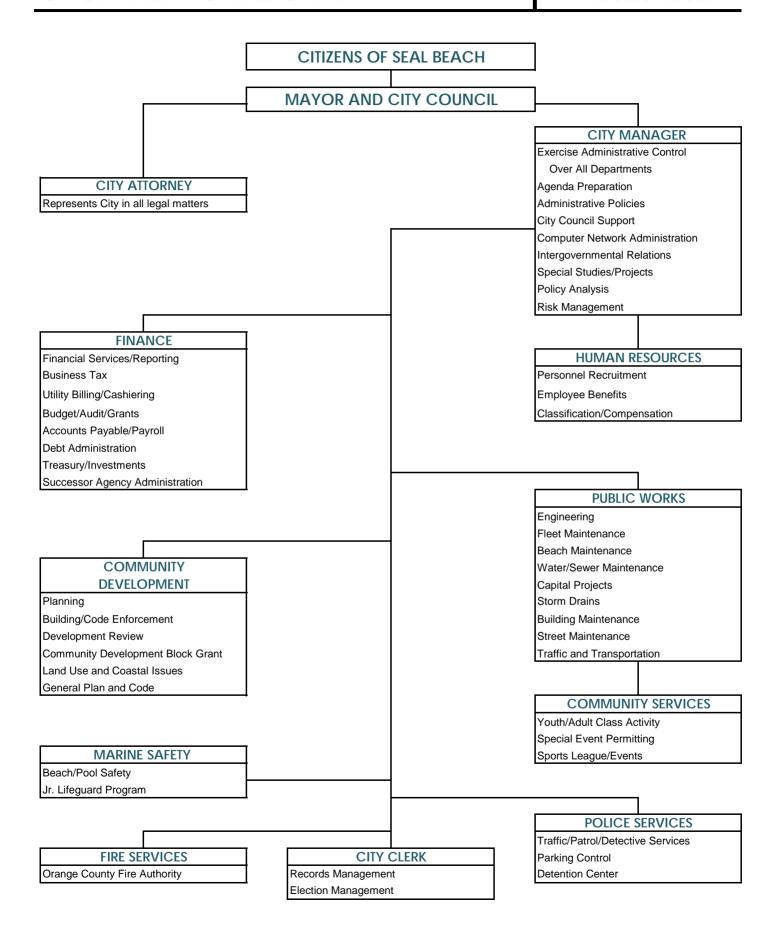
EXECUTIVE OFFICERS

Jill R. Ingram, City Manager Craig A. Steele, City Attorney

EXECUTIVE TEAM

Patrick Gallegos, Assistant City Manager Phil Gonshak, Police Chief Steve Myrter, Director of Public Works Joe Bailey, Marine Safety Chief Kelly Telford, Director of Finance/City Treasurer Les Johnson, Director of Community Dev. Gloria D. Harper, City Clerk

ORGANIZATIONAL CHART



RESOLUTION NUMBER 7048

A RESOLUTION OF THE SEAL BEACH CITY COUNCIL ADOPTING THE FISCAL YEAR 2020-21 OPERATING AND CAPITAL IMPROVEMENT BUDGET, SETTING THE APPROPRIATION LIMIT FOR FISCAL YEAR 2020-21, APPROVING THE PREVIOUSLY ADOPTED FISCAL YEAR 2019-20 COST RECOVERY SCHEDULE TO BE USED FOR FISCAL YEAR 2020-21

RECITALS

- A. On May 28, 2020 and June 04, 2020, the City Council conducted budget workshops to provide an opportunity to the public to comment on the Proposed Fiscal Year 2020-21 Operating and Capital Improvement Budget.
- B. Pursuant to Seal Beach City Charter Article X, the City Council held a duly noticed public hearing on June 22, 2020 to consider adopting the Fiscal Year 2020-21 Operating and Capital Improvement Budget. Copies of the proposed budget have been available for inspection by the public in the City Clerk's Office and on the City's website at least 10 days prior to the public hearing.
- C. On November 6, 1979, the voters of California added Article XIII B to the State Constitution placing various limitations on the appropriations of the State and local governments. Article XIII B provides that the appropriations limit for the Fiscal Year 2020-21 shall not exceed the appropriations limit for the prior year adjusted for the change in the cost of living and the change in population. The proposed appropriations of \$23,713,400 does not exceed the appropriations limit for Fiscal Year 2020-21 of \$32,237,487, which has been adjusted for the change in the cost of living and the change in population.
- D. At the duly noticed workshops and the public hearing held on June 22, 2020, the City Council provided an opportunity for the public to comment on the Proposed Fiscal Year 2020-21 Operating and Capital Improvement Budget and the appropriations limit.

NOW THEREFORE, THE SEAL BEACH CITY COUNCIL DOES HEREBY RESOLVE:

SECTION 1. That certain document entitled "City of Seal Beach Fiscal Year 2020-2021 Operating and Capital Improvement Budget", a copy of which is on

file in the office of the City Clerk and available on the City's website at https://www.sealbeachca.gov/Departments/Finance/Budget, which may hereafter be amended by the Council, is hereby approved as the operating and capital improvement budget for the City of Seal Beach for the Fiscal Year 2020-21, beginning July 1, 2020 and ending June 30, 2021.

SECTION 2. Appropriations in the amount not to exceed \$63,252,203 are authorized for the purpose of carrying on the business of the City. The City Manager is hereby authorized to make appropriation transfers within and between any item, account, program, department or fund, in accordance with Fiscal Policy, as long as such transfers do not increase the adopted annual budget appropriations.

SECTION 3. The Operating Budget for Fiscal Year 2020-21 shall be considered amended upon the close of Fiscal Year 2019-20 to include and re-appropriate all encumbrances carried forward.

SECTION 4. The Capital Improvement Program Budget for Fiscal Year 2020-21 shall be considered amended upon the close of Fiscal Year 2019-20 to include the re-appropriated funds for all previously approved capital projects that have not been completed.

SECTION 5. The City Council hereby authorizes the City Manager to issue salary adjustments of 2% as provided in applicable Memoranda of Understanding, effective on July 1, 2020, for those employees in the following employee groups: Mid-Management and Confidential; Seal Beach Supervisors and Professionals Association; Orange County Employees Association; and Seal Beach Marine Safety Management Association; and a 0.7% salary adjustment for Executive Management employees representing CPI as of April 2020

SECTION 6. The City Council hereby approves the Financial and Budget policies in the Proposed Fiscal Year 2020-21 Operating and Capital Improvement Budget.

SECTION 7. Pursuant to Seal Beach Municipal Code Section 3.20.005, the City Council hereby authorizes the City Manager to delegate spending authority to Department Heads. Other than the Director of Public Works and the Director of Finance/City Treasurer this authority shall not exceed \$15,000 per purchase or contract. For the Director of Public Works the limit is established per the City's Charter Section 1010. For the Director of Finance/City Treasurer, other than for Finance Department expenditures which is set at \$15,000, there is additional authority to authorize purchases for City Departments up to the City Manager's established contract signing authority.

SECTION 8. The City Council hereby establishes an appropriations limit of \$32,237,487 for fiscal year 2020-21, in full compliance with Article XIIIB of the State Constitution.

SECTION 9. The City Council hereby authorizes and re-adopts the Cost Recovery Schedule approved on June 24, 2019 as a part of Resolution 6929 to be used without amendment for Fiscal Year 2020-21.

PASSED, APPROVED, AND ADOPTED by the Seal Beach City Council at a regular meeting held on 22nd day of June 2020 by the following vote:

AYES: Council Members: Kalmick, Massa-Lavitt, Moore, Sustarsic, Varipapa

NOES: Council Members: None

ABSENT: Council Members: None

ABSTAIN: Council Members: None

Schelly Sustarsic, Mayor

Gloria D. Harper, City Clerk

ATTEST:

STATE OF CALIFORNIA	}	
COUNTY OF ORANGE	}	SS
CITY OF SEAL BEACH	}	

I, Gloria D. Harper, City Clerk of the City of Seal Beach, do hereby certify that the foregoing resolution is the original copy of Resolution 7048 on file in the office of the City Clerk, passed, approved, and adopted by the Seal Beach City Council at a regular meeting held on 22nd day of June 2020.

Gloria D. Harper, City Clerk

GUIDE TO THE BUDGET

The annual budget sets forth the resources and appropriations for the fiscal year and provides the legal authority for expenditures and a means for control of city operations throughout the fiscal year. The City Charter requires that a budget for the fiscal year be adopted by June 30th of each year.

The budget is a financial plan that serves as a communication tool that encompasses the City's goals, direction and financial resources which shows how taxpayer dollars are being spent. The budget document:

- Determines the City programs and services being provided to the community
- Details expenditure requirements by City department and program
- Details the estimated revenues available to meet expenditure requirements

The annual budget demonstrates the City's accountability to its residents, businesses and the community-at-large.

BUDGET PROCESS

Operating Budget

The budget process provides departments the opportunity to justify departmental needs, to propose changes in services, and to recommend revisions in organizational structure and work methods. It also enables the City Manager to review these aspects and make appropriate recommendations to the City Council.

The City uses zero-based budgeting for all accounts, programs and departments. Zero-based budgeting is a method of budgeting in which all proposed expenditures must be justified each year. Departments prepare their budget requests in January and February. Each department then meets with the Finance Department and the City Manager to discuss their requests for the coming fiscal year. Subsequent to the meetings with the departments, the Finance Department works in conjunction with the other departments to implement budget balancing measures to establish the level of services to be rendered with the available resources.

Capital Improvement Program (CIP) Budget

The CIP budget is a 5-year planning tool that details planned capital projects for the current budget year and the next five years. Capital projects are broken down by category including: beach and pier, building and facilities, parks, sewer, storm drain, streets and transportation and water. Appropriations are only approved by City Council for the current fiscal year. The remaining fiscal years will be approved by City Council during later budgetary cycles. The CIP budget also includes a summary of unfunded projects which are crucial to identifying and planning for the future needs of the City.

The goal of the CIP is to effectively manage the City's physical assets by delivering capital projects that meet schedule, stay within budget, and minimize the impact to the public.

Preparation of Preliminary Budget and Budget Adoption

Once the budget numbers are finalized, the Finance Department prepares the Proposed Operating and Capital Budget document. The City holds a minimum of one study session in May to present the Proposed Operating and Capital Budget to the City Council and provides the opportunity for the community to comment. The Finance Department incorporates any changes requested by City Council in a revised Proposed Operating and Capital Budget which is presented to City Council for adoption in June.

A summarized timeline of the City's budget process is below.



BASIS OF BUDGETING

The modified accrual basis of accounting is used by all General, Special Revenue, Debt Service and Capital Project Funds. This means that revenues are recognized when they become both measurable and available. Measurable means the amount of the transaction can be determined and available means collectible within the current period or soon enough thereafter to be used to pay liabilities of the current period. Expenditures are recorded when liabilities are incurred, except that principal and interest payments on long-term debt are recognized as expenditures when due. The accrual basis of accounting is utilized by all Enterprise and Internal Service Funds. This means that revenues are recorded when earned and that expenses are recorded at the time liabilities are incurred.

The City's basis for budgeting is consistent with accounting principles generally accepted in the United States of America and with the City's financial statements as presented in the Comprehensive Annual Financial Report (CAFR) with the following exceptions:

- Capital expenditures within the Enterprise Funds and Internal Service Funds are recorded as assets on an accounting basis but are shown as expenditures on a budgetary basis.
- Depreciation of capital assets and amortization of various deferred charges are recorded on an accounting basis only. These charges are not reflected in the budget document.
- Principal payments on long-term debt within the Enterprise Funds and Internal Service Funds are applied to the
 outstanding liability on an accounting basis but are shown as expenditures on a budgetary basis.
- Continued/carryover appropriations approved by City Council at the beginning of the fiscal year are added to the City's Budget but are not included in the budget document or original budget submission to City Council.

NAVIGATING THE BUDGET DOCUMENT

The budget is organized into the following sections:

Budget Message

This section includes the City Manager's Budget Message which is addressed to the City Council. It provides a general overview of the annual operating and capital improvement program budget. It also includes the City Council's Strategic Goals which directs the budget development process.

General Information

This section includes the city leadership, organizational chart, the guide to the budget, and financial and budget policies.

Budget Summaries

This section provides a budget overview of financial analyses such as the beginning and ending fund balances, charts and graphs of revenues and appropriations, revenue details/narratives with historical trends, a summary of appropriations and transfers by different criteria, and a summary of personnel changes by department. This section also includes summarized budgetary information for the General Fund.

Department Budgets

This section divides the document by department. It starts with the City Council. The reader will find a narrative of the department including objectives, and performance measures. This section also provides the financial data of each department including multi-year comparisons of expenditures sorted in several ways –by program, by funding source and by expenditure category.

GUIDE TO THE BUDGET

Capital Improvement Program

This section provides financial status of the ongoing capital improvement projects which will not be completed prior to the end of the fiscal year, therefore their unspent appropriations will roll over into FY 2020-21. It also includes a summary of the capital improvement projects planned for the year by category and by funding source, and project detail forms that include their descriptions, funding sources, and the estimated cost of each project. This section also includes a five-year capital improvement project schedule and a summary of unfunded projects.

Special Assessment Districts

This section provides financial information for the Street Lighting Assessment District and the various Community Facility Districts. It also provides a description of geographic area in which the real estate is enhanced due to these restricted funds.

Successor Agency

This section provides a description and calculation of financial information for the dissolved Seal Beach Redevelopment Agency submitted annually to the California Department of Finance for approval in the form of the Recognized Obligation Payment Schedule (ROPS).

Appendix

This section includes a brief history of the City; miscellaneous statistics (such as date of incorporation, form of government, population, etc.); glossary of budget terms; descriptions of funds and accounts (the funds are listed by fund type: Governmental Funds (includes the General Fund, Special Revenue Funds, Capital Project Funds, and Debt Service Funds); Proprietary Fund; and Internal Service Fund); allocation of all positions within the City; ten year trend; and various statistical data about the City's debt obligations.

Cost Recovery Schedule

The cost recovery schedule is adopted on an annual basis and sets forth the established fees and charges for goods, services, and facilities provided by the City.

The City's budget development is shaped by several financial and budget policies. These policies ensure the organization's consistency, transparency and responsibility from year to year. This section identifies some of the financial policies developed by the Director of Finance/Treasurer and City Manager which are used to guide the development of the annual budget. The policies described below are, in most cases, summaries of the City Charter or Council Policy language. This list is not exhaustive and as policies are modified or adopted, they will be incorporated into future budget publications.

BALANCED BUDGET AND USE OF ONE-TIME REVENUE

The City has adopted a Balanced Budget Fiscal Policy to ensure that the City's budgets are consistent with Government Finance Officers Association (GFOA) recommendations. GFOA recommends that governments adopt a policy that defines a balanced budget, commits to ensuring a balanced budget is maintained to provide the best possible services to taxpayers, and provides disclosure when the City deviates from a balanced budget.

The City's policy is to adopt an annual budget that is structurally balanced at an individual fund level. A budget is structurally balanced when ongoing revenues equal ongoing expenditures, and limited duration or one-time revenues are only used for limited duration or one-time costs. This means current operating expenditures are financed with current revenues. When developing a balanced budget, the following elements must be considered:

- The City's reserve policies for individual funds (e.g., General Fund, Water and Sewer) must be taken into consideration to achieve or maintain an individual fund's reserve target;
- If a structural imbalance occurs or one-time revenues are used, the budget will include a plan to bring revenues and expenditures into structural balance; and
- Appropriated revenues may include transfers from fund balances where such fund balance is expected to exist by
 the end of the fiscal year preceding the year of the adopted budget, and contingent upon meeting the minimum
 reserve requirements.

RESERVE FUND POLICY

Background

Appropriate reserves are a key attribute of a financially stable organization and are an important component of the City of Seal Beach's (the "City) overall financial health. Strong reserves position an organization to weather significant economic downturns more effectively, manage the consequences of outside agency actions that may result in revenue reductions, and address unexpected emergencies. Establishing a formalized Reserve Policy will serve as the policy framework to enable the City to meet its financial commitments and address unexpected future events in a fiscally prudent manner.

The City considered a number of factors when establishing the Reserve Policy (the "Policy"), including the Government Finance Officers Association (GFOA) Best Management Practices, previously established Financial and Budget Policies, as well as the City's current and historical risk profile and financial condition.

Purpose

The purpose of the Reserve Policy is to build upon the City's established Financial and Budget Policies and to document the City's approach to establishing and maintaining strong General Fund reserves. The guidelines set forth will better enable the City to mitigate various risks, which could result in a shortfall of available money to meet basic services and needs of the City. Examples of risks include natural disasters, such as earthquakes, storms, floods, or unexpected shortfalls in revenue sources, such as property taxes and sales tax.

This policy is designed to:

- 1. Identify funds for which reserves should be established and maintained.
- 2. Establish target reserve levels and methodology for determining levels.
- 3. Establish criteria for the use of reserves and mechanisms to replenish reserves.

Reserve Fund Policy

Reserve balances will be reviewed on an annual basis at, or near, the end of the fiscal year to ensure compliance with this Policy. In the event that the reserves exceed the established targets, excess monies can be transferred annually to the Capital Reserve. On an as-needed basis, money from the Capital Reserve can be used to supplement the Disaster/Hazard Mitigation Reserve to cover any shortfalls created by a public emergency or natural disaster.

Unassigned General Fund Balance:

The City's policy is to maintain an unassigned General Fund balance of a minimum of 20% and a maximum of 25% of operating expenditures to maintain the City's credit worthiness and cash flow requirements. Unassigned fund balance refers to the portion of the fund balance that is not obligated to assigned funds, thus making it available for use as previously identified.

The General Fund's unassigned fund balance is maintained to provide for:

- Contingencies for unforeseen operating or capital needs.
- Economic uncertainties, local disasters, and other financial hardships or downturns in the local or national economy.
- Cash flow requirements.

The purpose of this reserve is to provide budgetary stabilization and not serve as an alternate funding source for new programs and ongoing operating expenditures. Recommendations to appropriate from the Unassigned General Fund Balance will be brought forward by the City Manager and will require approval by a majority of the City Council. In the event this reserve is reduced below the amount established by this Policy, the City Council shall prepare a plan as promptly as conditions warrant to replenish the balance to the policy level.

Assigned General Fund Balance:

Assigned General Fund balance is the obligation of funds due to policy implementation. The City will maintain the following reserve categories of assigned general fund balance.

Disaster/Hazard Mitigation Reserve

A Disaster/Hazard Mitigation Reserve will be maintained for the purpose of sustaining General Fund operations in the case of a public emergency such as a natural disaster or other unforeseen catastrophic event. The Disaster/Hazard Mitigation Reserve will not be accessed to meet operating shortfalls or to fund new programs or personnel. This reserve may be expended only if an event is declared to be a public emergency by the City Manager and confirmed by a majority vote of the City Council, when such expenditures are necessary to ensure the safety of the City's residents and their property. The target level for this reserve is 10% of the General Fund operating expenditures.

Fiscal Policy Reserve

The GFOA recommends, at a minimum, that general-purpose governments, regardless of size, maintain unrestricted budgetary fund balance in their general fund of no less than two months of regular general fund operating revenues or regular general fund operating expenditures. The City will establish a Fiscal Policy Reserve to mitigate financial and service delivery risk due to unexpected revenue shortfalls or unanticipated critical expenditures. The purpose of this reserve is to provide budgetary stabilization and not serve as an alternative funding source for new programs and ongoing operating expenditures. It is for one-time needs and expenditures identified in the budget and not ongoing structural challenges. The City will aim to maintain a minimum balance in the Fiscal Policy Reserve equal to approximately three months' worth of the City's General Fund operating expenditures. This minimum level will be recalculated each year according to the newly adopted budget and will be increased by the Consumer Price Index (CPI) generally used by the City to adjust contracts.

Recommendations to appropriate from the Fiscal Policy Reserve will be brought forward by the City Manager and will require approval by a majority of the City Council. In the event this reserve is reduced below the amount established by this Policy, the City Council shall prepare a plan as promptly as conditions warrant to replenish the balance to the policy level.

Vehicle and Equipment Replacement Reserve

The City will maintain a Vehicle and Equipment Replacement Reserve, set up as an internal service fund, to provide for the timely replacement of vehicles and capital equipment with an individual replacement cost of \$15,000 or more. The annual contribution to this reserve will generally be based on the annual use allowance, which is determined based on the estimated life of the vehicle, or equipment and its original purchase cost. The City will endeavor to maintain a minimum amount of \$500,000 in this reserve. A minimum of \$310,000 of this reserve will be assigned for vehicle replacement and the remainder will be allocated to equipment replacement.

Technology Equipment Replacement Reserve

As a subset of the Vehicle and Equipment Replacement Reserve, the City will maintain a Technology Equipment Replacement Reserve for the replacement of technological equipment, endeavoring to maintain a minimum amount of \$150,000 in this reserve.

Capital Reserve

The City will strive to maintain a minimum target balance of \$5 million in the Capital Reserve. The Capital Reserve will consist of the following two sub-accounts:

Capital Improvement Reserve

As part of the annual budget process, the City adopts a 5-year Capital Improvement Plan (CIP) budget. The City will establish a Capital Projects Reserve and will strive to maintain a minimum target balance in that reserve equal to 25% of the 5-year CIP budget.

The City Manager will recommend projects to be funded during the annual budget process. As projects are approved, funds will be appropriated from available revenues, this reserve, or from the Unassigned General Fund balance.

<u>Tidelands Improvement Reserve</u>

The City will also establish a reserve for the Tidelands Fund. The Tidelands Fund is required by the State of California to account for all revenues and expenditures related to the beach and pier operations in the City (lifeguard, pier and beach operations). The City will establish a minimum target balance for this reserve equal to 25% of the 5-year CIP budget for the Tidelands Fund.

Fund balances and projected improvement projects will be reviewed by staff and the City Council during the presentation and approval of the annual budget.

Conclusion

Maintaining, regularly updating, and adhering to an appropriately constructed reserve policy is a good business practice recognized by the Government Finance Officers Association, and is among the factors considered by credit rating agencies and the investment community when assessing the credit-worthiness of an organization. The City recognizes that the Reserve Policy is a cornerstone of an organization's fiscal health. As such, an annual review of the Reserve Policy will be performed and any changes to the Reserve Policy will be brought forward for City Council consideration and approval.

REVENUE MANAGEMENT

The City will strive to maintain a diversified and stable revenue base to protect it from short-term fluctuations in any one revenue source, with a focus on optimizing existing revenue sources and developing potential new revenue sources. Revenue estimates will be based on realistic assumptions and should be estimated conservatively using information provided by the State and other governmental agencies, consultants specializing in their field, historical trends and other relevant information available.

To the extent possible, revenues are associated with operating programs. Fees and charges for services will be evaluated and adjusted regularly through a documented evaluation and review process. The City's objective in setting fees and charges for services is to achieve and appropriate level of cost recovery for services based on the annual cost and fee study, that are not provided to, or do not benefit, the community at large.

User Fee Cost Recovery Goals

Fees will be reviewed and updated on an ongoing basis to ensure that they keep pace with changes in the cost-of-living as well as changes in methods or levels of service delivery. User fees are fees for services that are exclusively provided by the City and cannot exceed the cost of the service provided.

The City has established a policy for evaluating and setting user fees and cost recovery levels. The full text of the City's User Fee and Cost Recovery Policy is available at the Finance Department's website.

EXPENDITURE MANAGEMENT

Budgetary Control

The level of control exists at the program level. Annual budgets are set at the individual account level by program and fund. Department Heads are responsible for budget monitoring and ensuring the overall program budget is not exceeded.

Continued/Carryover Appropriations

All unexpended or unencumbered appropriations are cancelled at the end of the fiscal year, except for appropriations for capital projects that are required for the completion of the approved project. Other encumbered funds from the previous fiscal year are carried over to the current fiscal year through a list of continued appropriations. The City has established a review process that allows a department to submit justification the carryover of encumbered funds. Once submitted, the Finance Department reviews the requested carryover to ensure only one-time contracts or purchase orders are rolled over. Only Finance Department approved items are carried over. These continuing appropriations are not included in the budget document.

Budget Transfers

A budget transfer is a reallocation of funds from one expenditure account to another. Budget transfers do not change the overall budget within a fund. Departments can initiate budget transfers by submitting a request to the Finance Department. After review and concurrence by the Finance Department, the budget transfer request will be sent to the Finance Director for approval. The City Manager is authorized to transfer appropriations within and between programs and departments, as long as such transfers do not increase the adopted annual budget appropriations.

Transfer of appropriations between funds and increased appropriations are considered budget amendments and must be authorized by the City Council. City Council approval is required for all transfers from unappropriated fund balances.

Budget Amendments

After the budget is adopted, it is sometimes necessary to amend the budget or provide for the appropriation or transfer of additional funds. Supplemental appropriations are necessary to provide additional spending authority to meet unexpected events that impact operations or capital projects. If the need for a supplemental appropriation arises, the department will prepare a staff report requesting a supplemental appropriation for City Council consideration. If approved, a budget amendment will be prepared by the Finance Department and entered into the Amended Budget.

Mid-Year Budget Review

On an annual basis, the Finance Department will provide the City Council with a budget to actual status of revenues and expenditures as of December of each year. This presentation will be provided as soon as practical when the December actual information is available.

CAPITAL IMPROVEMENT MANAGEMENT

The purpose of the Capital Improvement Plan (CIP) is to systematically plan, schedule, and finance capital projects to ensure cost-effectiveness as well as conformance with established policies. The CIP is a five-year plan organized into the same functional groups used for the operating programs. The CIP will reflect a balance between capital replacement projects that repair, replace, or enhance existing facilities, equipment or infrastructure, and capital facility projects that significantly expand or add to the City's existing fixed assets.

Construction projects and equipment purchases (excluding vehicles) whose cost exceeds \$10,000 or extend the life of the project or equipment five years or more will be included in the CIP. Minor capital outlays of less than \$10,000 will be included with the operating program budgets. Projects and equipment purchases with total costs exceeding \$5,000 will be included as part of the City's capital assets for accounting reporting purposes.

INVESTMENT POLICY

In accordance with the City Charter and under authority granted by the City Council, the Finance Director is designated the responsibilities of the Treasurer and is responsible for investing the unexpended cash in the City Treasury. The City's investment program is managed in conformance with federal, state, and other legal requirements, including California Government Code Sections 16429.1-16429.4, 53600-53609, and 53630-53686.

The City's Investment Policy is updated and approved by City Council on an annual basis to ensure the effective and judicious fiscal and investment management of the City's funds. The City's portfolio is designed and managed in a manner that provides a market rate of return consistent with the public trust and the prioritized objectives of safety, liquidity, and yield. The full text of the City's Investment Policy is available at the Finance Department's website.

DEBT POLICY

The California Constitution requires that long-term debt pledged by the full faith and credit of the City can only be approved by voter referendum. Per State of California statute, the City's debt limit is set at 15% of total adjusted assessed valuation of all real and personal property within the City. This limit applies to debt supported by taxes. The full text of the City's Debt Management Policy is available at the Finance Department's website.

The City carries bonded debt secured by specific revenue sources and Lease Revenue Bonds secured by interests in City assets as well as capital leases and loans. The Finance Department actively monitors the City's debt portfolio to ensure that adequate revenues exist to service debt and to identify opportunities to reduce debt service costs.

HUMAN RESOURCE MANAGEMENT

The budget will fully appropriate the resources needed for authorized full-time positions and part-time positions. All full-time positions must be approved by City Council. Part-time employees will generally augment regular City staffing as extra-help employees, seasonal employees, contract employees, interns, and work-study assistants. The City Manager and Department Heads will encourage the use of part-time rather than full-time employees to meet peak workload requirements, fill interim vacancies, and accomplish tasks where less than full-time, year-round staffing is required. The use of part-time employees by a department must be approved by the City Manager based on the review and recommendation of Human Resources.

Independent contractors are not considered City employees. Independent contractors are used for a) Short-term, peak workload assignments to be accomplished through the use of personnel contracted through an outside temporary employment agency (OEA); and b) construction of public works projects and delivery of operating, maintenance or specialized professional services not routinely performed by City Employees. Contract awards will be guided by the City's purchasing policies and procedures.

OVERHEAD COST ALLOCATION PLAN

An overhead cost allocation plan summarizes, in writing, the methods and procedures the City uses to allocate costs to grants and programs. When determining an appropriate base for allocating costs, the City includes the relative benefits received, the materiality of the cost, and the amount of time and cost to perform the allocation. The full schedule of the City's Overhead Cost Allocation Plan is available at the Finance Department's website. A summary of the Position Allocation Plan is included in the Appendix.

APPROPRIATION (GANN) LIMIT

Proposition 4 or the "Gann Initiative" was passed in November 1979 and Article 13-B was added to the California Constitution. For state and local governments, the initiative mandates that the total annual spending limit for a fiscal year cannot exceed the spending limit for the prior fiscal year. This limitation is adjusted for the change in cost of living and population, except as outlined in the government code. The initiative requires that the City Council establish its spending limit each year by resolution.

The Appropriations Limit is calculated by determining appropriations financed by proceeds of taxes in the 1978/79 base year and adjusting the limit each subsequent year for changes in the cost of living and population. This Appropriation Limit is the maximum limit of proceeds from taxes the City may collect or spend each year. Appropriations financed by proceeds of taxes are limited to actual revenues collected if they are lower than the limit. The Appropriations Limit may be amended at any time during the fiscal year to reflect new data.

The City's Appropriation Limit Calculation is included in the Appendix.

ANNUAL REPORTING

In accordance with the City Charter, the City will contract for an annual audit by a qualified independent certified public accountant. The City will use generally accepted accounting principles in preparing its annual financial statements, and will strive to meet the requirements of the GFOA's Award for Excellence in Financial Reporting program. The City will issue the audited financial statements within one hundred twenty (120) days after the end of the fiscal year, unless such time shall be extended by City Council.



THIS PAGE INTENTIONALLY LEFT BLANK



THIS PAGE INTENTIONALLY LEFT BLANK

SUMMARY OF PROJECTED FUND BALANCES

	Projected Fund		Adontod
FUND	Balances July 1, 2020	Adopted Revenues	Adopted Transfers In
GENERAL FUND General Fund - 001	\$ 19,674,000	\$ 34,612,700	\$ 80,000
	\$ 19,674,000	\$ 34,612,700	\$ 60,000
SPECIAL REVENUE FUNDS			
Street Lighting Assessment District - 002	-	141,700	70,100
Special Projects - 004	4,699,000	437,700	-
Waste Management Act - 005	311,000	127,200	-
Supplemental Law Enforcement - 009	155,000	155,700	-
Detention Center - 010	23,000	14,000	-
State Asset Forfeiture - 011	3,000	100	-
Air Quality Improvement - 012	1,000	30,000	-
Federal Asset Forfeiture - 013	124,000	258,500	-
Park Improvement - 016	16,000		
Tidelands - 034		1,471,800	910,300
SB1 RMRA - 039	310,000	432,421	-
Gas Tax - 040	1,082,000	605,751	-
Measure M2 - 042	904,000	410,000	-
Parking In-Lieu - 048	213,000	12,000	-
Traffic Impact - 049	170,000	2,000	-
Seal Beach Cable - 050	417,000	104,000	-
Community Development Block Grant - 072	10,000	180,000	-
Police Grants - 075	(59,000)	321,700	-
Citywide Grants - 080	497,000	1,305,000	-
CARES Act - 081	-	562,803	-
DEBT SERVICE			
Pension Obligation Debt Service - 027	-	-	-
Fire Station Debt Service - 028	640,000	400	475,200
CAPITAL PROJECT			
Capital Improvement Projects - 045	_	-	2,987,600
			2,007,000
PROPRIETARY FUND*		0.000.400	0.044.000
Water Operations - 017	-	3,293,400	2,044,200
Water Capital Improvement - 019	21,913,000	1,376,000	-
Sewer Operations - 043	-	739,000	902,200
Sewer Capital Improvement - 044	24,817,000	1,951,000	-
INTERNAL SERVICE FUND*			
Vehicle Replacement - 021	1,072,000	50,000	-
SPECIAL ASSESSMENT DISTRICTS			
CFD Landscape Maintenance District 2002-01 - 201	553,000	168,700	-
CFD Heron Pointe - Refund 2015 - 206	299,000	270,900	_
CFD Pacific Gateway - Refund 2016 - 207	774,000	498,600	-
CFD Heron Pointe - 2015 Admin Exp - 208	62,000	-	15,000
CFD Pacific Gateway - 2016 Land/Admin - 209	95,000	58,000	25,000
•			
SUCCESSOR AGENCY* Potiroment Fund			
Retirement Fund - Riverfront - 300	-	-	-
Retirement Fund - Debt Service - 302	66,000	25 700	-
Retirement Obligation - 304	816,000	35,700	
TOTAL ALL FUNDS	\$ 79,657,000	\$ 49,626,775	\$ 7,509,600

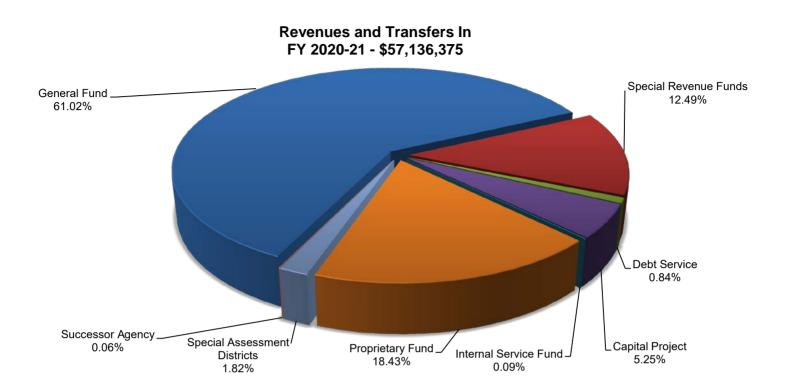
^{*} These funds are account for on the accrual basis of accounting. Therefore, fund balance includes the value of long-term assets and liabilities.

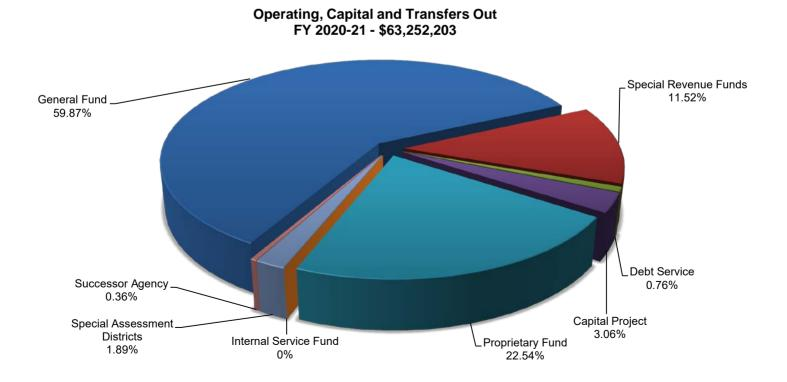
Total Adopted Revenues	Adopted Operating Expenditures	Adopted Capital Expenditures	Adopted Transfers Out	Total Adopted Expenditures	Projected Fund Balances June 30, 2021
\$ 34,692,700	\$ 33,365,100	\$ -	\$ 4,443,200	\$ 37,808,300	\$ 16,558,400
211,800	211,800	-	-	211,800	_
437,700	448,700	-	-	448,700	4,688,000
127,200	307,100	-	-	307,100	131,100
155,700	129,100	-	-	129,100	181,600
14,000	20,000	-	-	20,000	17,000
100	2,900	-	-	2,900	200
30,000	31,000	-	-	31,000	-
258,500	212,000	-	-	212,000	170,500
-	-	-	-	-	16,000
2,382,100	2,382,100	-	-	2,382,100	.
432,421	-	400,000	-	400,000	342,421
605,751	1,800	670,000	30,000	701,800	985,951
410,000	-	500,000	-	500,000	814,000
12,000	-	-	-	-	225,000
2,000 104,000	75,000		-	75,000	172,000 446,000
180,000	180,000	-	-	180,000	10,000
321,700	321,700	_	_	321,700	(59,000)
1,305,000	321,700	1,305,000	-	1,305,000	497,000
562,803	562,803	-	-	562,803	-
_	_	_	_	<u>-</u>	_
475,600	475,600			475,600	640,000
	0,000			,	3.3,333
2,987,600	-	1,928,000	-	1,928,000	1,059,600
				-	
5,337,600	5,337,600	-	-	5,337,600	-
1,376,000	105,700	2,710,000	2,044,200	4,859,900	18,429,100
1,641,200	1,641,200	-	-	1,641,200	- 04 770 000
1,951,000	542,600	550,000	902,200	1,994,800	24,773,200
50,000	_	_	_	_	1,122,000
23,333					.,,
168,700	121,400	-	13,000	134,400	587,300
270,900	279,500	-	15,000	294,500	275,400
498,600	579,200	-	25,000	604,200	668,400
15,000	8,100	-	11,000	19,100	57,900
83,000	109,400	-	26,000	135,400	42,600
_	192,500	-	-	192,500	(126,500)
35,700	35,700			35,700	816,000
\$ 57,136,375	\$ 47,679,603	\$ 8,063,000	\$ 7,509,600	\$ 63,252,203	\$ 73,541,172



THIS PAGE INTENTIONALLY LEFT BLANK

BY FUND TYPE - ALL FUNDS





SUMMARY OF TOTAL REVENUES

Description		Actual Y 2018-19	F	Amended Budget Y 2019-20	F	Estimated Actual Y 2019-20	F	Adopted Budget Y 2020-21
General Fund - 001	\$:	32,149,103	\$	35,676,400	\$	35,237,100	\$:	34,692,700
SPECIAL REVENUE FUNDS								
Street Lighting Assessment District - 002	\$	195,413	\$	206,400	\$	205,800	\$	211,800
Special Projects - 004		2,221,123		279,700		1,831,000		437,700
Waste Management Act - 005		169,143		127,200		122,000		127,200
Supplemental Law Enforcement - 009		150,787		140,700		155,700		155,700
Detention Center - 010		8,680		10,500		19,000		14,000
State Asset Forfeiture - 011		58		100		100		100
Air Quality Improvement - 012		33,765		30,000		30,000		30,000
Federal Asset Forfeiture - 013		35,054		259,000		402,000		258,500
Park Improvement - 016		317		-		100		-
Tidelands - 034		8,229,740		2,988,700		2,956,900		2,382,100
SB1 RMRA - 039		533,843		414,800		419,111		432,421
Gas Tax - 040		507,297		694,300		598,462		605,751
Measure M2 - 042		460,340		394,000		390,000		410,000
Parking In-Lieu - 048		10,829		12,000		12,000		12,000
Traffic Impact - 049		3,141		2,000		2,000		2,000
Seal Beach Cable - 050		127,800		104,000		104,000		104,000
Community Development Block Grant - 072		180,000		180,000		180,000		180,000
Police Grants - 075		32,933		233,000		183,000		321,700
Citywide Grants - 080		114,370		925,000		438,800		1,305,000
CARES Act - 081	_	-	_	-	_	-	_	562,803
Total Special Revenue Funds	\$	13,014,633	\$	7,001,400	\$	8,049,973	\$	7,552,775
DEBT SERVICE								
Pension Obligation Debt Service - 027	\$	1,211,007	\$	3,000	\$	3,000	\$	_
Fire Station Debt Service - 028	•	518,416	·	491,200	•	491,600	·	475,600
Total Debt Service	\$	1,729,423	\$	494,200	\$	494,600	\$	475,600
CAPITAL PROJECT	•	7 407 040	•	C 004 700	•	4 004 000	•	2 007 000
Capital Improvement Projects - 045	\$	7,107,919	\$	6,994,700	\$	4,824,600	\$	2,987,600
PROPRIETARY FUND								
Water Operations - 017	\$	3,465,415	\$	3,701,000	\$	6,289,107	\$	5,337,600
Water Capital Improvement - 019	•	1,554,453	ŕ	1,376,000	*	1,275,800	*	1,376,000
Sewer Operations - 043		1,064,373		1,504,500		4,163,375		1,641,200
Sewer Capital Improvement - 044		2,288,948		1,951,000		1,946,000		1,951,000
Total Proprietary Fund	\$	8,373,189	\$	8,532,500	\$	13,674,282	\$	10,305,800
INTERNAL SERVICE FUND	_	40.004	_	040.000	*	000.000	_	E0 000
Vehicle Replacement - 021	\$	13,661	\$	310,000	\$	360,000	\$	50,000
Total Internal Service Fund	\$	13,661	\$	310,000	\$	360,000	\$	50,000

FY 2020-2021

SUMMARY OF TOTAL REVENUES

Description	F	Amended Estimated Actual Budget Actual TY 2018-19 FY 2019-20 FY 2019-2			Adopted Budget FY 2020-21			
Special Assessment Districts	-							
CFD Landscape Maintenance District 2002-01 - 201	\$	185,994	\$	168,700	\$	170,700	\$	168,700
CFD Heron Point - Refund 2015 - 206		270,262		270,900		270,900		270,900
CFD Pacific Gateway - Refund 2016 - 207		532,299		498,600		498,100		498,600
CFD Heron Pointe - 2015 Admin Exp - 208		15,000		15,000		15,000		15,000
CFD Pacific Gateway - 2016 Land/Admin - 209		89,836		83,000		83,000		83,000
Total Assessment Districts	\$	1,093,391	\$	1,036,200	\$	1,037,700	\$	1,036,200
Successor Agency								
Retirement Fund Debt Service - 302	\$	674,077	\$	670,200	\$	743,800	\$	-
Retirement Obligation Fund - 304		1,198,647		1,100,000		1,282,000		35,700
Total Successor Agency	\$	1,872,724	\$	1,770,200	\$	2,025,800	\$	35,700
Total Revenues All Funds	\$	65,354,043	\$	61,815,600	\$	65,704,055	\$	57,136,375

Description	Actual FY 2018-19			Amended Budget FY 2019-20		Estimated Actual FY 2019-20	Adopted Budget FY 2020-21		
Description GENERAL FUND - 001		37,804,339		37,804,300		33,998,900		37,808,300	
		01,004,000	Ψ_	01,001,000		00,000,000	Ψ_	01,000,000	
SPECIAL REVENUE FUNDS									
Street Lighting Assessment District - 002	\$	195,413	\$	206,400	\$	205,800	\$	211,800	
Special Projects - 004		215,361		513,100		165,600		448,700	
Waste Management Act - 005		217,427		407,500		271,700		307,100	
Supplemental Law Enforcement - 009		88,151		121,200		128,000		129,100	
Detention Center - 010		7,458		20,000		15,000		20,000	
State Asset Forfeiture - 011		-		2,700		- 		2,900	
Air Quality Improvement - 012		33,231		31,200		37,554		31,000	
Federal Asset Forfeiture - 013		207,348		262,300		229,800		212,000	
Park Improvement - 016		-		16,700		1,000		-	
Tidelands - 034		8,247,258		2,988,700		2,939,500		2,382,100	
SB1 RMRA - 039		214,528		550,000		550,000		400,000	
Gas Tax - 040		296,823		646,800		216,800		701,800	
Measure M2 - 042		207,094		1,588,000		778,400		500,000	
Traffic Impact - 049		(270)		-		-		-	
Seal Beach Cable - 050		97,282		114,500		80,600		75,000	
Community Development Block Grant - 072		180,000		180,000		180,000		180,000	
Police Grants - 075		108,740		232,300		135,300		321,700	
Citywide Grants - 080		107,046		925,000		220,100		1,305,000	
CARES Act - 081		-		-		_		562,803	
Total Special Revenue Funds	\$	10,422,890	\$	8,806,400	\$	6,155,154	\$	7,791,003	
DEBT SERVICE									
Pension Obligation Debt Service - 027	\$	1,307,203	\$	3,000	\$	17,600	\$	_	
Fire Station Debt Service - 027	φ	508,753	φ	491,200	Φ	491,200	φ	- 475,600	
Total Debt Service		1,815,956	\$	491,200	\$	508,800	\$	475,600	
		1,010,000	<u> </u>	10 1,200	<u> </u>		<u> </u>		
CAPITAL PROJECT									
Capital Improvement Projects - 045		1,734,252	\$	7,146,400	\$	4,550,500	\$	1,928,000	
PROPRIETARY FUND									
Water Operations - 017	\$	4,789,858	\$	5,416,500	\$	5,064,500	\$	5,337,600	
Water Capital - 019		451,794	•	3,075,500	·	3,318,207	•	4,859,900	
Sewer Operations - 043		1,667,511		1,509,100		1,326,400		1,641,200	
Sewer Capital - 044		1,253,362		2,611,500		3,844,575		1,994,800	
Total Proprietary Fund	\$	8,162,525	\$	12,612,600	\$	13,553,682	\$	13,833,500	
		•							
INTERNAL SERVICE FUND									
Vehicle Replacement - 021	\$	800,981	\$	356,800	\$	656,800	\$		
Total Internal Service Fund	\$	800,981	\$	356,800	\$	656,800	\$	-	

SUMMARY OF TOTAL APPROPRIATIONS

FY 2020-2021

	Amended			Estimated		Adopted		
		Actual		Budget		Actual		Budget
Description	F	Y 2018-19	F	FY 2019-20	I	FY 2019-20	F	FY 2020-21
SPECIAL ASSESSMENT DISTRICTS								
CFD Landscape Maintenance District 2002-01 - 201	\$	133,895	\$	126,200	\$	128,135	\$	134,400
CFD Heron Pointe - Refund 2015 - 206		259,368		299,200		299,200		294,500
CFD Pacific Gateway - Refund 2016 - 207		508,581		518,800		518,800		604,200
CFD Heron Pointe - 2015 Admin Exp - 208		18,678		19,100		19,100		19,100
CFD Pacific Gateway - 2016 Land/Admin - 209		103,868		121,700		119,600		135,400
Total Special Assessment Districts	\$	1,024,390	\$	1,085,000	\$	1,084,835	\$	1,187,600
SUCCESSOR AGENCY								
Retirement Fund - Riverfront - 300	\$	3,580	\$	-	\$	-	\$	-
Retirement Fund - Debt Service - 302		79,121		65,200		65,200		192,500
Retirement Obligation - 304		1,041,098		1,116,500		1,115,921		35,700
Total Successor Agency	\$	1,123,799	\$	1,181,700	\$	1,181,121	\$	228,200
Total Appropriation All Funds	\$	62,889,132	\$	69,487,400	\$	61,689,792	\$	63,252,203

BY ACCOUNT/BY FUND - ALL FUNDS

Source Number FY 2018-19 FY 2019-20 FY 2019-20 FY 2020-26 GENERAL FUND General Fund - 001	Estimated Actual	E	Amended Budget	4	Actual		Account	Revenue	
Seneral Fund		F	_	F		F			
Taxes	1 1 2010 20	•	1 2010 20	•	20.0 .0	_	- Italiiboi		GFN
Property Taxes Secured									
Property Taxes Secured									
Property Taxes Unsecured	\$ 8.021.100 \$	¢	8 045 700	Φ.	7 650 450	\$	001_000_30001		_
Homeowners Exemption		Ψ		Ψ		Ψ		• •	
Secured/Unsecured Prior Year O11-000-30005 46,645 55,000 46,900 47,00 Property Tax - Other O11-000-30006 467,278 425,000 425								• •	
Property Tax - Other								•	
Supplemental Tax Secure/Unsecu 001-000-30006 223,131 200,000 150,000 100,0 Prop. Tax-In Lieu VLF 001-000-300019 2,692,762 2,810,000 5,900 80,0 Sales/Use Tax 001-000-30016 4,168,746 4,200,000 3,695,000 3,670,0 Transactions/Use Tax - Meas. BB 001-000-30019 1,083,640 4,712,500 4,603,000 4,798,00 Utility Users Tax 001-000-30015 4,061,031 4,175,000 4,603,000 4,798,00 Utility Users Tax 001-000-30015 4,061,031 4,175,000 4,120,000 4,120,00 7,100,000			•						
Prop. Tax-In Lieu VLF 001-000-300013 112,601 120,000 2,862,800 2,946,0 Property Tax Transfers 001-000-30013 112,601 120,000 3,695,000 3,670,0 Transactions/Use Tax 001-000-30019 1,083,640 4,712,500 4,603,000 4,798,0 Public Safety Sales Tax 001-000-30023 293,878 270,000 4,200,00 4,798,0 Public Safety Sales Tax 001-000-30014 4,061,031 4,175,000 4,120,000 4,798,0 Public Safety Sales Tax 001-000-30014 4,061,031 4,175,000 4,120,000 4,120,00 Transient Occupancy Tax 001-000-30101 260,382 260,400 260,700 260,700 Electric Franchise Fees 001-000-30101 35,889 35,900 35,900 40,0 Natural Gas Franchise Fees 001-000-30130 501,363 500,000 500,000 500,00 Refuse Franchise Fees 001-000-30130 501,363 500,000 500,00 500,00 Refuse Franchise Fees 001-000-30121 458,208 505,00									
Property Tax Transfers								• •	
Sales/Use Tax								·	
Transactions/Use Tax - Meas. BB 001-000-30019								• •	
Public Safety Sales Tax									
Utility Users Tax 001-000-30015 4,061,031 4,175,000 4,120,000 4,120,005,00 Transient Occupancy Tax 001-000-30014 1,631,445 1,585,000 1,170,000 1,005,0 Electric Franchise Fees 001-000-30100 260,382 260,400 260,400 260,400 Natural Gas Franchise Fees 001-000-30110 35,889 35,900 35,900 40,0 Pipeline Franchise Fees 001-000-30120 79,858 75,000 75,000 75,00 Cable TV Franchise Fees 001-000-30130 501,363 500,000 500,000 500,000 Refuse Franchise Fees 001-001-30140 220,282 152,500 184,000 184,0 Business License Tax 001-000-30215 458,208 505,000 480,000 500,0 Excise Tax 001-000-30011 150 2,300 1,500 2 Barrel Tax 001-000-30012 227,828 212,000 193,800 193,80 Building Permits 001-000-30200 \$53,427 \$50,000 \$50,000 \$50,00 <td></td> <td></td> <td></td> <td></td> <td></td> <td></td> <td></td> <td></td> <td></td>									
Transient Occupancy Tax Electric Franchise Fees 001-000-30100 Natural Gas Franchise Fees 001-000-30110 Pipeline Franchise Fees 001-000-30110 Pipeline Franchise Fees 001-000-30120 Pipeline Franchise Fees 001-000-30120 Pipeline Franchise Fees 001-000-30120 Pipeline Franchise Fees 001-000-30120 Pipeline Franchise Fees 001-000-30130 Pipeline Franchise Fees 001-000-30215 Pipeline Franchise Fees 001-000-30211 Pipeline Franchise Fees 001-000-30220 Pipeline Franchise Fees 001-000-30230 Pipel								•	
Electric Franchise Fees									
Natural Gas Franchise Fees 001-000-30110 35,889 35,900 35,900 40,0 Pipeline Franchise Fees 001-000-30120 79,858 75,000 75,000 75,00 Cable TV Franchise Fees 001-000-30130 501,363 500,000 500,000 500,00 Refuse Franchise Fees 001-051-30140 220,282 152,500 184,000 184,0 Business License Tax 001-000-30215 458,208 505,000 480,000 520,0 Excise Tax 001-000-30011 150 2,300 1,500 2 Barrel Tax 001-000-30012 227,828 212,000 193,800 193,80 Total Taxes 001-000-30201 \$ 24,504,234 \$ 28,626,300 \$ 27,469,200 \$ 28,079,7 Licenses and Permits 001-000-30200 \$ 53,427 \$ 50,000 \$ 50,000 \$ 50,00 Building Permits 001-000-30230 40,556 25,000 25,000 25,000 25,000 25,000 25,000 25,000 25,000 25,000 25,000 25,000 25,0									
Pipeline Franchise Fees 001-000-30120 79,858 75,000 75,000 500,000 Cable TV Franchise Fees 001-000-30130 501,363 500,000 500,000 500,00 Refuse Franchise Fees 001-051-30140 220,282 152,500 184,000 184,0 Business License Tax 001-000-30215 458,208 505,000 480,000 520,0 Excise Tax 001-000-30011 150 2,300 1,500 2 Barrel Tax 001-000-30012 227,828 212,000 193,800 193,80 Total Taxes Licenses and Permits Animal License 001-000-30200 \$53,427 \$50,000 \$50,000 \$50,00 Building Permits 001-000-30210 439,634 330,000 400,00 400,0 Contractor Licenses 001-000-30220 187,259 180,000 140,000 180,0 Electrical Permits 001-000-30235 1,200 3,000 1,000 1,0 Film Location Permits 001-000-30245 13,140 <td></td> <td></td> <td>•</td> <td></td> <td></td> <td></td> <td></td> <td></td> <td></td>			•						
Cable TV Franchise Fees 001-000-30130 501,363 500,000 500,000 500,00 Refuse Franchise Fees 001-051-30140 220,282 152,500 184,000 184,0 Business License Tax 001-000-30215 458,208 505,000 480,000 520,0 Excise Tax 001-000-30011 150 2,300 1,500 2 Barrel Tax 001-000-30012 227,828 212,000 193,800 193,80 Total Taxes Licenses and Permits Animal License 001-000-30200 \$53,427 \$50,000 \$50,000 \$50,00 Building Permits 001-000-30210 439,634 330,000 400,000 400,00 Contractor Licenses 001-000-30220 187,259 180,000 140,000 180,00 Electrical Permits 001-000-30230 40,556 25,000 25,000 25,00 Film Location Permits 001-000-30255 1,200 3,000 1,000 1,0 Oil Production Licenses 001-000-30255 61,444 </td <td></td> <td></td> <td></td> <td></td> <td></td> <td></td> <td>001-000-30110</td> <td>Natural Gas Franchise Fees</td> <td>1</td>							001-000-30110	Natural Gas Franchise Fees	1
Refuse Franchise Fees 001-051-30140 220,282 152,500 184,000 184,000 184,000 184,000 184,000 184,000 184,000 193,800 193,8	75,000		75,000		79,858		001-000-30120	Pipeline Franchise Fees	F
Business License Tax	500,000		500,000		501,363		001-000-30130	Cable TV Franchise Fees	(
Excise Tax 001-000-30011 150 2,300 1,500 2 2 2 2 2 2 2 2 2	184,000		152,500		220,282		001-051-30140	Refuse Franchise Fees	F
Barrel Tax	480,000		505,000		458,208		001-000-30215	Business License Tax	E
Total Taxes	1,500		2,300		150		001-000-30011	Excise Tax	E
Statistics Sta	193,800		212,000		227,828		001-000-30012	Barrel Tax	Е
Animal License 001-000-30200 \$ 53,427 \$ 50,000 \$ 50,000 \$ 50,00 Building Permits 001-000-30210 439,634 330,000 400,000 400,0 Contractor Licenses 001-000-30220 187,259 180,000 140,000 180,0 Electrical Permits 001-000-30230 40,556 25,000 25,000 25,00 Film Location Permits 001-000-30235 1,200 3,000 1,000 1,0 Oil Production Licenses 001-000-30240 13,140 12,100 12,500 12,7 Other Permits 001-000-30250 26,444 20,000 25,000 25,00 Plumbing Permits 001-000-30255 61,742 40,000 42,000 40,0 Issuance Permits 001-000-30256 69,070 52,000 62,000 55,0 Parking Permits 001-025-30245 231,976 245,000 135,000 200,0 Total Licenses and Permits 001-000-30500 12,473 12,500 19,800 10,0 Waste Disposal	\$ 27,469,200	\$	28,626,300	\$		\$		Total Taxes	
Animal License 001-000-30200 \$ 53,427 \$ 50,000 \$ 50,000 \$ 50,00 Building Permits 001-000-30210 439,634 330,000 400,000 400,0 Contractor Licenses 001-000-30220 187,259 180,000 140,000 180,0 Electrical Permits 001-000-30230 40,556 25,000 25,000 25,00 Film Location Permits 001-000-30235 1,200 3,000 1,000 1,0 Oil Production Licenses 001-000-30240 13,140 12,100 12,500 12,7 Other Permits 001-000-30250 26,444 20,000 25,000 25,00 Plumbing Permits 001-000-30255 61,742 40,000 42,000 40,0 Issuance Permits 001-000-30256 69,070 52,000 62,000 55,0 Parking Permits 001-025-30245 231,976 245,000 135,000 200,0 Total Licenses and Permits 001-000-30500 12,473 12,500 19,800 10,0 Waste Disposal									
Building Permits 001-000-30210 439,634 330,000 400,000 400,00 Contractor Licenses 001-000-30220 187,259 180,000 140,000 180,0 Electrical Permits 001-000-30230 40,556 25,000 25,000 25,0 Film Location Permits 001-000-30235 1,200 3,000 1,000 1,0 Oil Production Licenses 001-000-30240 13,140 12,100 12,500 12,7 Other Permits 001-000-30250 26,444 20,000 25,000 25,0 Plumbing Permits 001-000-30255 61,742 40,000 42,000 40,0 Issuance Permits 001-000-30256 69,070 52,000 62,000 55,0 Parking Permits 001-025-30245 231,976 245,000 135,000 200,0 Total Licenses and Permits 11,124,448 957,100 892,500 988,7 Intergovernmental 001-000-30978 72,757 - - 65,0 Waste Disposal 001-000-30980 6,1	.		=0.000		50.407		224 222 2222		
Contractor Licenses 001-000-30220 187,259 180,000 140,000 180,0 Electrical Permits 001-000-30230 40,556 25,000 25,000 25,0 Film Location Permits 001-000-30235 1,200 3,000 1,000 1,0 Oil Production Licenses 001-000-30240 13,140 12,100 12,500 12,7 Other Permits 001-000-30250 26,444 20,000 25,000 25,0 Plumbing Permits 001-000-30255 61,742 40,000 42,000 40,0 Issuance Permits 001-000-30256 69,070 52,000 62,000 55,0 Parking Permits 001-025-30245 231,976 245,000 135,000 200,0 Total Licenses and Permits \$ 1,124,448 \$ 957,100 \$ 892,500 \$ 988,7 Intergovernmental Waste Disposal 001-000-30978 72,757 - - 65,0 Other Agency Revenues 001-000-30980 6,151 3,100 6,200 6,20		\$		\$		\$			
Electrical Permits 001-000-30230 40,556 25,000 25,000 25,00 Film Location Permits 001-000-30235 1,200 3,000 1,000 1,0 Oil Production Licenses 001-000-30240 13,140 12,100 12,500 12,7 Other Permits 001-000-30250 26,444 20,000 25,000 25,0 Plumbing Permits 001-000-30255 61,742 40,000 42,000 40,0 Issuance Permits 001-000-30256 69,070 52,000 62,000 55,0 Parking Permits 001-025-30245 231,976 245,000 135,000 200,0 Total Licenses and Permits 1,124,448 957,100 892,500 988,7 Intergovernmental 001-000-30500 12,473 12,500 19,800 10,0 Waste Disposal 001-000-30978 72,757 - - 65,0 Other Agency Revenues 001-000-30980 6,151 3,100 6,200 6,2	•							<u> </u>	
Film Location Permits 001-000-30235 1,200 3,000 1,000 1,0 Oil Production Licenses 001-000-30240 13,140 12,100 12,500 12,7 Other Permits 001-000-30250 26,444 20,000 25,000 25,0 Plumbing Permits 001-000-30255 61,742 40,000 42,000 40,0 Issuance Permits 001-000-30256 69,070 52,000 62,000 55,0 Parking Permits 001-025-30245 231,976 245,000 135,000 200,0 Total Licenses and Permits 1,124,448 957,100 892,500 988,7 Intergovernmental Motor Vehicle In-lieu 001-000-30500 12,473 12,500 19,800 10,0 Waste Disposal 001-000-30978 72,757 - - 65,0 Other Agency Revenues 001-000-30980 6,151 3,100 6,200 6,2									
Oil Production Licenses 001-000-30240 13,140 12,100 12,500 12,7 Other Permits 001-000-30250 26,444 20,000 25,000 25,0 Plumbing Permits 001-000-30255 61,742 40,000 42,000 40,0 Issuance Permits 001-000-30256 69,070 52,000 62,000 55,0 Parking Permits 001-025-30245 231,976 245,000 135,000 200,0 Total Licenses and Permits 1,124,448 957,100 892,500 988,7 Intergovernmental Motor Vehicle In-lieu 001-000-30500 12,473 12,500 19,800 10,0 Waste Disposal 001-000-30978 72,757 - - 65,0 Other Agency Revenues 001-000-30980 6,151 3,100 6,200 6,20	•								
Other Permits 001-000-30250 26,444 20,000 25,000 25,000 Plumbing Permits 001-000-30255 61,742 40,000 42,000 40,0 Issuance Permits 001-000-30256 69,070 52,000 62,000 55,0 Parking Permits 001-025-30245 231,976 245,000 135,000 200,0 Total Licenses and Permits \$ 1,124,448 957,100 \$ 892,500 \$ 988,7 Intergovernmental Motor Vehicle In-lieu 001-000-30500 \$ 12,473 \$ 12,500 \$ 19,800 \$ 10,0 Waste Disposal 001-000-30978 72,757 - - 65,0 Other Agency Revenues 001-000-30980 6,151 3,100 6,200 6,20									
Plumbing Permits							001-000-30240	Oil Production Licenses	(
Issuance Permits	25,000		20,000		26,444		001-000-30250	Other Permits	(
Parking Permits 001-025-30245 231,976 245,000 135,000 200,0 Total Licenses and Permits Intergovernmental Motor Vehicle In-lieu 001-000-30500 \$ 12,473 \$ 12,500 \$ 19,800 \$ 10,0 Waste Disposal 001-000-30978 72,757 - - 65,0 Other Agency Revenues 001-000-30980 6,151 3,100 6,200 6,20	42,000		40,000		61,742		001-000-30255	Plumbing Permits	F
Total Licenses and Permits \$ 1,124,448 \$ 957,100 \$ 892,500 \$ 988,7 Intergovernmental Motor Vehicle In-lieu 001-000-30500 \$ 12,473 \$ 12,500 \$ 19,800 \$ 10,0 Waste Disposal 001-000-30978 72,757 65,0 Other Agency Revenues 001-000-30980 6,151 3,100 6,200 6,20	62,000		52,000		69,070		001-000-30256	Issuance Permits	I
Intergovernmental Motor Vehicle In-lieu 001-000-30500 \$ 12,473 \$ 12,500 \$ 19,800 \$ 10,0 Waste Disposal 001-000-30978 72,757 65,0 Other Agency Revenues 001-000-30980 6,151 3,100 6,200 6,20	135,000		245,000		231,976		001-025-30245	Parking Permits	F
Motor Vehicle In-lieu 001-000-30500 \$ 12,473 \$ 12,500 \$ 19,800 \$ 10,0 Waste Disposal 001-000-30978 72,757 - 65,0 Other Agency Revenues 001-000-30980 6,151 3,100 6,200 6,20	\$ 892,500 \$	\$	957,100	\$	1,124,448	\$		Total Licenses and Permits	
Motor Vehicle In-lieu 001-000-30500 \$ 12,473 \$ 12,500 \$ 19,800 \$ 10,0 Waste Disposal 001-000-30978 72,757 - 65,0 Other Agency Revenues 001-000-30980 6,151 3,100 6,200 6,20								Intergovernmental	l.
Waste Disposal 001-000-30978 72,757 - - 65,0 Other Agency Revenues 001-000-30980 6,151 3,100 6,200 6,2	¢ 10.000 d	φ	12 500	Φ	10 170	φ	004 000 30500		
Other Agency Revenues 001-000-30980 6,151 3,100 6,200 6,2	ф 19,000 ф	Ф	12,500	Ф		Ф			
	-		- 0.400					•	
	6,200							5 ,	
	-		4,500		33		001-000-30981	POST Reimbursement	
Senior Bus Program - OCTA 001-016-30990 72,605 72,000 72,000 72,0			72,000					-	
Other Agency Revenues 001-021-30980 63,819 - 7,300			-					<u> </u>	
POST Reimbursement 001-022-30981 27,066 7,000 6,800 7,0	6,800		7,000		27,066		001-022-30981	POST Reimbursement	F
POST Reimbursement 001-023-30981 - 500 - 5	-		500		-		001-023-30981	POST Reimbursement	F
Inmate Fee from Other Agencies 001-024-30841 12,900 203,000 200,000 200,0	200,000		203,000		12,900		001-024-30841	Inmate Fee from Other Agencies	I
Other Agency Reimbursement 001-024-30980 2,889 4,700 4,700 6,6	4,700		4,700		2,889		001-024-30980	Other Agency Reimbursement	(
Total Intergovernmental \$ 270,693 \$ 307,300 \$ 316,800 \$ 367,3	\$ 316,800 \$	\$	307,300	\$	270,693	\$		Total Intergovernmental	

BY ACCOUNT/BY FUND - ALL FUNDS

Revenue	Account	Actual	Amended Budget	Estimated Actual	Adopted Budget
Source CENERAL FUND CONTINUED	Number	FY 2018-19	FY 2019-20	FY 2019-20	FY 2020-21
GENERAL FUND, CONTINUED					
Charges for Services	004 000 20640	ф (44.004)	ф	φ	Φ
Leisure Program Fees	001-000-30610	\$ (11,294)		\$ -	\$ -
Recreation Service Charges	001-000-30640	10,716	4,000	5,000	5,000
Reimb. For Miscellaneous Service:		48,052	105,900	51,000	51,000
Alarm Fees	001-000-30800	43,152	32,000	40,000	40,000
Planning Fees	001-000-30820	50,480	25,000	30,000	35,000
Plan Check Fees	001-000-30825	217,971	180,000	180,000	215,000
Film Location Fees	001-000-30835	3,475	2,000	3,500	3,500
Transportation Permit Fees	001-000-30837	2,720	2,500	3,000	2,500
Bus Shelter Advertising	001-000-30900	25,200	46,600	46,800	47,600
Returned Check Fee	001-000-30935	375	500	400	500
Sale Printed Material	001-000-30945	13,654	10,000	10,900	10,000
Sale Printed Material - CIP only	001-000-30946	50	100	100	100
Special Events	001-000-30955	4,291	5,000	5,000	5,000
Admin Fee - Constr/Demo	001-000-30961	10,665	10,000	3,000	5,000
Charging Station Revenues	001-000-30992	6,468	4,500	3,900	4,500
Election Fees	001-013-30810	2,862	-	-	300
Senior Nutrition Transportation	001-016-30993	7,758	6,300	6,300	6,300
Traffic Report - electronic	001-023-30946	4,326	6,000	7,000	5,000
Reimb. For Miscellaneous Service:	001-024-30700	3,491	-	(900)	-
Application Fee - Inmate DC	001-024-30801	5,338	5,000	6,000	5,000
Inmate Self Pay	001-024-30842	241,688	320,000	175,000	261,000
Booking Fees	001-024-30843	10,755	12,000	7,000	10,000
Parking Meters	001-025-30430	84,748	100,000	65,400	85,000
Plan Check Code Compliance	001-030-30313	3,194	4,000	5,500	5,000
Plan Check Energy Code Complia	001-030-30314	8,235	8,000	8,300	8,000
Administrative Citation	001-031-30311	1,400	2,000	500	1,000
Special Services Fee	001-031-30874	6,024	5,000	6,000	5,000
DPW Permit Application Fees	001-042-30801	10,504	9,500	12,000	10,000
Engineering Inspection Fee	001-042-30815	5,700	10,000	1,000	1,000
Engineering Plan Check	001-042-30825	22,055	15,000	30,000	25,000
Engineering Permit Fee	001-042-30873	3,650	3,000	5,000	4,000
Street Sweeping Svcs	001-044-30720	52,916	54,000	53,700	54,000
Tree Trimming Services	001-049-30730	37,995	39,000	38,600	39,000
Reimb. Misc. Services	001-051-30700	30,821	-	50,000	50,000
Refuse Svcs	001-051-30740	1,260,483	1,320,500	1,320,500	1,320,500
Sport Fees	001-071-30650	16,865	15,000	12,000	13,000
Recreation Facilities Rent	001-072-30600	139,584	135,000	100,000	120,000
Leisure Program Fees	001-072-30610	230,844	230,000	105,000	190,000
Recreation Cleaning Fees	001-072-30690	10,010	8,000	7,500	9,100
Recreation Facilities Rent	001-073-30600	1,191	7,000	400	300
Rec/Lap Swim Passes	001-073-30620	50,536	68,000	36,000	30,000
Swimming Lessons	001-073-30630	44,662	60,000	27,000	20,000
Swimming Pool Rentals	001-073-30665	4,454	3,000	3,000	1,200
Tennis Center Services	001-074-30645	197,328	200,000	160,000	185,000
Pro Shop Sales	001-074-30646	8,567	10,000	5,000	10,000
Total Charges for Services		\$ 2,933,959	\$ 3,083,400	\$ 2,635,400	\$ 2,898,400

Revenue	Account		Actual		Amended Estimated Budget Actual			Adopted Budget	
Source	Number	F	Y 2018-19	F	Y 2019-20	F	Y 2019-20	F	FY 2020-21
GENERAL FUND, CONTINUED									
Fines and Forfeitures									
Municipal Code Violations	001-000-30310	\$	6,003	\$	20,000	\$	10,000	\$	10,000
Vehicle Code Violations	001-000-30325		120,785		90,000		110,000		110,000
Unclaimed Property	001-000-30963		366		500		11,600		500
Parking Citations	001-025-30315		818,894		1,300,000		1,000,000		1,100,000
Total Fines and Forfeitures		\$	946,048	\$	1,410,500	\$	1,131,600	\$	1,220,500
Use of Money and Property									
Interest on Investments	001-000-30420	\$	431,623	\$	425,000	\$	425,000	\$	275,000
Other interest income	001-000-30421		328		-		-		-
Unrealized Gain/Loss on Invest	001-000-30423		928,977		-		-		-
Rental of Property	001-000-30455		71,944		60,000		70,000		70,000
Rental of Telecomm. Property	001-000-30457		202,487		200,000		210,000		210,000
Rental of Property - Ironwood	001-043-30455		37,200		38,400		38,400		38,400
Total Use of Money and Prope		\$	1,672,559	\$	723,400	\$	743,400	\$	593,400
Other Revenues									
Fuel Royalties	001-000-30435	\$	20,948	\$	20,000	\$	19,000	\$	20,000
Cash Over/Short	001-000-30910	Ψ	(153)	Ψ	20,000	Ψ	(400)	Ψ	20,000
Damaged Property	001-000-30910		5,306		500		1,100		500
Sale of Surplus Property	001-000-30940		2,382		5,000		5,000		5,000
Miscellaneous Revenue	001-000-30960		17,365		20,000		10,000		10,000
Donated Revenue	001-000-30962		17,303		20,000		3,000		10,000
Liability Insurance Reimb	001-000-30902		107,030		_		1,447,800		_
Sewer Overhead	001-000-30970		54,000		54,000		54,000		54,000
Water Overhead	001-000-31662		324,500		324,500		324,500		324,500
Prior Year Revenues	001-000-31002		1,605		324,300		324,300		324,300
DUI Cost Recovery	001-019-30977		1,003		1,000		_		_
Subpoena Fee	001-022-30300		15		2,000		100		100
Other Permits	001-023-30250		13		100		100		100
Citation Sign Off	001-023-30230		310		300		300		300
Vehicle Release	001-023-30312		32,445		26,000		50,000		50,000
Misc. Revenues	001-023-30947		32,443		20,000		3,700		30,000
Donation- 5k/10k	001-023-30900		9		_		3,700		_
Subpoena Fees	001-024-30900		150		-		200		-
Misc. Revenues	001-030-30701		150		-		200		200
Total Other Revenues:	001-072-30900	\$	566,062	\$	453,400	\$	1,918,600	\$	464,700
Transfers									
Transfers In - Operations	001-000-31502	\$	131,100	\$	115,000	\$	129,600	\$	80,000
Total Transfers	001-000-01002	<u>\$</u>	131,100	<u>φ</u>	115,000	<u>φ</u>	129,600	φ	80,000
Total General Fund - 001			32,149,103		35,676,400		35,237,100		34,692,700
		<u> </u>	,,	<u> </u>	,,	Ψ.	,,	<u> </u>	,,

Revenue	Account		Actual	-	Amended Budget	_	Estimated Actual		Adopted Budget	
Source	Number	F	Y 2018-19	F	Y 2019-20	F	Y 2019-20	F۱	Y 2020-21	
SPECIAL REVENUE FUNDS										
Street Lighting Assessment Distric		_		_		_		_		
Property Taxes Secured	002-000-30001	\$	140,068	\$	141,000	\$	141,000	\$	141,000	
Secured/Unsecured Prior Year	002-000-30004		310		500		500		500	
Property Tax Other	002-000-30005		106		200		200		200	
Transfer In - Operations	002-000-31502		54,929		64,700		64,100		70,100	
Total Street Lighting - 002		\$	195,413	\$	206,400	\$	205,800	\$	211,800	
Special Projects - 004										
AB109	004-223-39503		2,563		1,700		1,700		1,700	
Joint Land Use Study	004-230-39501		288,371		157,000		-		-	
Third Party Testing	004-230-39502		4,300		6,000		3,000		5,000	
Plan Archival - Building	004-231-39500		9,896		6,000		7,000		6,000	
General Plan - Building	004-231-39501		63,363		45,000		60,000		50,000	
GIS - Building	004-231-39502		47,528		35,000		45,000		35,000	
Technical Training	004-231-39504		2,291		2,000		2,000		2,000	
Automation	004-231-39505		3,641		3,000		5,000		3,000	
Business License ADA Fee	004-231-39506		9,856		5,000		5,000		5,000	
Plan Archival - Engineering	004-242-39500		-		-		-		1,000	
Engineering Plan Check - I405	004-242-39501		-		10,000		-		310,000	
Resource/recycling/recovery	004-242-39502		13,960		-		-		-	
I-405 Litigation	004-242-39504		1,687,520		-		1,687,500		-	
Benches - Public Works Yard	004-244-39500		5,594		7,000		12,800		7,000	
Tree Replacement - Public Works	004-249-39500		400		2,000		2,000		2,000	
Smart Controller	004-249-39501		81,840		-		-		-	
Run Seal Beach Grant (5k/10k)	004-270-39503		-		-		-		10,000	
Total Special Projects - 004		\$	2,221,123	\$	279,700	\$	1,831,000	\$	437,700	
Wasta Managament Act 005										
Waste Management Act - 005 Interest on Investment	005-000-30420	\$	9,143	\$	7,200	\$	2,000	\$	7,200	
ACT Implementation Fee	005-000-30420	Φ	160,000	Φ		Φ	120,000	Ф		
·					120,000				120,000	
Total Waste Management Act - 005		\$	169,143	\$	127,200	\$	122,000	\$	127,200	
Supplemental Law Enforcement - 0	100									
Interest on Investments	009-000-30420	\$	2,040	\$	700	\$	700	\$	700	
Grant Reimbursement	009-000-30420	Φ	•	Φ	140,000	Φ		Ф		
		_	148,747	_	·	_	155,000	_	155,000	
Total Supplemental Law Enforcement	ent - 009	\$	150,787	\$	140,700	\$	155,700	\$	155,700	
Detention Center - 010										
Commissary	010-000-30400	\$	7,378	\$	10,000	\$	14,000	\$	10,000	
Other Revenue	010-000-30960	•	1,302	•	500	•	5,000	*	4,000	
Total Detention Center - 010		\$	8,680	\$	10,500	\$	19,000	\$	14,000	
State Asset Forfeiture - 011										
Interest on Investments	011-000-30420	\$	58	\$	100	\$	100	\$	100	
Total State Asset Forfeiture - 011		\$	58	\$	100	\$	100	\$	100	

Revenue	Account		Actual		Amended Budget		Estimated Actual		Adopted Budget
Source	Number	F	Y 2018-19	F	Y 2019-20	F	Y 2019-20	F	Y 2020-21
SPECIAL REVENUE FUNDS, CONTI	NUED								
Air Quality Improvement - 012									
Interest on Investments	012-000-30420	\$	62	\$	-	\$	-	\$	-
AB2766 Revenues	012-000-35000		33,703		30,000		30,000		30,000
Total Air Quality Improvement - 01	2	\$	33,765	\$	30,000	\$	30,000	\$	30,000
Federal Asset Forfeiture - 013									
Interest on Investments	013-000-30420	\$	309	\$	1,000	\$	500	\$	500
Reimb. Misc Svcs	013-000-30700	•	-	•	8,000	•	1,500	•	8,000
Asset Forfeiture	013-000-30990		34,745		250,000		400,000		250,000
Total Federal Asset Forfeiture - 01		\$	35,054	\$	259,000	\$	402,000	\$	258,500
			·				·		
Park Improvement - 016		_		_		_		_	
Interest on Investments	016-000-30420	\$	317	\$	-	\$	100	\$	-
Total Park Improvement - 016		\$	317	\$	-	\$	100	\$	-
Tidelands - 034									
Off-Street Parking	034-000-30425	\$	864,924	\$	872,500	\$	872,500	\$	875,400
Reimb Miscellaneous Services	034-000-30700	Ψ	9,981	Ψ	10,000	Ψ	1,000	Ψ	1,000
Film Location Fees	034-000-30835		2,800		2,000		2,100		2,300
Adopt A Highway	034-000-30959		3,125		6,300		2,100		6,300
Reimb. Misc Revenues	034-000-30960		260		-		_		-
Other Agency Revenue	034-000-30980		30,728		57,000		30,000		57,000
Transfer In - CIP	034-000-31500		5,736,790		433,000		433,000		-
Transfer In - Operations	034-000-31502		1,032,587		1,020,800		1,290,300		910,300
Landing Fees	034-000-31600		231,396		240,300		240,300		240,300
Junior Lifeguard Fees	034-000-31700		192,359		190,500		25,000		190,500
Recreation Facilities Rent	034-072-30600		2,600		2,000		1,100		2,000
Leisure Program Fees	034-072-30610		120,427		92,000		61,000		95,000
Special Events	034-072-30955		1,763		2,000		600		2,000
Rental of Property	034-863-30455		-,,,,,,,		60,300		-		_,000
Total Tidelands - 034		\$	8,229,740	\$	2,988,700	\$	2,956,900	\$	2,382,100
rotal ridolando oo l		<u> </u>	0,220,110	<u> </u>	_,,,,,,,,,,,,,,,,,,,,,,,,,,,,,,,,,,,,,,		_,,,,,,,,,,		2,002,100
SB1 RMRA - 039									
Interest on Investments	039-000-30420	\$	4,589	\$	1,500	\$	1,500	\$	1,500
Road Maintenance Rehab	039-000-32536		529,254		413,300		417,611		430,921
Total SB1 RMRA - 039		\$	533,843	\$	414,800	\$	419,111	\$	432,421
Gas Tax - 040									
Interest on Investments	040-000-30420	\$	11,188	\$	5,000	\$	5,000	\$	5,000
Gas Tax 2103	040-000-32499	7	77,870	*	221,600	7	184,480	7	211,848
Gas Tax 2105	040-000-32500		132,402		144,600		128,003		132,901
Gas Tax 2106	040-000-32525		90,674		97,800		86,910		90,121
Gas Tax 2107	040-000-32530		165,861		190,000		159,881		159,881
Gas Tax 2107.5	040-000-32535				6,000		6,000		6,000
TCRF Loan Repayment	040-000-32536		29,302		29,300		28,188		
Total Gas Tax - 040		\$	507,297	\$	694,300	\$	598,462	\$	605,751

Revenue	Account		Actual	Amended Budget		Estimated Actual		Adopted Budget	
Source	Number	FY	2018-19	F\	<u>/ 2019-20</u>	F	/ 2019-20	F	Y 2020-21
SPECIAL REVENUE FUNDS, CONT Measure M2 - 042	INUED								
Interest on Investments	042-000-30420	\$	23,122	\$	10,000	Ф	10,000	\$	10,000
Senior Mobility Program (SMP)	042-000-30420	Φ	540	Φ	4,000	\$	10,000	Φ	10,000
Local Fairshare	042-000-33500		436,678		380,000		380,000		400,000
Total Measure M2 - 042	042-000-33300	\$	460,340	\$	•	\$		\$	
Total Measure MZ - 042		<u> </u>	400,340	Ф	394,000	Ф	390,000	Ф	410,000
Parking In-Lieu - 048									
Parking-In-Lieu	048-000-30865	\$	10,829	\$	12,000	\$	12,000	\$	12,000
Total Parking In-Lieu - 048		\$	10,829	\$	12,000	\$	12,000	\$	12,000
Traffic Impact - 049									
Interest on Investments	049-000-30420	\$	3,141	\$	2,000	\$	2,000	\$	2,000
Total Traffic Impact - 049		\$	3,141	\$	2,000	\$	2,000	\$	2,000
Seal Beach Cable - 050	050 000 00404	•	400 470	•	400.000	•	400.000		100.000
PEG Fees Publ Access, Edu, Go		\$	120,470	\$	100,000	\$	100,000	\$	100,000
Interest on Investments	050-000-30420		7,330		4,000		4,000		4,000
Total Seal Beach Cable - 050		\$	127,800	\$	104,000	\$	104,000	\$	104,000
Community Development Block G	Frant - 072								
Other Agency Revenue	072-000-30988	\$	180,000	\$	180,000	\$	180,000	\$	180,000
Total Community Development B	ock Grant - 072	\$	180,000	\$	180,000	\$	180,000	\$	180,000
Palias Overta 075									
Police Grants - 075	075 440 20075	Φ		ф	0.000	Φ	0.000	Φ	F 000
Grant Reimb - BPV Grant Reimb - BSCC Grant	075-442-30975 075-469-30975	\$	-	\$	8,000	\$	8,000	\$	5,000
	075-472-30975		-		-		40.000		77,900
Grant Reimb - DUI			22.022		60,000		40,000		58,600
Grant Reimb - ABC Grant Reimb - Tobacco Grant	075-473-30975 075-474-30975		32,933		45,000		15,000 120,000		46,000
	075-474-30975	<u> </u>	20.000	\$	120,000	\$	•	\$	134,200
Total Police Grants - 075		<u> </u>	32,933	>	233,000	<u> </u>	183,000	>	321,700
Citywide Grants - 080									
Grant Reimb - Local Costal Plan	080-300-30975	\$	_	\$	-	\$	_	\$	50,000
Grant Reimb - OCTA	080-361-30975		77,600		695,000		124,000		550,000
Grant Reimb - Prop 68	080-368-30975		, <u>-</u>		, -		, <u>-</u>		200,000
Grant Reimb - BCl - OCTA	080-364-30975		_		-		48,000		-
Grant Reimb - BCI - CALTRANS	080-365-30975		36,770		-		36,800		505,000
Grant Reimb - OCTA Co-Op	080-366-30975				230,000		230,000		-
Total Citywide Grants - 080		\$	114,370	\$	925,000	\$	438,800	\$	1,305,000
CARES Act - 081									
CANES ACL - VOI									
Intergovernmental	081-000-30980	\$	-	\$	-		-	\$	562,803

Revenue Source	Account Number	Actual FY 2018-19		_	Amended Budget FY 2019-20		Estimated Actual FY 2019-20		Adopted Budget Y 2020-21
DEBT SERVICE	- Tunibon	•	1 2010 10		1 2010 20	•	1 2010 20	•	. 2020 21
Pension Obligation Debt Service -	027								
Interest on Investment	027-000-30420	\$	8,835	\$	_		_	\$	_
Transfer In - Operations	027-000-31502	Ψ	1,202,172	Ψ	3,000		3,000	Ψ	_
·		_				_		_	
Total Pension Obligation Debt Sei	vice - 027	\$	1,211,007	\$	3,000	\$	3,000	\$	
Fire Station Dokt Compies 020									
Fire Station Debt Service - 028	000 000 00400	Φ	44.005	Φ		Φ	400	Φ	400
Interest on Investments	028-000-30420	\$	11,325	\$	404.000	\$	400	\$	400
Transfer In - Operations	028-000-31502		507,091		491,200		491,200		475,200
Total Fire Station Debt Service - 0	28	\$	518,416	\$	491,200	\$	491,600	\$	475,600
CADITAL DDO IECT									
CAPITAL PROJECT Capital Improvement Projects - 04	E								
Transfer In	045-000-31500	ф	7,107,919	ф	6,994,700	Φ	4 924 600	¢	2 097 600
		\$		\$		\$	4,824,600	\$	2,987,600
Total Capital Improvement Project	s - 045	\$	7,107,919	\$	6,994,700	\$	4,824,600	\$	2,987,600
PROPRIETARY FUND									
Water Operations - 017									
Interest on Investments	017-000-30420	\$	11,304	\$	20,000	\$	20,000	\$	20,000
Engineering Inspection Fee	017-000-30420	φ	11,304	φ	20,000	φ	20,000	φ	2,000
Miscellaneous Revenue	017-000-30813		4.050		1,000		2,800		1,000
Unclaimed Refund Checks			4,050		1,000				1,000
	017-000-30964 017-000-31502		1,859		400.000		2,000		2 044 200
Transfer in - Operation Water Revenue			2 204 606		409,000		2,993,407		2,044,200
Residential Water	017-000-34000		2,301,696		2,075,000		2,075,000		2,075,000
	017-000-35000		985,751		1,032,000		1,032,000		1,032,000
Commercial Water	017-000-35020		47,842		54,000 4,000		54,000		54,000
Water Turn On Fee	017-000-35500		5,500				4,000		4,000
Late Charge	017-000-35510 017-000-35520		38,672 360		40,900 500		40,900 500		40,900
Door Tag Fee Water Meters	017-000-35520								500
Fire Service			2,571 62,240		1,000		1,000		1,000
	017-000-35590				62,800 800		62,000 1,500		62,000
Fire Water Flow Test	017-000-35591	_	3,570			_		_	1,000
Total Water Operations - 017		<u>\$</u>	3,465,415	\$	3,701,000	\$	6,289,107	\$	5,337,600
Water Capital Improvement - 019									
Interest on Investments	019-000-30420	\$	157,290	\$	75,000	\$	75,000	\$	75,000
Water Connection Fee	019-000-35042	Ψ	22,211	Ψ	101,000	Ψ	800	Ψ	101,000
Water Capital Charge	019-000-37000		1,374,952		1,200,000		1,200,000		1,200,000
Total Water Capital Improvement		\$	1,554,453	\$	1,376,000	\$	1,275,800	\$	1,376,000
Total Water Sapital Improvement	013	Ψ_	1,004,400	Ψ	1,370,000	Ψ	1,273,000	Ψ	1,570,000
Sewer Operations - 043									
Interest on Investments	043-000-30420	\$	1,157	\$	2,000	\$	2,000	\$	2,000
F.O.G. Discharge Permit Fee	043-000-30725		28,130		27,000		27,000		27,000
Engineering Inspection Fees	043-000-30815		484		-		500		-
Sale of Material - CIP only	043-000-30946		34		-		-		-
Transfer In - Operation	043-000-31502		341,670		765,500		3,423,875		902,200
Sewer Fees	043-000-36000		692,898		710,000		710,000		710,000
Total Sewer Operations - 043		\$	1,064,373	\$	1,504,500	\$	4,163,375	\$	1,641,200

Revenue	Account	_	Actual		Amended Budget	Estimated Actual		Adopted Budget	
Source	Number		Y 2018-19		Y 2019-20		Y 2019-20	<u> </u>	Y 2020-21
PROPRIETARY FUND, CONTINUED									
Sewer Capital Improvement - 044 Interest on Investments	044-000-30420	\$	156,286	\$	90,000	\$	90,000	\$	90,000
Sewer Connection Fee	044-000-350420	φ	130,280	φ	61,000	φ	56,000	φ	61,000
Sewer Capital Charge	044-000-37150		2,117,991		1,800,000		1,800,000		1,800,000
				¢		\$		¢	
Total Sewer Capital Improvement	- 044	\$	2,288,948	\$	1,951,000	Þ	1,946,000	\$	1,951,000
INTERNAL SERVICE FUND Vehicle Replacement - 021 Sales of Surplus Property	021-000-30940	\$	13,661	\$	-	\$	50,000	\$	50,000
Transfer In - Operations	021-000-31502		-		310,000		310,000		
Total Vehicle Replacement - 021		\$	13,661	\$	310,000	\$	360,000	\$	50,000
SPECIAL ASSESSMENT DISTRICTS									
CFD Landscape Maintenance Dist Property Taxes Secured	201-000-30001	l ¢	177,218	\$	166,700	\$	166,700	\$	166,700
Interest on Investments	201-000-30001	Ψ	8,776	Ψ	2,000	Ψ	4,000	Ψ	2,000
Total CFD Landscape Maintenance		•	•	\$	•	\$		\$	168,700
Total CFD Landscape Maintenanc	e District 2002-0	Ф	185,994	Þ	168,700	Ф	170,700	Ψ	166,700
CFD Heron Pointe - Refund 2015 -	206								
Property Taxes Secured	206-000-30001	\$	263,241	\$	269,900	\$	269,900	\$	269,900
Interest on Investments	206-000-30420	·	7,021	·	1,000	•	1,000	•	1,000
Total CFD Heron Pointe - Refund 2	2015 - 206	\$	270,262	\$	270,900	\$	270,900	\$	270,900
		<u> </u>		<u> </u>		<u> </u>			
CFD Pacific Gateway - Refund 201	6 - 207								
Secured Property Tax	207-000-30001	\$	515,224	\$	498,100	\$	498,100	\$	498,100
Interest on Investments	207-000-30420		17,075		500		500		500
Total CFD Pacific Gateway - Refur	nd 2016 - 207	\$	532,299	\$	498,600	\$	498,100	\$	498,600
•									
CFD Heron Pointe - 2015 Admin Ex	•								
Transfer In - Special Tax Transfer	208-000-30300	\$	15,000	\$	15,000	\$	15,000	\$	15,000
Total Heron Pointe - 2015 Admin E	xp - 208	\$	15,000	\$	15,000	\$	15,000	\$	15,000
CFD Pacific Gateway - 2016 Land/		Φ	04.000	Φ	50,000	Φ	50,000	Φ	50,000
Secured Property Tax	209-470-30001	\$	64,836	\$	58,000	\$	58,000	\$	58,000
Transfer In - Special Tax Transfer			25,000		25,000		25,000		25,000
Total CFD Pacific Gateway - 2016	Land/Admin - 20	\$	89,836	\$	83,000	\$	83,000	\$	83,000
SUCCESSOR AGENCY									
Retirement Fund - Debt Service - 3	202								
Interest on Investment	302-000-30420	\$	15,280	\$	_	\$	_	\$	_
Transfers In - Operations	302-000-31502		658,797	Ψ	670,200	Ψ	743,800	Ψ	-
Total Retirement Fund - Debt Serv		\$	674,077	\$	670,200	\$	743,800	\$	
Total Netherneth Fully - Dept Serv	100 - 302	Ψ	014,011	Ψ	010,200	φ	143,000	φ	

FY 2020-2021

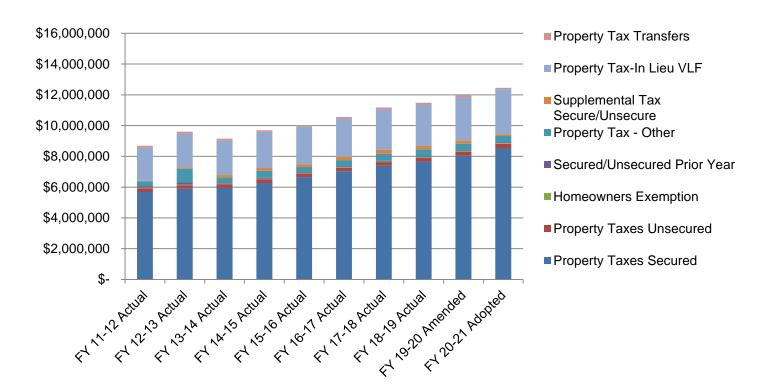
REVENUE DETAIL

Revenue Source	Account Number	Actual FY 2018-19	Budget		Actual B		Adopted Budget Y 2020-21	
SUCCESSOR AGENCY, CONTINUED		 		. 20.0 20		. 20.0 20		
Retirement Obligation - 304								
SA Tax Increment	304-000-30018	\$ 1,198,637	\$	1,100,000	\$	1,282,000	\$	35,700
Interest On Investments	304-000-30420	9		-		-		-
Unrealized Gain/Loss on Invest.	304-000-30423	1		-		-		
Total Retirement Obligation - 304		\$ 1,198,647	\$	1,100,000	\$	1,282,000	\$	35,700
Total Revenue of All Funds		\$ 65,354,043	\$	61,815,600	\$	65,704,055	\$	57,136,375

Property Taxes account for \$12.5 million or 35.9% of Fiscal Year 2020-21 General Fund revenues which results a \$513,000 increase compared to the Amended Fiscal Year 2019-20 Budget. It represents Seal Beach's largest revenue source for the General Fund. Property tax is imposed on real property (land and permanently attached improvements such as buildings) and tangible personal property (moveable property) located in Seal Beach. Properties are distinguished as secured and unsecured (property for which the value of the lien is not sufficient to assure payment of the tax). In 1978, the California voters adopted Proposition 13 that changed the definition of taxable value for all real property in the state. Proposition 13 defines the taxable value of real property as factored base year value or market value on lien date (January 1st), whichever is lower. The base year value of property acquired before March 1, 1975 is the 1975 assessed value and the base year value of property acquired on or after March 1, 1975 is usually the market value when the property was transferred and/or purchased. The factored base year value of properties that have not changed ownership since the prior January 1st is calculated by adding the value of any new construction and the Consumer Price Index (CPI) increase but no more than 2% per year.

Included in Property Taxes, other than secured, are unsecured property taxes, supplemental assessments, homeowner's exemption, property tax in-lieu of vehicle license fees, and various other property taxes including those related to penalties and interest.

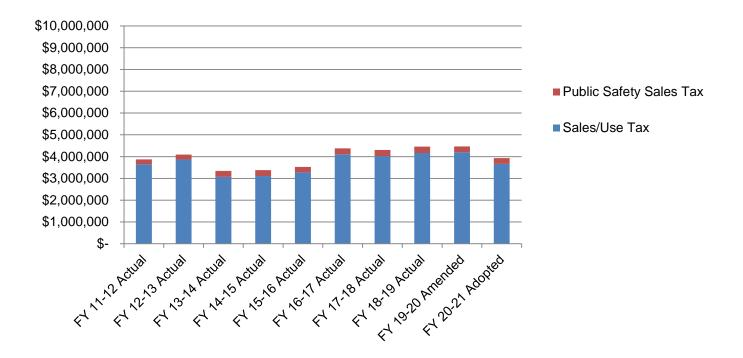
<u>Budget Assumptions</u> – As the below information illustrates, property taxes continue to be a stable revenue source for the City. The projection for FY 2020-2021 shows an increase in expected revenue. The reason for the increase is that in FY 2020-2021 additional property taxes are expected to be received as a result of continued strength in the local real estate market, but at a slower rate than the previous fiscal year. The housing market has fully recovered from the great recession in many urban and coastal areas, including Seal Beach in the first half of FY 2019-2020. Unfortunately in the second half of FY 2019-2020, the world was hit with a pandemic from COVID-19 which ultimately halted home sales. While home sales have dropped dramatically during the pandemic, home prices stayed about the same or suffered a slight decrease. This makes sense when it is harder for prices to change when there are few transactions. The 2019 median price of a home in the City was \$871,000 as of December 2019.



Sales and Use Tax accounts for \$3.7 million or 11% of Fiscal Year 2020-21 General Fund revenues which results a \$530,000 decrease compared to the Amended Fiscal Year 2019-20 Budget. Collectively with transaction and use tax, it represents Seal Beach's second largest revenue source for the General Fund. The sales tax rate is 7.75%. The City receives 1% of all sales and use tax collected. All goods sold within the City are subject to sales tax except non-prepared food and prescription drugs. The sales and use tax rate at the City is broken down as follows:

State General Fund	3.94%
City of Seal Beach General Fund	1.00%
Countywide Transportation Tax	0.25%
County Mental Health	1.56%
Public Safety Augmentation Fund (Prop 172)	0.50%
County Transaction Tax (Measure M)	0.50%
Total Rate	<u>7.75%</u>

<u>Budget Assumptions</u> – Estimated revenues for Sales and Use Tax for Fiscal Year 2019-20 and projections for Fiscal Year 2020-21 were based on information prepared by Hinderliter, de Llamas and Associates, a consulting firm that specializes in sales and use tax analysis conducted using sales tax information provided to them by the California Department of Tax and Fee Administration (CDTFA). Since the City of Seal Beach does not have major brick and mortar stores or automobile dealerships, sales tax revenue has been relatively flat. Due to the COVID-19 pandemic incident, the City is projecting a decrease even with the U.S. Supreme Court decision regarding South Dakota v. Wayfair Inc. which requires businesses with no physical presence in the State to collect sales tax and remit it to the CDTFA. A portion of this results in sales tax revenue for the City's General Fund. With COVID-19 resulting in nonessential businesses to close to the public and increase in unemployment due to lower consumer spending has resulted in a decrease of sales tax revenue for the City. Economists are expecting the decline in the US economy to last for up to 12-24 months until a vaccine for COVID-19 is developed, which may result in a decrease in sales and use tax to the City into FY 2021-22.



TRANSACTION AND USE TAX

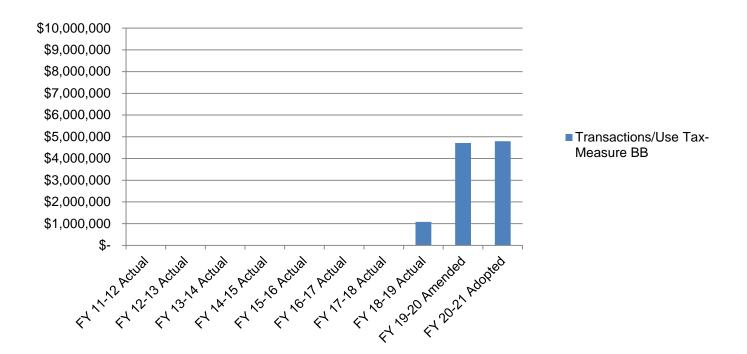
Transaction and Use Tax accounts for \$4.8 million or 14% of Fiscal Year 2020-21 General Fund revenues which results in an \$85,500 increase compared to the Amended Fiscal Year 2019-20 Budget. Collectively with sales and use tax, it represents Seal Beach's second largest revenue source for the General Fund. This revenue source was created by the voters in November 2018, when the residents of Seal Beach passed a 1% Transactions and Use, commonly known as Measure BB. With the passage of the ballot measure the City now receives an additional 1% tax collected on transactions that originate in the City of Seal Beach.

The Transaction and Use Tax has been used to support City services since it was first levied. The schedule below shows the detailed use of these funds.

Revenues:	Amended Budget FY 2019-20 \$ 4,603,000	Adopted Budget FY 2020-21 \$ 4,798,000
Appropriations:		
Personnel (5 Officers)	(874,000)	(933,500)
Management Analyst (PD - Reclass)	(56,600)	(61,900)
Fire Services	(302,800)	(596,900)
PD Information Technology (CIP BG2005)	(820,000)	-
Lifeguard Headquarters and Tower (CIP)	(160,000)	-
Police Department	(727,000)	(909,300)
Vehicles (Police Department)	(209,800)	-
Marine Safety Department	(168,900)	(108,800)
IT Services Citywide (CIP BG2002)	(208,700)	-
Staffing: (CD Dir., Exec. Asst., Mgmt Analyst, Mech., and Maint. Srvc Sup.)	(546,100)	(576,800)
Maintaining Essential Services		
Street Sweeping Contract	-	(50,000)
Landscaping Contract	-	(270,000)
City Facility Maintenance	-	(295,000)
Tree Trimming	(100,000)	(185,000)
Pressure Washing	(60,000)	(120,000)
Park Maintenance	-	(190,000)
CDBG Consultant	-	(34,000)
Senior Transportation Program	-	(168,800)
IT Projects		(283,080)
Total Appropriations	\$ (4,233,900)	\$ (4,783,080)
Estimated Surplus	\$ 369,100	\$ 14,920

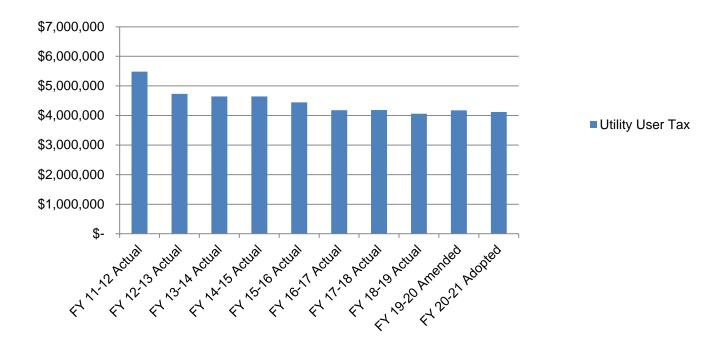
TRANSACTION AND USE TAX

<u>Budget Assumptions</u> – Estimated revenues for Transaction and Use Tax for Fiscal Year 2019-20 and projections for Fiscal Year 2020-21 were based on information prepared by Hinderliter, de Llamas and Associates (HdL), a consulting firm that specializes in sales and use tax analysis conducted using sales tax information provided to them by the California Department of Tax and Fee Administration (CDTFA). Based on the analysis performed by HdL, the Transaction and Use Tax is not expected to be impacted by COVID-19 in the same way that the Sales and Use Tax is because of how it is levied at the point of sale.



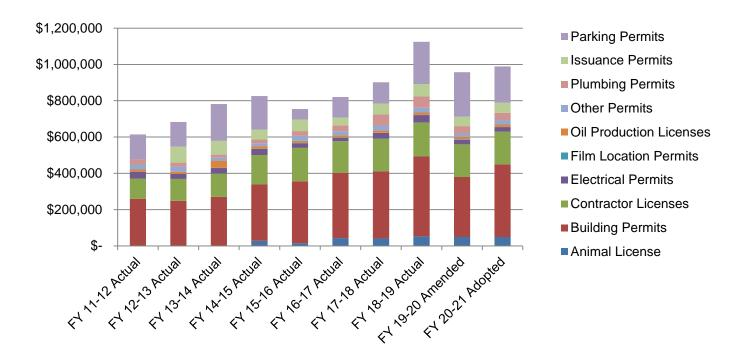
Utility Users Tax (UUT) accounts for \$4.1 million or 11.9% of Fiscal Year 2020-21 Budget. It represents Seal Beach's third largest revenue source for the General Fund. The Utility Users Tax rate is charged to customers of electric, natural gas, and telecommunications companies to raise revenue for general governmental purposes of the City. The Utility Users Tax rate, which was lowered by the voters in 2014, is currently 10% of the customer's applicable monthly charges. Beginning in January 2016 retailers that sell pre-paid wireless plans were required to collect the UUT at the point of sale. The rate for pre-paid wireless is capped at 9%. The utility companies collect the taxes and remit them to the City.

<u>Budget Assumptions</u> – The chart below illustrates the Utility Users Tax revenues continue to be a relatively stable and predictable revenue source. The City has a senior citizen exemption program for the Utility Users Tax. For the current fiscal year the revenue is expected to have a minimal decrease from the prior fiscal year.



Licenses and Permits account for \$988,700 or 2.8% of Fiscal Year 2020-21 General Fund revenues which results in an increase of \$316,000 compared to Amended Fiscal Year 2019-20 Budget. Licenses and permits are issued for either regulatory or cost recover purposes, to applicants who conduct business activities within the City. Majority categories are building permits, contractor licenses, and parking permits.

<u>Budget Assumptions</u> – The chart below illustrates the Licenses and Permits for Amended Fiscal Year 2019-20 Budget decrease significantly compared to the Fiscal Year 2018-19 Actual Revenue receipts. The City is expecting a slight increase in revenues for Fiscal Year 2020-21 projections due to increase of building permits but offset by a slight decrease of parking permits.



FRANCHISE FEES

Franchise fees are imposed on various public utilities and account for \$1.1 million or 3.1% of Fiscal Year 2020-21 General Fund revenues which results in a slight increase of \$360,000 compared to the Amended Fiscal Year 2019-20 Budget. The franchise grants the public utilities the right to use public property for system infrastructure such as lines and pipes. It also grants exclusive rights to provide cable television within the City.

TRANSIENT OCCUPANCY TAX

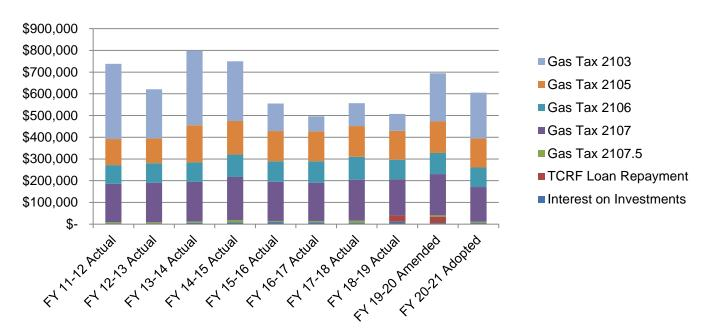
Transient Occupancy Tax (TOT) (i.e. Hotel Bed Tax) accounts for \$1.0 million or 2.9% of Fiscal Year 2020-21 General Fund revenues which results in a decrease of \$580,000 compared to Amended Fiscal Year 2019-20 Budget. The approved rate for Transient Occupancy Tax is 12% and over the last several years this source of revenue has recovered and stabilized. However, in Fiscal Year 2020-21, there is an expected decline due to the economic impacts of COVID-19.

CHARGES FOR SERVICES

Charges for Services account for \$2.9 million or 8.4% of Fiscal Year 2020-21 General Fund revenues which results in a decrease of \$185,000 compared to the Amended Fiscal Year 2019-20 Budget. Charges for services are used to recover costs of programs for specific end users. Programs provided through Community Services are typically subsidized by the General Fund to encourage participation.

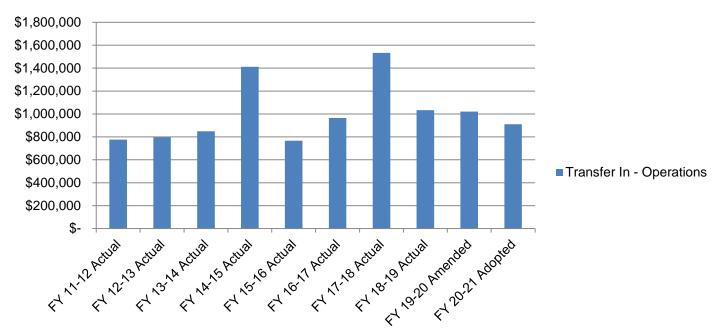
STATE GAS TAX

The State of California collects 41.7¢ per gallon as of November 1, 2018 for vehicle fuel which is allocated to the State, Counties and Cities. The City allocation is distributed based on population. The Road Repair and Accountability Act of 2017 created the Road Maintenance and Rehabilitation Program (RMRA) to address deferred maintenance on highways, local streets and roadway systems. The program is funded by a per-gallon motor fuel excise taxes that is adjusted annually for inflation.



TIDELANDS BEACH FUND - TRANSFER IN - GENERAL FUND SUBSIDY

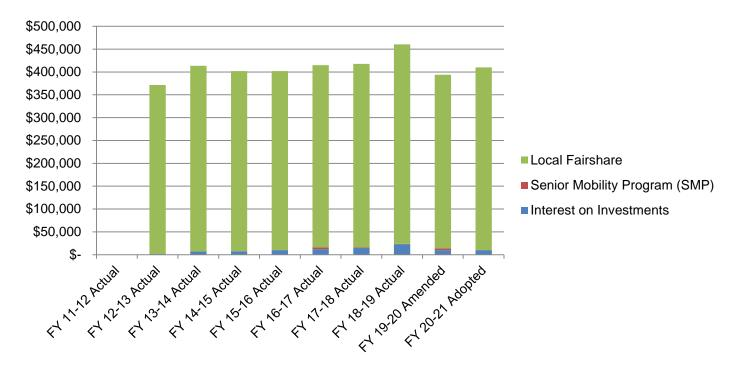
The Tidelands Beach Fund is required by the State of California and is used to account for all revenues derived from beach and pier operations in the City. Typically, the revenues generated at the beach and pier, such as beach parking revenues, and property rental do not fully cover the cost of operations. As a result, the Tidelands Beach Fund is generally subsidized by the General Fund as illustrated in the following graph.



MEASURE M2

The Measure M "Local Turnback" revenues are part of the ½ cent sales tax increase approved by voters November 6, 1990 which would provide transportation funding through 2011. In November 2006, voters approved the continuation of the ½ cent sales tax through 2041. These funds can only be expended on street and highway improvements. The allocation of the ½ cent sales tax is based on the City's population and on the City's "Maintenance of Effort" and/or the minimum amount of General Fund funds expended on street and sidewalk maintenance. Each year the City must file a "Maintenance of Effort" report with the Orange County Transportation Authority (OCTA). The report itemizes the estimated expenses the City will spend with General Fund dollars on streets, storm drains and sidewalk repairs that include supplies, and salaries and benefits, and compares that figure with the County's benchmark figure of minimum expenditures for street maintenance. The City's "Maintenance of Effort" benchmark figure is \$551,208. Failure to reach the \$551,208 will affect the amount of Measure M2 - Local Fairshare and Gas Tax revenues the City receives.

The City anticipates receipt of \$400,000 from Measure M2 – Local Fairshare revenues for Fiscal Year 2020-21.



WATER REVENUES

The City's Water Rate Schedule is tiered and based on consumption and meter size. Revenues for the Water Operations Fund are projected to be \$3.3 million, excluding transfers in, for Fiscal Year 2020-21. Water Capital Fund revenues are projected to be \$1.4 million.

SEWER REVENUES

The Sewer Fees are also tiered. Revenues for the Sewer Operations Fund are projected to be \$739,000, excluding transfer in, for Fiscal Year 2020-21. Sewer Capital Fund revenues are projected to be \$1.9 million.

BY DEPARTMENT/BY CATEGORY (INCLUDES CIP) - ALL FUNDS

City Council Personnel Services \$ 33,754 \$ 33,300 \$ 33,300 \$ 33,300 \$ 33,300 \$ 33,300 \$ 33,300 \$ 33,300 \$ 33,300 \$ 33,300 \$ 33,300 \$ 33,300 \$ 33,300 \$ 33,300 \$ 33,300 \$ 33,300 \$ 33,300 \$ 34,000 \$ 4,000 \$ 4,000 \$ 4,000 \$ 4,000 \$ 668,100 \$ 127,300 \$ 668,100 \$ 268,100 \$ 868,10	Department/Category		Actual FY 2018-19		Amended Budget FY 2019-20		Estimated Actual FY 2019-20		Adopted Budget Y 2020-21
Personnel Services		•	1 1 2010 10		1 1 2013-20		1 2010 20		1 2020 21
Maintenance and Operations Capital Outlay 57,560 149,300 132,500 94,000 Total City Council 91,314 182,600 \$ 165,800 \$ 127,300 City Manager Personnel Services \$ 669,974 795,600 \$ 668,100 \$ 868,100 Maintenance and Operations 3,726,462 4,275,800 3,913,000 4,236,800 Capital Outlay	· ·	\$	33.754	\$	33.300	\$	33.300	\$	33.300
City Manager Personnel Services \$ 669,974 \$ 795,600 \$ 668,100 \$ 868,100 Maintenance and Operations Capital Outlay \$ 669,974 \$ 795,600 \$ 668,100 \$ 868,100 Total City Manager \$ 4,396,432 \$ 5,071,400 \$ 4,581,100 \$ 5,104,900 City Clerk Personnel Services \$ 280,855 \$ 275,900 \$ 256,600 \$ 285,800 Maintenance and Operations \$ 95,599 40,100 33,000 31,100 Capital Outlay \$ 376,454 \$ 316,000 \$ 289,600 \$ 316,900 City Attorney Personnel Services \$ 280,855 \$ 275,900 \$ 289,600 \$ 285,800 Maintenance and Operations \$ 376,454 \$ 316,000 \$ 330,00 311,00 City Attorney Personnel Services \$ -	Maintenance and Operations	¥		*		*		*	
City Manager Personnel Services \$669,974 \$795,600 \$668,100 \$868,100 Maintenance and Operations 3,726,462 4,275,800 3,913,000 4,236,800 Capital Outlay	•		-		-		-		
Personnel Services \$ 669,974 \$ 795,600 \$ 668,100 \$ 868,100 Maintenance and Operations 3,726,462 4,275,800 3,913,000 4,236,800 Capital Outlay - - - - Total City Manager \$ 4,396,436 \$ 5,071,400 \$ 4,581,100 \$ 5,104,900 City Clerk Personnel Services \$ 280,855 \$ 275,900 \$ 256,600 \$ 285,800 Maintenance and Operations 95,599 40,100 33,000 31,100 Capital Outlay - - - - - - Total City Clerk \$ 376,454 \$ 316,000 \$ 389,600 \$ 316,000 City Attorney Personnel Services \$ - <t< td=""><td>Total City Council</td><td><u>\$</u></td><td>91,314</td><td>\$</td><td>182,600</td><td>\$</td><td>165,800</td><td>\$</td><td>127,300</td></t<>	Total City Council	<u>\$</u>	91,314	\$	182,600	\$	165,800	\$	127,300
Maintenance and Operations Capital Outlay 3,726,462 4,275,800 3,913,000 4,236,800 Total City Manager \$4,396,436 \$5,071,400 \$4,581,100 \$5,104,900 City Clerk Personnel Services \$280,855 \$275,900 \$256,600 \$285,800 Maintenance and Operations \$95,599 40,100 33,000 31,100 Capital Outlay \$376,454 \$316,000 \$289,600 \$316,900 City Altorney Personnel Services \$1,231,000 \$289,600 \$362,000	· · ·								
Capital Outlay		\$	•	\$		\$		\$	
City Clerk Semantial Services \$280,855 \$275,900 \$256,600 \$285,800 Maintenance and Operations Capital Outlay \$95,599 40,100 33,000 31,100 City Attorney \$376,454 \$316,000 \$289,600 \$316,900 City Attorney \$376,454 \$316,000 \$289,600 \$316,900 City Attorney \$376,454 \$316,000 \$289,600 \$316,900 City Attorney \$376,454 \$316,000 \$289,600 \$369,000 Personnel Services \$471,702 \$492,000 362,000 \$436,000 Capital Outlay \$471,702 \$492,000 362,000 \$436,000 Finance \$613,954 \$675,200 \$632,400 \$673,200 Maintenance and Operations \$134,655 \$169,300 \$146,500 \$167,500 Capital Outlay \$748,609 \$844,500 \$778,900 \$840,700 Non-Departmental* Personnel Services \$875,577 \$858,600 \$859,656 \$866,900 Maintenance and Operations	·		3,726,462		4,275,800		3,913,000		4,236,800
City Clerk Personnel Services \$ 280,855 \$ 275,900 \$ 256,600 \$ 285,800 Maintenance and Operations 95,599 40,100 33,000 31,100 Capital Outlay - - - - - - Total City Clerk \$ 376,454 \$ 316,000 \$ 289,600 \$ 316,900 City Attorney Personnel Services \$ - \$ - \$ - \$ - Maintenance and Operations 471,702 492,000 362,000 436,000 Capital Outlay - - - - - - Total City Attorney \$ 471,702 492,000 362,000 436,000 436,000 Capital Outlay -	Capital Outlay		-		-		-		
Personnel Services \$280,855 \$275,900 \$256,600 \$285,800 Maintenance and Operations 95,599 40,100 33,000 31,100 Capital Outlay - - - - - - Total City Clerk \$376,454 \$316,000 \$289,600 \$316,900 City Attorney Personnel Services \$- \$- \$- \$- \$- Maintenance and Operations 471,702 492,000 362,000 436,000 Capital Outlay \$- \$- \$- \$- \$- Total City Attorney \$471,702 \$492,000 362,000 \$436,000 Finance \$-	Total City Manager	\$	4,396,436	\$	5,071,400	\$	4,581,100	\$	5,104,900
Maintenance and Operations 95,599 40,100 33,000 31,100 Capital Outlay -	City Clerk								
Capital Outlay -		\$,	\$		\$	256,600	\$	285,800
City Attorney \$376,454 \$316,000 \$289,600 \$316,900 Personnel Services \$ - \$ - \$ - \$ - \$ - \$ - \$ - \$ - \$ - \$ -	•		95,599		40,100		33,000		31,100
City Attorney Personnel Services \$ - \$ - \$ - \$ - \$ - \$ - \$ - \$ - \$ - \$ -	Capital Outlay		-		-		-		
Personnel Services	Total City Clerk	\$	376,454	\$	316,000	\$	289,600	\$	316,900
Maintenance and Operations Capital Outlay 471,702 492,000 362,000 436,000 Total City Attorney \$471,702 492,000 362,000 \$436,000 Finance Personnel Services \$613,954 675,200 632,400 673,200 Maintenance and Operations 134,655 169,300 146,500 167,500 Capital Outlay 748,609 844,500 778,900 840,700 Non-Departmental* 875,577 858,600 859,656 886,900 Maintenance and Operations 11,438,229 8,029,400 5,916,000 6,329,300 Capital Outlay 12,313,806 8,888,000 6,775,656 7,216,200 Police Personnel Services 9,881,304 \$11,286,600 \$10,735,800 \$11,548,900 Maintenance and Operations 3,070,270 2,143,800 2,061,200 2,177,400 Capital Outlay 7,500 12,500 12,600 7,500	City Attorney								
Capital Outlay -	Personnel Services	\$	-	\$	-	\$	-	\$	-
Finance \$ 471,702 \$ 492,000 \$ 362,000 \$ 436,000 Personnel Services \$ 613,954 \$ 675,200 \$ 632,400 \$ 673,200 Maintenance and Operations 134,655 169,300 146,500 167,500 Capital Outlay	Maintenance and Operations		471,702		492,000		362,000		436,000
Finance Personnel Services \$ 613,954 \$ 675,200 \$ 632,400 \$ 673,200 Maintenance and Operations 134,655 169,300 146,500 167,500 Capital Outlay - - - - - - Total Finance \$ 748,609 \$ 844,500 \$ 778,900 \$ 840,700 \$ 840,700 Non-Departmental* Personnel Services \$ 875,577 \$ 858,600 \$ 859,656 \$ 886,900 Maintenance and Operations 11,438,229 8,029,400 5,916,000 6,329,300 Capital Outlay - - - - - - Total Non-Departmental \$ 12,313,806 \$ 8,888,000 \$ 6,775,656 \$ 7,216,200 Personnel Services \$ 9,881,304 \$ 11,286,600 \$ 10,735,800 \$ 11,548,900 Maintenance and Operations 3,070,270 2,143,800 2,061,200 2,177,400 Capital Outlay 7,500 12,500 12,600 7,500	Capital Outlay		-		-		-		=_
Personnel Services \$ 613,954 \$ 675,200 \$ 632,400 \$ 673,200 Maintenance and Operations 134,655 169,300 146,500 167,500 Capital Outlay - - - - - - Total Finance \$ 748,609 \$ 844,500 \$ 778,900 \$ 840,700 Non-Departmental* ** <td< td=""><td>Total City Attorney</td><td>\$</td><td>471,702</td><td>\$</td><td>492,000</td><td>\$</td><td>362,000</td><td>\$</td><td>436,000</td></td<>	Total City Attorney	\$	471,702	\$	492,000	\$	362,000	\$	436,000
Maintenance and Operations 134,655 169,300 146,500 167,500 Capital Outlay - <td>Finance</td> <td></td> <td></td> <td></td> <td></td> <td></td> <td></td> <td></td> <td></td>	Finance								
Capital Outlay -	Personnel Services	\$	613,954	\$	675,200	\$	632,400	\$	673,200
Non-Departmental* \$ 748,609 \$ 844,500 \$ 778,900 \$ 840,700 Non-Departmental* Personnel Services \$ 875,577 \$ 858,600 \$ 859,656 \$ 886,900 Maintenance and Operations 11,438,229 8,029,400 5,916,000 6,329,300 Capital Outlay	•		134,655		169,300		146,500		167,500
Non-Departmental* Personnel Services \$ 875,577 \$ 858,600 \$ 859,656 \$ 886,900 Maintenance and Operations 11,438,229 8,029,400 5,916,000 6,329,300 Capital Outlay - - - - - - Total Non-Departmental \$ 12,313,806 \$ 8,888,000 \$ 6,775,656 \$ 7,216,200 Police Personnel Services \$ 9,881,304 \$ 11,286,600 \$ 10,735,800 \$ 11,548,900 Maintenance and Operations 3,070,270 2,143,800 2,061,200 2,177,400 Capital Outlay 7,500 12,500 12,600 7,500	Capital Outlay				-		-		
Personnel Services \$ 875,577 \$ 858,600 \$ 859,656 \$ 886,900 Maintenance and Operations 11,438,229 8,029,400 5,916,000 6,329,300 Capital Outlay - - - - - - Total Non-Departmental \$ 12,313,806 \$ 8,888,000 \$ 6,775,656 \$ 7,216,200 Police Personnel Services \$ 9,881,304 \$ 11,286,600 \$ 10,735,800 \$ 11,548,900 Maintenance and Operations 3,070,270 2,143,800 2,061,200 2,177,400 Capital Outlay 7,500 12,500 12,600 7,500	Total Finance	\$	748,609	\$	844,500	\$	778,900	\$	840,700
Maintenance and Operations Capital Outlay 11,438,229 8,029,400 5,916,000 6,329,300 Total Non-Departmental \$ 12,313,806 \$ 8,888,000 \$ 6,775,656 \$ 7,216,200 Police Personnel Services \$ 9,881,304 \$ 11,286,600 \$ 10,735,800 \$ 11,548,900 Maintenance and Operations 3,070,270 2,143,800 2,061,200 2,177,400 Capital Outlay 7,500 12,500 12,600 7,500	Non-Departmental*								
Capital Outlay -	Personnel Services	\$	875,577	\$	858,600	\$	859,656	\$	886,900
Police \$ 9,881,304 \$ 11,286,600 \$ 10,735,800 \$ 11,548,900 Maintenance and Operations Capital Outlay 3,070,270 2,143,800 2,061,200 2,177,400 7,500 12,500 12,600 7,500	•		11,438,229		8,029,400		5,916,000		6,329,300
Police Personnel Services \$ 9,881,304 \$ 11,286,600 \$ 10,735,800 \$ 11,548,900 Maintenance and Operations 3,070,270 2,143,800 2,061,200 2,177,400 Capital Outlay 7,500 12,500 12,600 7,500	Capital Outlay		-		-		-		
Personnel Services \$ 9,881,304 \$ 11,286,600 \$ 10,735,800 \$ 11,548,900 Maintenance and Operations 3,070,270 2,143,800 2,061,200 2,177,400 Capital Outlay 7,500 12,500 12,600 7,500	Total Non-Departmental	\$	12,313,806	\$	8,888,000	\$	6,775,656	\$	7,216,200
Maintenance and Operations 3,070,270 2,143,800 2,061,200 2,177,400 Capital Outlay 7,500 12,500 12,600 7,500	Police								
Capital Outlay 7,500 12,500 12,600 7,500	Personnel Services	\$		\$	11,286,600	\$	10,735,800	\$	11,548,900
	•				2,143,800				2,177,400
Total Police \$ 12,959,074 \$ 13,442,900 \$ 12,809,600 \$ 13,733,800	Capital Outlay				12,500		12,600		7,500
	Total Police	\$	12,959,074	\$	13,442,900	\$	12,809,600	\$	13,733,800

BY DEPARTMENT/BY CATEGORY (INCLUDES CIP) - ALL FUNDS

Department/Category	Amended Actual Budget FY 2018-19 FY 2019-20		Estimated Actual FY 2019-20		ı	Adopted Budget FY 2020-21	
Fire Services Personnel Services Maintenance and Operations Capital Outlay	\$	328,738 5,967,894	\$ 322,000 6,259,900	\$	322,000 6,259,900	\$	354,500 6,493,900 -
Total Fire Services	\$	6,296,632	\$ 6,581,900	\$	6,581,900	\$	6,848,400
Community Development Personnel Services Maintenance and Operations Capital Outlay	\$	574,823 644,378 -	\$ 1,029,000 651,300 -	\$	639,700 596,300	\$	1,089,500 1,062,603
Total Community Development	\$	1,219,201	\$ 1,680,300	\$	1,236,000	\$	2,152,103
Public Works Personnel Services Maintenance and Operations Capital Outlay	\$	3,511,078 8,576,603 8,649,830	\$ 4,245,400 8,451,100 15,973,400	\$	3,972,500 13,675,736 7,650,300	\$	4,308,100 11,015,400 8,063,000
Total Public Works	\$	20,737,511	\$ 28,669,900	\$	25,298,536	\$	23,386,500
Community Services Personnel Services Maintenance and Operations Capital Outlay	\$	406,538 883,728 -	\$ 429,200 1,048,900 -	\$	354,800 762,300 -	\$	458,000 870,300 -
Total Community Services	\$	1,290,266	\$ 1,478,100	\$	1,117,100	\$	1,328,300
Marine Safety Personnel Services Maintenance and Operations Capital Outlay Total Marine Safety	\$	1,397,396 243,932 346,799 1,988,127	\$ 1,474,000 308,800 57,000 1,839,800	\$	1,388,800 247,800 57,000 1,693,600	\$	1,554,900 206,200 - 1,761,100
TOTAL APPROPRIATIONS - ALL FUDNS Personnel Services Maintenance and Operations Capital Outlay TOTAL APPROPRIATIONS - ALL FUNDS	\$	18,573,991 35,311,012 9,004,129 62,889,132	21,424,800 32,019,700 16,042,900 69,487,400		19,863,656 34,106,236 7,719,900 61,689,792		22,061,200 33,120,503 8,070,500 63,252,203

^{*}For purposes of this schedule, Special Assessment Districts and Successor Agency has been included in Non-Departmental

BY DEPARTMENT/BY FUND (INCLUDES CIP)

Fund	City Council	City Manager	City Clerk	City Attorney	Finance	Non- Departmental
GENERAL FUND						
General Fund - 001	\$ 127,300	\$4,797,800	\$ 316,900	\$ 436,000	\$ 840,700	\$ 5,725,400
SPECIAL REVENUE FUNDS						
Street Lighting Assessment District- 002	-	-	-	-	-	-
Special Projects - 004	-	-	-	-	-	-
Waste Management Act - 005	-	307,100	-	-	-	-
Supplemental Law Enforcement - 009	-	-	-	-	-	-
Detention Center - 010	-	-	-	-	-	-
State Asset Forfeiture - 011	-	-	-	-	-	-
Air Quality Improvement - 012	-	-	-	-	-	-
Federal Asset Forfeiture - 013	-	-	-	-	-	-
Park Improvement - 016	-	-	-	-	-	-
Tidelands - 034	-	-	-	-	-	-
SB1 RMRA - 039	-	-	-	-	-	=
Gas Tax - 040	-	-	-	-	-	-
Measure M2 - 042	-	-	-	-	-	-
Trust and Agency -046	-	-	-	-	-	-
Parking In-Lieu - 048	_	_	_	_	_	-
Traffic Impact - 049	_	_	_	_	_	-
Seal Beach Cable - 050	_	_	_	-	-	75,000
Community Dev. Block Grant - 072	-	-	-	-	-	-
Police Grants - 075	_	_	_	_	_	-
Citywide Grants - 080	_	_	_	-	_	-
CARES Act - 081	_	_	_	_	-	-
DEBT SERVICE FUNDS						
Pension Obligation Debt Service - 027	-	-	-	-	-	-
Fire Station Debt Service - 028	-	-	-	-	-	-
CAPITAL PROJECT						
Capital Improvement Projects - 045	_	_	_	_	_	_
PROPRIETARY FUND						
Water Operations - 017	-	-	-	-	-	-
Water Capital Improvement - 019	-	-	-	-	-	-
Sewer Operations - 043	-	-	-	-	-	-
Sewer Capital Improvement - 044	-	-	-	-	-	-
INTERNAL SERVICE FUND						
Vehicle Replacement - 021	_	-	-	-	-	-
·						
SPECIAL ASSESSMENT DISTRICTS						
CFD Landscape Maint. Dist. 2002-01 - 201	-	-	-	-	-	134,400
CFD Heron Pointe - Refund 2015 - 206	-	-	-	-	-	294,500
CFD Pacific Gateway - Refund 2016 -207	-	-	-	-	-	604,200
CFD Heron Pointe - 2015 Admin Exp - 208	-	-	-	-	-	19,100
CFD Pacific Gtwy - 2016 Land/Admin - 209	-	-	-	-	-	135,400
SUCCESSOR AGENCY						
Retirement Fund - Debt Service - 302	-	-	_	-	-	192,500
Retirement Obligation - 304						35,700
TOTAL ALL FUNDS	\$ 127,300	\$5,104,900	\$ 316,900	\$ 436,000	\$ 840,700	
			,	·	,	

^{*}For purposes of this schedule, Special Assessment Districts and Successor Agency has been included in Non-Departmental

Police	Fire	Community Development	Public Works	Community Services	Marine Safety	Capital Improvement Project	Total
\$ 12,974,400	\$ 6,372,800	\$ 1,345,800	\$ 3,424,400	\$ 1,256,300	\$ 190,500	\$ -	\$ 37,808,300
-	-	-	211,800	-	-	-	211,800
73,700	-	63,500	311,000	-	500	-	448,700
· -	-	-	-	-	-	-	307,100
129,100	-	-	-	-	-	-	129,100
20,000	-	-	-	-	-	-	20,000
2,900	-	-	-	-	-	-	2,900
-	-	-	31,000	-	-	-	31,000
212,000	-	-	-	-	-	-	212,000
-	-	-	-	-	-	-	-
-	-	-	740,000	72,000	1,570,100	-	2,382,100
-	-	-	-	-,555	,=:=,:==	400,000	400,000
-	-	-	31,800	-	-	670,000	701,800
-	-	-	-	-	-	500,000	500,000
-	-	-	-	-	-	-	-
-	-	-	-	-	-	-	-
-	-	-	-	-	-	-	-
_	-	-	-	-	-	-	75,000
-	-	180,000	-	-	-	-	180,000
321,700	-	-	-	-	-	-	321,700
-	-	-	-	-	-	1,305,000	1,305,000
-	-	562,803	_	-	_	-	562,803
_	-	· -	-	-	-	-	-
-	475,600	-	-	-	-	-	475,600
-	-	-	-	-	-	1,928,000	1,928,000
-	-	-	5,337,600	-	-	-	5,337,600
-	-	-	2,149,900	-	-	2,710,000	4,859,900
-	-	-	1,641,200	-	-		1,641,200
-	-	-	1,444,800	-	-	550,000	1,994,800
-	-	-	-	-	-	-	-
-	-	-	-	-	-	-	134,400
_	_	_	_	_	-	-	294,500
-	-	-	-	-	-	-	604,200
_	_	_	_	_	_	_	19,100
-	-	-	-	-	-	-	135,400
-	-	-	-	_	-		192,500
-	-	-	-	-	-	-	35,700
\$ 13,733,800	\$ 6,848,400	\$ 2,152,103	\$ 15,323,500	\$ 1,328,300	\$1,761,100	\$ 8,063,000	\$ 63,252,203

BY ACCOUNT (INCLUDES CIP)

	Account	Actual	Amended Budget	Estimated Actual	Adopted Budget
Description	Number	FY 2018-19	FY 2019-20	FY 2019-20	FY 2020-21
PERSONNEL SERVICES	Hamber	1 1 2010 10	1 1 2010 20	1 1 2010 20	1 1 2020 21
Full-time Salaries	40001	\$ 9,506,683	\$ 11,323,500	\$ 10,314,400	\$ 11,508,300
Special Pay	40002	18,958	16,000	15,200	11,000
Over-Time PT	40002	15,022	18,000	19,900	21,500
Over-Time	40003	753,985	814,900	721,600	888,200
Part-time	40004	1,413,020	1,335,300	1,198,100	1,275,300
Holiday Pay	40005	266,124	347,900	237,500	329,200
Junior Lifeguard Salaries	40006	72,411	93,000	93,000	98,600
Tuition Reimbursement	40007	30,705	27,500	20,900	31,500
Auto Allowance	40008	6,000	6,000	7,100	6,000
Cell Phone Allowance	40009	24,602	24,600	25,200	23,600
Deferred Compensation-Cafeteria	40010	47,519	, -	, -	· -
Deferred Compensation	40011	116,375	139,900	119,700	141,900
PERS Retirement	40012	3,353,883	4,219,400	4,039,594	4,445,000
PARS Retirement	40013	17,140	18,600	15,900	18,000
Medical Insurance	40014	1,937,649	2,207,100	1,958,400	2,258,800
AFLAC Insurance-Cafeteria	40015	8,444	9,000	13,700	15,500
Medicare Insurance	40017	184,065	212,200	193,527	217,400
Life and Disability	40018	84,394	93,500	82,800	95,200
FICA	40019	293	100	100	100
Uniform Allowance	40020	44,425	48,600	48,800	50,400
Annual Education	40021	131,494	137,400	141,500	157,200
Flexible Spending - Cafeteria	40022	5,890	3,100	7,900	9,400
Cafeteria Taxable	40023	69,427	109,900	126,700	129,300
Comptime Buy/payout	40026	42,090	27,000	45,800	55,300
Vacation Buy/Payout	40027	263,151	116,300	262,500	178,000
Sick Payout	40028	111,466	-	46,700	-
Unemployment	40030	(125)	-	400	-
Health and Wellness Program	40032	4,627	6,300	18,435	20,000
Medical Waiver	40033	43,740	69,700	77,000	76,500
Retiree Health Savings	40034	534	-	11,300	-
TOTAL PERSONNEL SERVICES		18,573,991	21,424,800	19,863,656	22,061,200
MAINTENANCE AND OPERATIONS					
Office Supplies	40100	92,973	123,500	100,400	122,300
Council Discretionary - Dist. 1	40101	-	20,000	20,000	10,000
Council Discretionary - Dist. 2	40102	15,076	20,000	20,000	10,000
Council Discretionary - Dist. 3	40103	(532)	20,000	20,000	10,000
Council Discretionary - Dist. 4	40104	(002)	20,000	20,000	10,000
Council Discretionary - Dist. 5	40105	20,069	20,000	20,000	10,000
Public/Legal Notices	40200	4,029	10,200	3,500	4,500
Printing	40201	47,768	50,000	48,000	10,000
Memberships and Dues	40300	43,644	71,400	55,500	73,200
Training and Meetings	40400	87,318	185,000	95,800	175,200
Office and Technology Resources	40500	77,952	218,800	100,000	218,800
Bldg/Material/Supplies	40550	8,850	18,000	10,000	13,000
Marine Maintenance/Fuel Lifeguard	40600	13,761	16,000	16,000	16,000
	-	-,	2,220	2,220	-,3

BY ACCOUNT (INCLUDES CIP)

	Account	Actual	Amended Budget	Estimated Actual	Adopted Budget	
Description	Number	FY 2018-19	FY 2019-20	FY 2019-20	FY 2020-21	
MAINTENANCE AND OPERATIONS (C						
Equipment and Materials	40700	482,390	656,500	564,900	676,200	
Materials & Supplies Jr Lifeguard	40701	37,159	43,800	41,000	20,000	
Special Departmental	40800	409,384	436,000	455,300	442,900	
Street Sweeping	40801	114,976	171,000	155,000	180,000	
Special Exp Chamber of Comm	40802	5,800	6,000	5,800	6,000	
Prior Year Expense	40803	97,511	, -	200	, -	
Vehicles Leasing	40804	· -	800	-	800	
Special Departmental - Jr Lifeguard	40806	39,227	50,600	45,000	-	
Promotional	40900	8,000	8,000	8,000	8,000	
Depreciation	40900	1,882,814	, -	300,000	, -	
Bldg/Ground Materials	40950	13,454	23,300	13,500	19,400	
Telephone	41000	138,795	137,200	144,500	153,600	
Cable Television	41009	3,583	3,800	3,800	3,900	
Gas	41010	30,487	33,900	29,500	31,800	
Electricity	41020	625,510	611,100	604,700	617,200	
Citywide Special Projects	41500	187,361	513,100	165,600	448,700	
Rental/Lease Equip	42000	109,283	127,500	113,700	130,900	
Water Services	43750	19,113	23,000	21,000	23,000	
Contract Professional	44000	10,600,591	6,182,300	5,906,254	6,061,300	
Special Expense	44001	46,009	3,000	-	702,803	
Overhead	44050	378,500	378,500	378,500	378,500	
Intergovernmental	45000	2,897,705	9,125,900	8,852,400	9,397,400	
Low/Mod Housing 20% Set Aside	45050	180,000	-	-	-	
Housing Authority - Allowance Exp	45051	150,000	180,000	180,000	-	
West Comm	46000	832,496	862,600	862,600	863,000	
Transfer Out - CIP	47000	6,330,670	3,446,700	1,171,700	2,987,600	
Project/Admin. Allowance Exp	47001	27,596	, , , -	-	-	
Transfer Out - Operation	47002	3,928,349	3,499,400	9,022,682	4,482,000	
Transfer Out - Vehicle Replacement	47010	-	310,000	310,000	-	
Special Tax Transfer	47100	40,000	40,000	40,000	40,000	
Amortization	47600	12,070	12,100	12,100	, -	
Principal Payments	47888	2,119,905	1,109,900	1,109,900	1,515,600	
Extraordinary Gain/Loss	47889	3,788	-	-	-	
Interest Payments	47999	787,397	794,700	794,700	748,300	
Gen. Liab. Admn.	49500	812,966	1,055,700	1,069,800	1,077,100	
Property Insurance Premium	49501	282,869	290,200	292,900	300,000	
Work Comp Admn.	49600	792,644	598,200	540,000	685,500	
RWG - Monthly Retainer	49700	246,000	246,000	246,000	246,000	
RWG - Litigation Services	49710	4,248	115,000	22,800	115,000	
DRL - General Prosecution	49721	20,046	20,000	10,000	10,000	
RWG - Police Services	49730	-	-	-	5,000	
RWG - Other Attorney Services	49777	143,969	40,000	68,200	40,000	
RWG - Personnel Matters	49778	23,755	21,000	10,000	-	
RWG - Special Counsel	49779	· -	· <u>-</u>	· <u>-</u>	_	
LCW - Personnel Matters	49782	33,684	50,000	5,000	20,000	
TOTAL MAINTENANCE AND OPER		35,311,012	32,019,700	34,106,236	33,120,503	

BY ACCOUNT (INCLUDES CIP)

			Amended	Estimated	Adopted
	Account	Actual	Budget	Actual	Budget
Description	Number	FY 2018-19	FY 2019-20	FY 2019-20	FY 2020-21
CAPITAL OUTLAY					_
Furniture and Fixtures	48010	-	-	-	-
Vehicles	48075	199,497	457,300	457,400	7,500
Capital Projects	49605	8,804,632	15,585,600	7,262,500	8,063,000
TOTAL CAPITAL OUTLAY		9,004,129	16,042,900	7,719,900	8,070,500
TOTAL EXPENDITURES		\$ 62,889,132	\$ 69,487,400	\$ 61,689,792	\$ 63,252,203

TRANSFERS IN/OUT

	Account	Transfer	Transfer	
Fund Description	Number	In	Out	Purpose
Capital Improvement Project Fund	045-000-31500	\$ 1,059,600		Ongoing Capital Improvement Projects
Capital Improvement Project Fund	045-000-31500	1,928,000		FY 2020-21 Capital Improvement Program
General Fund	001-080-47000	-		Ongoing Capital Improvement Projects
General Fund	001-080-47000		1,928,000	FY 2020-21 Capital Improvement Program
	TOTAL:	2,987,600	2,987,600	-
CFD Heron Pointe - Fund	208-000-30300	15,000	_	Overhead and Admin Costs
CFD Heron Pointe 2002-01 Fund	206-460-47100	-	15,000	Overhead and Admin Costs
CFD Pacific Gateway Fund	209-480-30300	25,000	-	Overhead and Admin Costs
CFD Pacific Gateway Fund	207-470-47100		25,000	Overhead and Admin Costs
	TOTAL:	40,000	40,000	<u>-</u>
General Fund	001-000-31502	80,000		Overhead and Admin Costs
Gas Tax Fund	040-090-47002	-	,	Admin costs transfer to General Fund
CFD Landscape Fund	201-450-47002	-	•	Admin costs transfer to General Fund
CFD Heron Pointe - Fund	208-460-47002	-	•	Admin costs transfer to General Fund
CFD Pacific Gateway Fund	209-470-47002	-	•	Admin costs transfer to General Fund
CFD Pacific Gateway Fund	209-480-47002			_Admin costs transfer to General Fund
	TOTAL:	80,000	80,000	-
General Fund	001-080-47002	-	1,455,600	
Street Lighting District Fund	002-000-31502	70,100	-	Street Lighting District Debt Service
Fire Station Bond D/S Fund	028-000-31502	475,200	-	Fire Station Sebt Service
Tidelands Beach Fund	034-000-31502	910,300	-	_Tidelands Operations
	TOTAL:	1,455,600	1,455,600	_
Water Maint. & Operations Fund	017-000-31502	2,044,200	_	Operation cost transfer
Water Capital Improvement Fund	019-950-47002	-	2,044,200	Operation cost transfer
Sewer Maint. & Operations Fund	043-000-31502	902,200	-	Operation cost transfer
Sewer Capital Improvement Fund	044-975-47002		902,200	Operation cost transfer
	TOTAL:	2,946,400	2,946,400	-
TOTA	L (ALL FUNDS):	\$ 7,509,600	\$7,509,600	_



THIS PAGE INTENTIONALLY LEFT BLANK

BY ACCOUNT (GENERAL FUND ONLY)

	Account	Actual	•		Adopted Budget	
Description	Number	FY 2018-19	FY 2019-20	FY 2019-20	FY 2020-21	
PERSONNEL SERVICES						
Full-time Salaries	40001	\$ 7,172,367	\$ 8,606,000	\$ 7,807,000	\$ 8,776,300	
Special Pay	40002	18,450	15,000	14,700	10,000	
Over-Time PT	40002	809	500	3,600	500	
Over-Time	40003	411,515	364,000	375,900	368,000	
Part-time	40004	659,829	672,100	579,100	639,500	
Holiday Pay	40005	258,206	339,700	232,800	321,400	
Junior Lifeguard Salaries	40006	-	-	-	-	
Tuition Reimbursement	40007	25,785	21,500	14,100	20,500	
Auto Allowance	40008	4,073	3,900	5,000	3,900	
Cell Phone Allowance	40009	18,707	18,700	17,900	18,000	
Deferred Compensation-Cafeteria	40010	33,416	-	-	-	
Deferred Compensation	40011	65,980	82,700	67,900	86,400	
PERS Retirement	40012	2,869,175	3,486,000	3,331,300	3,724,600	
PARS Retirement	40013	7,170	8,800	6,500	8,400	
Medical Insurance	40014	1,646,313	1,820,600	1,639,300	1,849,500	
AFLAC Insurance-Cafeteria	40015	7,417	7,800	12,200	14,200	
Medicare Insurance	40017	131,976	152,500	139,100	156,700	
Life and Disability	40018	62,945	70,400	62,200	71,600	
FICA	40019	267	100	100	100	
Uniform Allowance	40020	43,425	47,600	47,800	49,400	
Annual Education	40021	127,686	132,900	137,000	152,700	
Flexible Spending - Cafeteria	40022	5,351	2,900	4,100	5,200	
Cafeteria Taxable	40023	52,761	79,900	92,900	95,900	
Comptime Buy/payout	40026	31,847	24,200	35,800	53,000	
Vacation Buy/Payout	40027	212,162	82,800	199,800	131,900	
Sick Payout	40028	107,171	-	40,700	-	
Unemployment	40030	(137)	-	200	-	
Health and Wellness Program	40032	2,495	3,500	11,000	11,900	
Medical Waiver	40033	31,623	50,500	59,000	72,700	
Retiree Health Savings	40034	427	-	7,900	-	
TOTAL PERSONNEL SERVICES		14,009,211	16,094,600	14,944,900	16,642,300	
MAINTENANCE AND OPERATIONS						
Office Supplies	40100	60,133	77,700	64,700	69,200	
Council Discretionary - Dist. 1	40101	-	20,000	20,000	10,000	
Council Discretionary - Dist. 2	40102	15,076	20,000	20,000	10,000	
Council Discretionary - Dist. 3	40103	(532)	20,000	20,000	10,000	
Council Discretionary - Dist. 4	40104	-	20,000	20,000	10,000	
Council Discretionary - Dist. 5	40105	20,069	20,000	20,000	10,000	
Public/Legal Notices	40200	4,029	10,200	3,500	4,500	

BY ACCOUNT (GENERAL FUND ONLY)

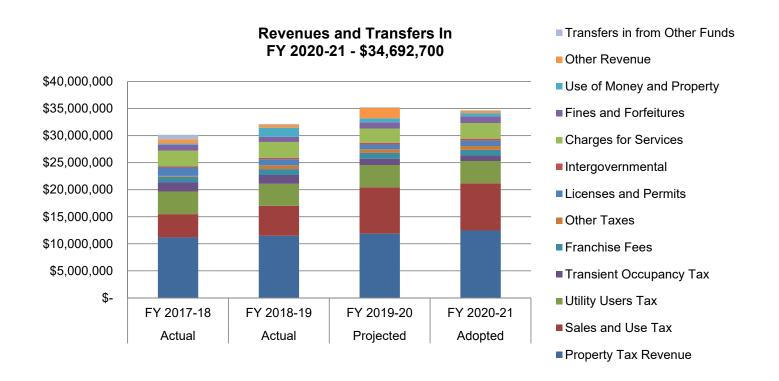
	Account	Actual	Amended Budget	Estimated Actual	Adopted Budget	
Description	Number	FY 2018-19	FY 2019-20	FY 2019-20	FY 2020-21	
MAINTENANCE AND OPERATIONS (•	47.700	50.000	40.000	40.000	
Printing	40201	47,768	50,000	48,000	10,000	
Memberships and Dues	40300	40,282	58,200	46,300	53,100	
Training and Meetings	40400	71,342	145,100	60,200	123,800	
Office and Technology Resources	40500	77,952	218,800	100,000	218,800	
Bldg/Material/Supplies	40550	8,850	18,000	10,000	13,000	
Marine Maintenance/Fuel Lifeguard	40600	-	-	-	-	
Equipment and Materials	40700	241,861	304,200	258,000	271,400	
Materials & Supplies Jr Lifeguard	40701	-	-	-	-	
Special Departmental	40800	354,132	392,100	341,900	349,400	
Street Sweeping	40801	114,976	171,000	155,000	180,000	
Special Exp Chamber of Comm	40802	5,800	6,000	5,800	6,000	
Prior Year Expense	40803	66,918	-	200	-	
Vehicles Leasing	40804	-	800	-	800	
Special Departmental - Jr Lifeguard	40806	-	-	-	-	
Promotional	40900	8,000	8,000	8,000	8,000	
Depreciation	40900	-	-	-	-	
Bldg/Ground Materials	40950	13,454	23,300	13,500	19,400	
Telephone	41000	107,489	101,600	115,500	118,000	
Cable Television	41009	3,583	3,800	3,800	3,900	
Gas	41010	24,813	28,400	24,500	25,800	
Electricity	41020	227,680	237,900	227,800	243,000	
Citywide Special Projects	41500	-	-	-	-	
Rental/Lease Equip	42000	109,283	127,500	113,700	130,900	
Contract Professional	44000	9,486,414	4,580,000	4,459,400	4,512,600	
Special Expense	44001	-	3,000	-	140,000	
Overhead	44050	-	-	-	-	
Intergovernmental	45000	591,580	6,426,700	6,432,800	6,710,300	
West Comm	46000	832,496	862,600	862,600	863,000	
Transfer Out - CIP	47000	6,345,434	3,416,700	1,166,100	2,987,600	
Transfer Out - Operation	47002	2,456,754	1,487,700	1,753,600	1,455,600	
Transfer Out - Vehicle Replacement	47010	-	-	-	-	
Principal Payments	47888	71,905	74,400	74,400	76,900	
Interest Payments	47999	19,906	17,400	17,400	14,900	
Gen. Liab. Admn.	49500	812,966	1,055,700	1,069,800	1,077,100	
Property Insurance Premium	49501	282,869	290,200	292,900	300,000	
Work Comp Admn.	49600	792,644	598,200	540,000	685,500	
RWG - Monthly Retainer	49700	246,000	246,000	246,000	246,000	
RWG - Litigation Services	49710	4,248	115,000	22,800	115,000	
DRL - General Prosecution	49721	20,046	20,000	10,000	10,000	
RWG - Police Services	49730	-	-	-	5,000	

BY ACCOUNT (GENERAL FUND ONLY)

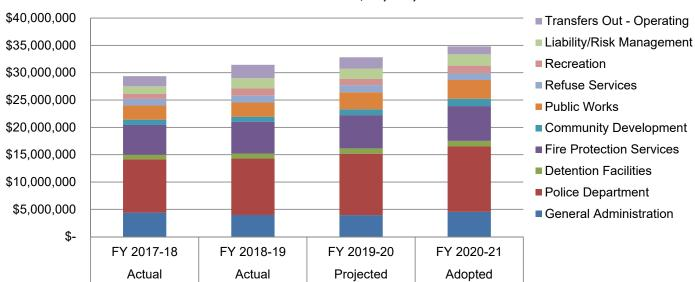
Description	Account Number	Actual FY 2018-19	Amended Budget FY 2019-20	Estimated Actual FY 2019-20	Adopted Budget FY 2020-21
MAINTENANCE AND OPERATIONS	(CONTINUED)				
RWG - Other Attorney Services	49777	143,969	40,000	68,200	40,000
RWG - Personnel Matters	49778	23,755	21,000	10,000	-
RWG - Special Counsel	49779	-	-	-	-
LCW - Personnel Matters	49782	33,684	50,000	5,000	20,000
TOTAL MAINTENANCE AND OP	ERATIONS	23,787,628	21,387,200	18,731,400	21,158,500
CAPITAL OUTLAY					
Furniture and Fixtures	48010	7,500	12,500	12,600	7,500
Vehicles	48075		310,000	310,000	-
TOTAL CAPITAL OUTLAY		7,500	322,500	322,600	7,500
TOTAL EXPENDITURES		\$ 37,804,339	\$ 37,804,300	\$ 33,998,900	\$ 37,808,300

SUMMARY OF REVENUES AND APPROPRIATIONS | FY 2020-2021

GENERAL FUND



Operating, Capital and Transfers Out FY 2020-21 - \$37,808,300



GENERAL FUND - FUND BALANCE

	Actual	Actual	Projected	Adopted
DEGENORING FUND DAY ANGELS S	FY 2017-18	FY 2018-19	FY 2019-20	FY 2020-21
BEGENNING FUND BALANCE, July 1	\$ 25,643,193	\$ 24,091,165	\$ 18,435,930	\$ 19,674,130
REVENUES				
Property Tax Revenue	11,180,196	11,481,534	11,880,900	12,453,700
Sales and Use Tax	4,303,619	5,546,264	8,567,700	8,728,000
Utility Users Tax	4,186,554	4,061,031	4,120,000	4,120,000
Transient Occupancy Tax	1,666,996	1,631,445	1,170,000	1,005,000
Franchise Fees	1,059,580	1,097,774	1,055,300	1,059,000
Other Taxes	163,277	686,186	675,300	714,000
Licenses and Permits	1,527,849	1,124,448	892,500	988,700
Intergovernmental	212,258	270,693	316,800	367,300
Charges for Services	2,920,717	2,933,959	2,635,400	2,898,400
Fines and Forfeitures	1,089,514	946,048	1,131,600	1,220,500
Use of Money and Property	254,200	1,672,559	743,400	593,400
Other Revenue Transfers in from Other Funds	761,938	566,062	1,918,600	464,700
	833,700	131,100	129,600	80,000
Total Revenues	30,160,398	32,149,103	35,237,100	34,692,700
EXPENDITURES				
Operating Expenditures	ф 4.400.000	ф 2.000.240	ф 2.04C 700	Ф 4.552.000
General Administration	\$ 4,409,209	\$ 3,980,319	\$ 3,946,700	\$ 4,553,800 11,961,200
Police Department Detention Facilities	9,737,687	10,323,915	11,241,700	
Fire Protection Services	854,136 5,445,108	916,259 5,787,879	968,500 6,090,700	1,013,200 6,372,800
Community Development	961,253	943,299	1,052,500	1,345,800
Public Works	2,611,161	2,605,868	3,129,200	3,424,400
Refuse Services	1,192,860	1,236,387	1,255,700	1,184,500
Recreation	893,642	1,319,746	1,181,500	1,446,800
Liability/Risk Management	1,417,901	1,888,479	1,902,700	2,062,600
Transfers Out - Operating	1,845,068	2,456,754	2,063,600	1,455,600
Total Operating Expenditures	29,368,025	31,458,905	32,832,800	34,820,700
	20,000,020	01,100,000	02,002,000	01,020,100
Capital Expenditures Transfers Out - Capital	2,344,401	6,345,433	1,166,100	2,987,600
·				
Total Capital Expenditures	2,344,401	6,345,433	1,166,100	2,987,600
Total Expenditures	31,712,426	37,804,338	33,998,900	37,808,300
Net Revenues (Expenditures)	\$ (1,552,028)	\$ (5,655,235)	\$ 1,238,200	\$ (3,115,600)
ENDING FUND BALANCE, June 30	\$ 24,091,165	\$ 18,435,930	\$ 19,674,130	\$ 16,558,530
CLASSIFICATIONS OF FUND BALANCE				
Assigned for:				
Fiscal Policy	\$ 7,589,839	\$ 7,638,498	\$ 8,208,200	\$ 6,964,140
College Park East Capital Projects	477,000	477,000	477,000	477,000
Pier Restaurant	-	-	-	1,447,800
Swimming Pool Capital Project	4,712,440	4,702,270	4,602,270	4,402,270
Economic Contingency	1,750,000	1,750,000	1,750,000	1,750,000
Street Improvement Projects	117,167	117,167	117,167	117,167
Buildings	57,450	43,250	18,300	18,300
Other	1,352,481	1,539,687	1,308,734	1,112,424
Total Assigned	16,056,377	16,267,872	16,481,671	16,289,101
Unassigned Fund Balance	8,034,788	2,168,058	3,192,459	269,429
TOTAL FUND BALANCE	\$ 24,091,165	\$ 18,435,930	\$ 19,674,130	\$ 16,558,530
Unassigned FB as a % of Total Operating Exp	27.4%	6.9%	9.7%	0.8%
Fiscal Policy Reserve as a % of Total Operating Exp	25.8%	24.3%	25.0%	20.0%

PERSONNEL SUMMARY

POSITION	Actual FY 2018-19	Amended Budget FY 2019-20	Estimated Actual FY 2019-20	Adopted Budget FY 2020-21
CITY COUNCIL	20.0			
Council Member	5.00	5.00	5.00	5.00
Total City Council	5.00	5.00	5.00	5.00
Total City Council	3.00	3.00	3.00	3.00
CITY MANAGER				
City Manager	1.00	1.00	1.00	1.00
Assistant City Manager	1.00	1.00	1.00	1.00
Executive Assistant	1.00	1.00	1.00	1.00
Management Analyst	1.00	1.00	1.00	2.00
Part-Time Employees (in FT equivalents)	-	0.73	0.73	-
Total City Manager	4.00	4.73	4.73	5.00
CITY CLERK				
City Clerk	1.00	1.00	1.00	1.00
Deputy City Clerk	1.00	1.00	1.00	1.00
Part-Time Employees (in FT equivalents)	0.50	0.73	0.73	0.75
, , , , , , , , , , , , , , , , , , , ,	2.50	2.73	2.73	2.75
Total City Clerk	2.50	2.13	2.13	2.75
FINANCE				
Director of Finance/City Treasurer	1.00	1.00	1.00	1.00
Accountant	1.00	1.00	1.00	1.00
Accounting Clerk	-	1.00	1.00	-
Accounting Technician	3.00	3.00	3.00	3.00
Finance Manager	1.00	1.00	1.00	1.00
Senior Account Technician	1.00	1.00	1.00	1.00
Part-Time Employees (in FT equivalents)	0.50	-	-	-
Total Finance Department	7.50	8.00	8.00	7.00
·				
POLICE				
Police Chief	1.00	1.00	1.00	1.00
Accounting Technician	1.00	1.00	1.00	1.00
Community Services Officer	1.00	1.00	1.00	1.00
Executive Assistant	1.00	1.00	1.00	1.00
Lead Community Services Officer	1.00	1.00	1.00	1.00
Management Analyst	-	-	-	1.00
Police Commander	2.00	2.00	2.00	2.00
Police Corporal	4.00	4.00	4.00	4.00
Police Officer	21.00	24.00	24.00	24.00
Police Records Supervisor	1.00	1.00	1.00	1.00
Police Sergeant	7.00	7.00	7.00	7.00
Senior Community Services Officer	11.00	11.00	11.00	10.00
Part-Time Employees (in FT equivalents)	4.54	6.85	6.85	6.02
Total Police Department	55.54	60.85	60.85	60.02

PERSONNEL SUMMARY

Director of Community Development	POSITION	Actual FY 2018-19	Amended Budget FY 2019-20	Estimated Actual FY 2019-20	Adopted Budget FY 2020-21
Assistant Planner	COMMUNITY DEVELOPMENT				
Building Official 1.00 1.00 1.00 1.00 Building Inspector 1.00 1.00 1.00 1.00 Code Enforcement Officer 1.00 1.00 1.00 1.00 Senior Building Technician 1.00 1.00 1.00 1.00 Senior Planner 1.00 1.00 1.00 1.00 Part-Time Employees (in FT equivalents) - - - - - Potal Community Development 7.00 7.00 7.00 7.00 7.00 PUBLIC WORKS Director of Public Works 1.00 1.00 1.00 1.00 Deputy Director of Public Works 1.00 1.00 1.00 1.00 Deputy Director of Public Works 1.00 1.00 1.00 1.00 Assistant Engineer 1.00 1.00 1.00 1.00 1.00 Assistant Engineer 1.00 1.00 1.00 1.00 1.00 Electrician 1.00 1.00 1.00 1.00 <td>Director of Community Development</td> <td>1.00</td> <td>1.00</td> <td>1.00</td> <td>1.00</td>	Director of Community Development	1.00	1.00	1.00	1.00
Building Inspector	Assistant Planner	1.00	1.00	1.00	1.00
Code Enforcement Officer 1.00 1.00 1.00 1.00 Senior Building Technician 1.00 1.00 1.00 1.00 Senior Planner 1.00 1.00 1.00 1.00 Part-Time Employees (in FT equivalents) - - - - Total Community Development 7.00 7.00 7.00 7.00 PUBLIC WORKS Director of Public Works 1.00 1.00 1.00 1.00 Deputy Director of Public Works 1.00 1.00 1.00 1.00 Deputy Director of Public Works 1.00 1.00 1.00 1.00 Assistant Engineer 1.00 1.00 1.00 1.00 Assistant Engineer 1.00 1.00 1.00 1.00 Ekecutive Assistant 2.00 2.00 2.00 2.00 Ekettrician 1.00 1.00 1.00 1.00 Ekettrician 1.00 1.00 1.00 1.00 Ekettrician 2.00 2.00<	Building Official		1.00	1.00	1.00
Senior Building Technician 1.00 1.00 1.00 1.00 Senior Planner 1.00 1.00 1.00 1.00 Part-Time Employees (in FT equivalents) - <td>Building Inspector</td> <td></td> <td></td> <td>1.00</td> <td>1.00</td>	Building Inspector			1.00	1.00
Senior Planner					
Part-Time Employees (in FT equivalents) Total Community Development T.00 T.00	Senior Building Technician				
PUBLIC WORKS Director of Public Works 1.00		1.00	1.00	1.00	1.00
PUBLIC WORKS Director of Public Works 1.00 1.00 1.00 1.00 Deputy Director of PW/City Engineer 1.00 1.00 1.00 1.00 Deputy Director of Public Works 1.00 1.00 1.00 1.00 Associate Engineer 1.00 1.00 1.00 1.00 Assistant Engineer 1.00 1.00 1.00 1.00 Electrician 1.00 1.00 1.00 1.00 Executive Assistant 2.00 2.00 2.00 2.00 Fleet Maintenance Program Manager 1.00 1.00 1.00 1.00 Fleet Maintenance Worker 2.00 2.00 2.00 2.00 Maintenance Services Supervisor 2.00 1.00 1.00 1.00 Mechanic - 1.00 1.00 1.00 Senior Maintenance Worker 6.00 7.00 7.00 6.00 Senior Water Operator 1.00 1.00 1.00 1.00 Water Services Supervisor <td< td=""><td>Part-Time Employees (in FT equivalents)</td><td>-</td><td>-</td><td>-</td><td></td></td<>	Part-Time Employees (in FT equivalents)	-	-	-	
Director of Public Works 1.00 1.00 1.00 1.00 Deputy Director of PW/City Engineer 1.00 1.00 1.00 1.00 Deputy Director of Public Works 1.00 1.00 1.00 1.00 Associate Engineer 1.00 1.00 1.00 1.00 Assistant Engineer 1.00 1.00 1.00 1.00 Electrician 1.00 1.00 1.00 1.00 Executive Assistant 2.00 2.00 2.00 2.00 Fleet Maintenance Program Manager 1.00 1.00 1.00 1.00 Maintenance Services Supervisor 2.00 2.00 2.00 2.00 Maintenance Worker 2.00 1.00 1.00 1.00 Senior Maintenance Worker 6.00 7.00 7.00 6.00 Senior Water Operator 1.00 1.00 1.00 1.00 Water Services Supervisor 1.00 1.00 1.00 1.00 Water Services Supervisor 1.00 1.00 1.	Total Community Development	7.00	7.00	7.00	7.00
Deputy Director of PW/City Engineer 1.00 1.00 1.00 1.00 Deputy Director of Public Works 1.00 1.00 1.00 1.00 Associate Engineer 1.00 1.00 1.00 1.00 Assistant Engineer 1.00 1.00 1.00 1.00 Executive Assistant 2.00 2.00 2.00 2.00 2.00 Executive Assistant 2.00 <td></td> <td></td> <td></td> <td></td> <td></td>					
Deputy Director of Public Works					
Associate Engineer 1.00 1.00 1.00 1.00 Assistant Engineer 1.00 1.00 1.00 1.00 Electrician 1.00 1.00 1.00 1.00 Executive Assistant 2.00 2.00 2.00 2.00 Fleet Maintenance Program Manager 1.00 1.00 1.00 1.00 Maintenance Services Supervisor 2.00 2.00 2.00 2.00 Maintenance Worker 2.00 1.00 1.00 1.00 Mechanic - 1.00 1.00 1.00 Senior Maintenance Worker 6.00 7.00 7.00 6.00 Senior Water Operator 1.00 1.00 1.00 1.00 Water Services Supervisor 1.00 1.00 1.00 1.00 Water Operator 4.00 4.00 4.00 4.00 4.00 Part-Time Employees (in FT equivalents) 7.55 6.49 6.49 6.00 Total Public Works 32.55 32.49 32.49					
Assistant Engineer 1.00 1.00 1.00 1.00 Electrician 1.00 1.00 1.00 1.00 Executive Assistant 2.00 2.00 2.00 2.00 Fleet Maintenance Program Manager 1.00 1.00 1.00 1.00 Maintenance Services Supervisor 2.00 2.00 2.00 2.00 Maintenance Worker 2.00 1.00 1.00 1.00 Mechanic - 1.00 1.00 1.00 Senior Water Operator 6.00 7.00 7.00 6.00 Senior Water Operator 1.00 1.00 1.00 1.00 Water Services Supervisor 1.00 1.00 1.00 1.00 Water Operator 4.00 4.00 4.00 4.00 Part-Time Employees (in FT equivalents) 7.55 6.49 6.49 6.00 Total Public Works 32.55 32.49 32.49 32.00 COMMUNITY SERVICES Recreation Manager 1.00 1.00 1.00<	· ·				
Electrician	_				
Executive Assistant 2.00 2.00 2.00 2.00 Fleet Maintenance Program Manager 1.00 1.00 1.00 1.00 Maintenance Services Supervisor 2.00 2.00 2.00 2.00 Maintenance Worker 2.00 1.00 1.00 2.00 Mechanic - 1.00 1.00 1.00 1.00 Senior Maintenance Worker 6.00 7.00 7.00 6.00 Senior Water Operator 1.00 1.00 1.00 1.00 1.00 Water Services Supervisor 1.00 1.00 1.00 1.00 1.00 Water Operator 4.00 4.00 4.00 4.00 4.00 4.00 Part-Time Employees (in FT equivalents) 7.55 6.49 6.49 6.00 COMMUNITY SERVICES Recreation Manager 1.00 1.00 1.00 1.00 Community Services Coordinator 1.00 1.00 1.00 1.00 Part-Time Employees (in FT equivalents) 3.96	-				
Fleet Maintenance Program Manager 1.00 1.00 1.00 1.00 1.00 Maintenance Services Supervisor 2.00 2.00 2.00 2.00 2.00 2.00 Maintenance Worker 2.00 1.00 1.00 2.00 Mechanic - 1.00 1.00 1.00 1.00 Senior Maintenance Worker 6.00 7.00 7.00 6.00 Senior Water Operator 1.00 1.00 1.00 1.00 1.00 Mater Services Supervisor 1.00 1.00 1.00 1.00 1.00 1.00 Mater Operator 4.00					
Maintenance Services Supervisor 2.00 2.00 2.00 2.00 Maintenance Worker 2.00 1.00 1.00 2.00 Mechanic - 1.00 1.00 1.00 Senior Maintenance Worker 6.00 7.00 7.00 6.00 Senior Water Operator 1.00 1.00 1.00 1.00 Water Services Supervisor 1.00 1.00 1.00 1.00 Water Operator 4.00 4.00 4.00 4.00 4.00 Part-Time Employees (in FT equivalents) 7.55 6.49 6.49 6.00 Total Public Works 32.55 32.49 32.49 32.00 COMMUNITY SERVICES Secreation Manager 1.00 1.00 1.00 1.00 Community Services Coordinator 1.00 1.00 1.00 1.00 Part-Time Employees (in FT equivalents) 3.96 4.76 4.76 4.88 MARINE SAFETY Marine Safety Chief 1.00 1.00 1.00 1.00 Mar					
Maintenance Worker 2.00 1.00 1.00 2.00 Mechanic - 1.00 1.00 1.00 Senior Maintenance Worker 6.00 7.00 7.00 6.00 Senior Water Operator 1.00 1.00 1.00 1.00 Water Services Supervisor 1.00 1.00 1.00 1.00 Water Operator 4.00 4.00 4.00 4.00 4.00 Part-Time Employees (in FT equivalents) 7.55 6.49 6.49 6.00 Total Public Works 32.55 32.49 32.49 32.00 COMMUNITY SERVICES Secreation Manager 1.00 1.00 1.00 1.00 Community Services Coordinator 1.00 1.00 1.00 1.00 1.00 Part-Time Employees (in FT equivalents) 3.96 4.76 4.76 4.88 MARINE SAFETY Marine Safety Chief 1.00 1.00 1.00 1.00 Marine Safety Officer 2.00 2.00 2.00 2.00 2.00					
Mechanic - 1.00 1.00 1.00 Senior Maintenance Worker 6.00 7.00 7.00 6.00 Senior Water Operator 1.00 1.00 1.00 1.00 Water Services Supervisor 1.00 1.00 1.00 1.00 Water Operator 4.00 4.00 4.00 4.00 4.00 Part-Time Employees (in FT equivalents) 7.55 6.49 6.49 6.00 Total Public Works 32.55 32.49 32.49 32.00 COMMUNITY SERVICES Recreation Manager 1.00 1.00 1.00 1.00 Community Services Coordinator 1.00 1.00 1.00 1.00 1.00 Part-Time Employees (in FT equivalents) 3.96 4.76 4.76 4.88 MARINE SAFETY Marine Safety Chief 1.00 1.00 1.00 1.00 Marine Safety Chief 1.00 1.00 1.00 1.00 1.00 Marine Safety Officer 2.00 2.00 2.00 2.00	•				
Senior Maintenance Worker 6.00 7.00 7.00 6.00 Senior Water Operator 1.00 1.00 1.00 1.00 Water Services Supervisor 1.00 1.00 1.00 1.00 Water Operator 4.00 4.00 4.00 4.00 Part-Time Employees (in FT equivalents) 7.55 6.49 6.49 6.00 Total Public Works 32.55 32.49 32.49 32.00 COMMUNITY SERVICES Secreation Manager 1.00 1.00 1.00 1.00 1.00 Community Services Coordinator 1.00 <t< td=""><td></td><td>2.00</td><td></td><td></td><td></td></t<>		2.00			
Senior Water Operator 1.00 1.00 1.00 1.00 Water Services Supervisor 1.00 1.00 1.00 1.00 Water Operator 4.00 4.00 4.00 4.00 Part-Time Employees (in FT equivalents) 7.55 6.49 6.49 6.00 Total Public Works 32.55 32.49 32.49 32.00 COMMUNITY SERVICES Secreation Manager 1.00 1.00 1.00 1.00 1.00 Community Services Coordinator 1.00		-			
Water Services Supervisor 1.00 1.00 1.00 1.00 Water Operator 4.00 4.00 4.00 4.00 Part-Time Employees (in FT equivalents) 7.55 6.49 6.49 6.00 Total Public Works 32.55 32.49 32.49 32.00 COMMUNITY SERVICES Recreation Manager 1.00 1.00 1.00 1.00 1.00 Community Services Coordinator 1.00 1.00 1.00 1.00 1.00 Part-Time Employees (in FT equivalents) 3.96 4.76 4.76 4.88 MARINE SAFETY Marine Safety Chief 1.00 1.00 1.00 1.00 Marine Safety Lieutenant 1.00 1.00 1.00 1.00 Marine Safety Officer 2.00 2.00 2.00 2.00 Part-Time Employees (in FT equivalents) 15.96 15.15 15.15 15.25 Total Marine Safety 19.96 19.15 19.15 19.25					
Water Operator Part-Time Employees (in FT equivalents) 4.00 4.00 4.00 4.00 Part-Time Employees (in FT equivalents) 7.55 6.49 6.49 6.00 Total Public Works 32.55 32.49 32.49 32.00 COMMUNITY SERVICES Recreation Manager 1.00 1.00 1.00 1.00 1.00 Community Services Coordinator 1.00 1.00 1.00 1.00 1.00 Part-Time Employees (in FT equivalents) 3.96 4.76 4.76 4.88 Total Community Services 5.96 6.76 6.76 6.88 MARINE SAFETY Marine Safety Chief 1.00 1.00 1.00 1.00 Marine Safety Lieutenant 1.00 1.00 1.00 1.00 Marine Safety Officer 2.00 2.00 2.00 2.00 Part-Time Employees (in FT equivalents) 15.96 15.15 15.15 15.25 Total Marine Safety 19.96 19.15 19.15 19.25	•				
Part-Time Employees (in FT equivalents) 7.55 6.49 6.49 6.00 Total Public Works 32.55 32.49 32.49 32.00 COMMUNITY SERVICES COMMUNITY SERVICES Recreation Manager 1.00 1.00 1.00 1.00 1.00 1.00 1.00 1.00 1.00 1.00 1.00 1.00 1.00 1.00 4.76 4.88 4.88 4.76 6.76 6.88 6.88 MARINE SAFETY Marine Safety Chief 1.00	·				
Total Public Works 32.55 32.49 32.49 32.00 COMMUNITY SERVICES Recreation Manager 1.00 1.00 1.00 1.00 1.00 1.00 1.00 1.00 1.00 1.00 1.00 1.00 1.00 1.00 1.00 1.00 1.00 1.00 4.76 4.76 4.88 MARINE SAFETY Marine Safety Chief 1.00	·				
Recreation Manager 1.00 1.00 1.00 1.00 Community Services Coordinator 1.00 1.00 1.00 1.00 Part-Time Employees (in FT equivalents) 3.96 4.76 4.76 4.88 Total Community Services MARINE SAFETY Marine Safety Chief 1.00 1.00 1.00 1.00 Marine Safety Lieutenant 1.00 1.00 1.00 1.00 Marine Safety Officer 2.00 2.00 2.00 2.00 Part-Time Employees (in FT equivalents) 15.96 15.15 15.15 15.25 Total Marine Safety 19.96 19.15 19.15 19.25					
Recreation Manager 1.00 1.00 1.00 1.00 Community Services Coordinator 1.00 1.00 1.00 1.00 Part-Time Employees (in FT equivalents) 3.96 4.76 4.76 4.88 Total Community Services MARINE SAFETY Marine Safety Chief 1.00 1.00 1.00 1.00 Marine Safety Lieutenant 1.00 1.00 1.00 1.00 Marine Safety Officer 2.00 2.00 2.00 2.00 Part-Time Employees (in FT equivalents) 15.96 15.15 15.15 15.25 Total Marine Safety 19.96 19.15 19.15 19.25	COMMUNITY SERVICES				
Community Services Coordinator 1.00 1.00 1.00 1.00 Part-Time Employees (in FT equivalents) 3.96 4.76 4.76 4.88 Total Community Services 5.96 6.76 6.76 6.88 MARINE SAFETY Marine Safety Chief 1.00 1.00 1.00 1.00 Marine Safety Lieutenant 1.00 1.00 1.00 1.00 1.00 Marine Safety Officer 2.00 2.00 2.00 2.00 2.00 Part-Time Employees (in FT equivalents) 15.96 15.15 15.15 15.25 Total Marine Safety 19.96 19.15 19.15 19.25		1.00	1.00	1.00	1.00
Part-Time Employees (in FT equivalents) 3.96 4.76 4.76 4.88 Total Community Services 5.96 6.76 6.76 6.88 MARINE SAFETY Warine Safety Chief 1.00 1.00 1.00 1.00 Marine Safety Lieutenant 1.00 1.00 1.00 1.00 Marine Safety Officer 2.00 2.00 2.00 2.00 Part-Time Employees (in FT equivalents) 15.96 15.15 15.15 15.25 Total Marine Safety 19.96 19.15 19.15 19.25					
MARINE SAFETY Substrain of the street of the s	· · · · · · · · · · · · · · · · · · ·				
MARINE SAFETY Marine Safety Chief 1.00 1.00 1.00 1.00 Marine Safety Lieutenant 1.00 1.00 1.00 1.00 Marine Safety Officer 2.00 2.00 2.00 2.00 Part-Time Employees (in FT equivalents) 15.96 15.15 15.15 15.25 Total Marine Safety 19.96 19.15 19.15 19.25	, , , , , , , , , , , , , , , , , , , ,				-
Marine Safety Chief 1.00 1.00 1.00 1.00 Marine Safety Lieutenant 1.00 1.00 1.00 1.00 Marine Safety Officer 2.00 2.00 2.00 2.00 Part-Time Employees (in FT equivalents) 15.96 15.15 15.15 15.25 Total Marine Safety 19.96 19.15 19.15 19.25	Total Community Services	5.96	6.76	6.76	6.88
Marine Safety Lieutenant 1.00 1.00 1.00 1.00 Marine Safety Officer 2.00 2.00 2.00 2.00 Part-Time Employees (in FT equivalents) 15.96 15.15 15.15 15.25 Total Marine Safety 19.96 19.15 19.15 19.25			4.00		4.00
Marine Safety Officer 2.00 2.00 2.00 2.00 Part-Time Employees (in FT equivalents) 15.96 15.15 15.15 15.25 Total Marine Safety 19.96 19.15 19.15 19.25	•				
Part-Time Employees (in FT equivalents) 15.96 15.15 15.15 15.25 Total Marine Safety 19.96 19.15 19.15 19.25					
Total Marine Safety 19.96 19.15 19.15 19.25	•				
	TOTAL FULL-TIME EMPLOYEES	140.01	146.71	146.71	144.90



THIS PAGE INTENTIONALLY LEFT BLANK

MANAGING DEPARTMENT HEAD: City Council

MISSION STATEMENT

The City Council serves as the governing body that addresses the current and future needs of the City. Always mindful of the needs, interests, and concerns of the City's constituents, the Council will operate an open and responsive government, establishing City policies and legislation that promote the best interests of its citizens, businesses, community organizations, and visitors while keeping quality of life a priority. City Council also participates in a wide variety of community and regional activities and spends a considerable amount of time with residents, business owners, and community stakeholders.

PRIMARY ACTIVITIES

City Council - 010

The City Council reviews and sets policy on issues affecting the City; enacts laws and directs actions as required to provide for the general welfare of the community through programs, services, and activities; creates sustainable revenue for essential City services; provides policy guidance to City staff; adopts and monitors the annual operating and capital improvement budgets; makes appointments to vacancies on various commissions and committees; monitors legislative activity that has a financial impact on the City; provides City policy and input on local, state, and federal matters affecting Seal Beach.

OBJECTIVES

- To provide policy leadership for the community and administration on issues affecting the health, safety, and welfare
 of Seal Beach.
- To ensure that the City maintains a sustainable revenue base to support essential City services.
- To allocate resources in accordance with the needs of the community while understanding that citizen expectations for services will continue to exceed the available funding.

Summary of Appropriations by Program

	Actual FY 2018-19		Amended Budget FY 2019-20		Estimated Actual FY 2019-20		Adopted Budget FY 2020-21	
EXPENDITURTES BY PROGRAM								
City Council - 010								
Personnel Services	\$	33,754	\$	33,300	\$	33,300	\$	33,300
Maintenance and Operations		57,560		149,300		132,500		94,000
Capital Outlay		-		-		-		-
Subtotal		91,314		182,600		165,800		127,300
TOTAL								
Personnel Services		33,754		33,300		33,300		33,300
Maintenance and Operations		57,560		149,300		132,500		94,000
Capital Outlay		-		-		-		
TOTAL	\$	91,314	\$	182,600	\$	165,800	\$	127,300
EXPENDITURES BY FUND								
001 General Fund	\$	91,314	\$	182,600	\$	165,800	\$	127,300
TOTAL	\$	91,314	\$	182,600	\$	165,800	\$	127,300

CITY COUNCIL

PROGRAM:	010 City Council								
FUND:	001 General Fu	nd							
Description	Account Number	Actual FY 2018-19		Amended Budget FY 2019-20		Estimated Actual FY 2019-20		Adopted Budget FY 2020-21	
PERSONNEL SERVICES									
Part-time	001-010-40004	\$	32,670	\$	32,400	\$	32,400	\$	32,400
PARS Retirement	001-010-40013	•	376	•	400	•	400	•	400
Medicare Insurance	001-010-40017		474		500		500		500
FICA	001-010-40019		234		-		-		-
TOTAL PERSONNEL SERVICES		\$	33,754	\$	33,300	\$	33,300	\$	33,300
MAINTENANCE AND OPERATIO	NS								
Office Supplies	001-010-40100	\$	896	\$	1,000	\$	1,000	\$	1,000
Council Discretionary - Dist. 1	001-010-40101		-		20,000		20,000		10,000
Council Discretionary - Dist. 2	001-010-40102		15,076		20,000		20,000		10,000
Council Discretionary - Dist. 3	001-010-40103		(532)		20,000		20,000		10,000
Council Discretionary - Dist. 4	001-010-40104		-		20,000		20,000		10,000
Council Discretionary - Dist. 5	001-010-40105		20,069		20,000		20,000		10,000
Memberships and Dues	001-010-40300		17,622		19,000		18,400		19,000
Training and Meetings	001-010-40400		3,699		12,500		2,100		11,000
Special Departmental	001-010-40800		730		6,800		1,000		3,000
Contract Professional	001-010-44000		-		10,000		10,000		10,000
TOTAL MAINTENANCE AND OPERATIONS		\$	57,560	\$	149,300	\$	132,500	\$	94,000
TOTAL EXPENDITURES		\$	91,314	\$	182,600	\$	165,800	\$	127,300

Explanation of Significant Accounts:

Memberships and Dues	001-010-40300	Southern California Association of Government, League California of Cities, Orange County Council of Governments, and Miscellaneous
Training and Meetings	001-010-40400	Meetings and training include, but not limited to annual training conferences, mileage, and general meetings of the City Council
Special Departmental Contract Professional	001-010-40800 001-010-44000	Miscellaneous events Consultant services

Summary of Appropriations by Account

Description	Account Number	_	Actual 2018-19	-	mended Budget / 2019-20	Estimated Actual FY 2019-20		dopted Budget 2020-21
PERSONNEL SERVICES								
Part-time	40004	\$	32,670	\$	32,400	\$ 32,400	\$	32,400
PARS Retirement	40013		376		400	400		400
Medicare Insurance	40017		474		500	500		500
FICA	40019		234		-	-		-
TOTAL PERSONNEL SERVICES			33,754		33,300	33,300		33,300
MAINTENANCE AND OPERATIONS	;							
Office Supplies	40100		896		1,000	1,000		1,000
Council Discretionary - Dist. 1	40101		-		20,000	20,000		10,000
Council Discretionary - Dist. 2	40102		15,076		20,000	20,000		10,000
Council Discretionary - Dist. 3	40103		(532)		20,000	20,000		10,000
Council Discretionary - Dist. 4	40104		-		20,000	20,000		10,000
Council Discretionary - Dist. 5	40105		20,069		20,000	20,000		10,000
Memberships and Dues	40300		17,622		19,000	18,400		19,000
Training and Meetings	40400		3,699		12,500	2,100		11,000
Special Departmental	40800		730		6,800	1,000		3,000
Contract Professional	44000		-		10,000	10,000		10,000
TOTAL MAINTENANCE AND OP	ERATIONS		57,560		149,300	132,500		94,000
TOTAL EXPENDITURES		\$	91,314	\$	182,600	\$ 165,800	\$	127,300

MANAGING DEPARTMENT HEAD: City Manager

MISSION STATEMENT

Appointed by the City Council, the City Manager serves as the chief administrative officer of the City, responsible for providing effective municipal services in accordance with City Council Policies, the Municipal Code, and provisions of the City Charter. The City Manager enforces all municipal laws and regulations for the benefit of the community, providing oversight of the overall planning of City programs, administration of the City's Risk Management program including public liability insurance and workers' compensation insurance the Information Technology program which is responsible for the operations, maintenance, deployment, and utilization of all City computers.

PRIMARY ACTIVITIES

City Manager - 011

The City Manager's Office provides the administration of municipal services by effectively directing all City activities, finances, and personnel. Contract administration, risk management, legislation, and lobbyist activities, public information, personnel services, City Council agenda preparation, website operation, ocean water quality issues, grant applications, franchise agreement management, property management, and workers compensation administration are direct functions of this office.

Human Resources - 014

Human Resources provides the full range of traditional and core human resources services that include: recruitment and selection, classification and compensation systems, employee development and training, and labor/employee relations. Responsibilities include: administration of group health and welfare benefits and retirement plans for active employees and retirees; evaluates and makes recommendations to improve benefits, such as utilizing wellness programs; oversees flexible spending accounts and long-term disability insurance; oversees required/optional industrial medical examinations; and the Employee Assistance Program (EAP).

Risk Management - 018

The City's Risk Management Program includes administration of the City's insurance programs through use of a joint powers insurance authority as well as the coordination of claims processing between the City and the Authority. Responsibilities include: administration of comprehensive loss prevention programs that incorporate current practices and philosophies most effective in preventing injuries, liabilities and damage to City equipment, vehicles, and materials; identifying and minimizing exposures that could result in financial loss to the City and to provide City representation in claims litigation. Worker's compensation insurance reflects cost of insurance premiums, claims administration and claims settlement. Public liability covers insurance costs, claims administration and claims settlement for any liability incurred against the City.

Information Systems - 020

Information Systems is responsible for network administration; software development and installation; maintenance of hardware and software, including upgrade and replacement; and the support and oversight of all technology-related products and services for all departments, including the Police Department. Information Systems is a contracted service with Synoptek IT Services. Information Systems manages the networking resources of the City; and also operates and monitors computer equipment in support of both Public Safety and general City services. The City's IT contract provider also coordinate systems implementations, maintenance, and processing solutions for ad hoc data processing requests in networked client-server and internet environments.

Refuse - 051

Refuse services provide residents with weekly trash collection, implementation of Source Reduction and Recycling Element and Household Hazardous Waste Element programs.

Centennial – 211

Special projects for the Centennial program.

OJECTIVES

- Enforce all laws and ordinances as prescribed in the City Charter and the Municipal Code
- Promote the efficient administration of all City departments
- Formulate and submit recommended actions concerning policy issues to City Council.
- Improve service delivery to residents in a cost-effective manner
- Ensure that the City Budget is balanced, providing for a healthy reserve as prescribed by City Council policy and to identify future sources of revenues for unfunded necessities of the City
- Ensure that the City's interests are effectively represented in decisions made by other governmental agencies
- Protect the City's assets through cost-effective risk management services
- · Protect public and employee safety
- Recommend changes to all departments to remove City from possible liability
- Stay current in knowledge of principles, practices, and methods of safety and loss prevention as well as state and federal laws relating to health and safety, including CAL/OSHA
- Provide City insurance coverage without interruption and to ensure that all City agreements provide for adequate liability and worker's compensation coverage
- Provide effective services to all City employees regards to information system needs.
- Advise and implement computer software and equipment for the City to continue to serve the citizens of the City
 of Seal Beach

PERFORMACE MEASURES

	Actual FY 2018-19	Estimated FY 2019-20	Adopted FY 2020-21
Number of job applicants processed	416	179	200
Number of recruitments processed	19	10	10
Help Desk requests resolved	5,220	4,322	4,300

Summary of Appropriations by Program

	F	Actual Y 2018-19	Amended Budget Y 2019-20	stimated Actual Y 2019-20	Adopted Budget Y 2020-21
EXPENDITURTES BY PROGRAM					
City Manager - 011					
Personnel Services	\$	540,994	\$ 660,800	\$ 530,800	\$ 724,100
Maintenance and Operations		29,932	211,800	118,100	118,000
Capital Outlay		-	-	-	
Subtotal		570,926	872,600	648,900	842,100
Human Resources - 014					
Personnel Services		128,980	134,800	137,300	144,000
Maintenance and Operations		47,085	90,800	48,700	73,800
Capital Outlay		-	-	-	-
Subtotal		176,065	225,600	186,000	217,800
Risk Management - 018					
Personnel Services		-	-	-	-
Maintenance and Operations		1,888,479	1,944,100	1,902,700	2,062,600
Capital Outlay		-	-	-	-
Subtotal		1,888,479	1,944,100	1,902,700	2,062,600
Information Systems - 020					
Personnel Services		-	-	-	-
Maintenance and Operations		524,579	797,900	587,800	797,900
Capital Outlay		-	-	-	-
Subtotal		524,579	797,900	587,800	797,900
Refuse - 051					
Personnel Services		-	-	-	-
Maintenance and Operations		1,236,387	1,184,500	1,255,700	1,184,500
Capital Outlay		-	-	-	-
Subtotal		1,236,387	1,184,500	1,255,700	1,184,500
Centennial - 211					
Personnel Services		-	-	-	-
Maintenance and Operations		-	46,700	-	_
Capital Outlay		-	-	-	-
Subtotal		-	46,700	-	-
TOTAL					
Personnel Services		669,974	795,600	668,100	868,100
Maintenance and Operations		3,726,462	4,275,800	3,913,000	4,236,800
Capital Outlay		-	, -, -	-	-
TOTAL	\$	4,396,436	\$ 5,071,400	\$ 4,581,100	\$ 5,104,900

Summary of Appropriations by Program

	F	Actual Y 2018-19	Amended Budget Y 2019-20	Estimated Actual Y 2019-20	Adopted Budget Y 2020-21
EXPENDITURES BY FUND					
General Fund - 001	\$	4,179,009	\$ 4,617,200	\$ 4,309,400	\$ 4,797,800
Special Projects - 004		-	46,700	-	-
Waste Management Act - 005		217,427	407,500	271,700	307,100
TOTAL	\$	4,396,436	\$ 5,071,400	\$ 4,581,100	\$ 5,104,900

PROGRAM:	011 City Manag							
FUND:	001 General Fu	nd						
Description	Account Number	Actual FY 2018-19	В	nended Budget 2019-20		stimated Actual Y 2019-20		Adopted Budget / 2020-21
PERSONNEL SERVICES								
Full-time Salaries	001-011-40001	\$ 192,172	\$	245,300	\$	203,500	\$	313,700
Over-time	001-011-40003	420	Ψ		Ψ	-	Ψ	-
Part-time	001-011-40004	52,612		31,800		6,100		_
Auto Allowance	001-011-40008	4,073		3,900		3,900		3,900
Cell Phone Allowance	001-011-40009	977		900		900		900
Deferred Compensation-Cafeteria	001-011-40010	370		_		_		_
Deferred Compensation	001-011-40011	12,769		13,100		12,500		14,900
PERS Retirement	001-011-40012	53,499		66,700		61,800		93,200
PARS Retirement	001-011-40013	675		400		100		-
Medical Insurance	001-011-40014	8,806		18,100		9,900		24,300
AFLAC Insurance-Cafeteria	001-011-40015	-		-		-		600
Medicare Insurance	001-011-40017	3,997		4,000		3,500		5,100
Life and Disability	001-011-40018	830		1,300		1,000		2,000
Cafeteria Taxable	001-011-40023	337		600		700		2,300
Vacation Buy/Payout	001-011-40027	14,409		14,600		14,200		14,800
Health and Wellness Program	001-011-40032	748		700		700		1,300
Medical Waiver	001-011-40033	361		700		300		-
Retiree Health Savings	001-011-40034	427		-		-		
TOTAL PERSONNEL SERVICE	S	\$ 347,482	\$	402,100	\$	319,100	\$	477,000
MAINTENANCE AND OPERATION	ıs							
Office Supplies	001-011-40100	\$ 447	\$	3,000	\$	1,000	\$	3,000
Memberships and Dues	001-011-40300	3,777	Ψ	7,500	Ψ	3,800	Ψ	7,500
Training and Meetings	001-011-40400	1,793		15,000		3,000		10,000
Special Departmental	001-011-40800	,700		2,500		1,000		2,500
Contract Professional	001-011-44000	_		35,000		49,300		35,000
TOTAL MAINTENANCE AND O	•	\$ 6,017	\$	63,000	\$	58,100	\$	58,000
TOTAL EXPENDITURES		\$ 353,499	-	465,100	\$	377,200	\$	535,000
	:	, 300,.00	<u> </u>	,		,	<u> </u>	

Explanation of Significant Accounts:

Memberships and Dues	001-011-40300	Orange County City Manager's Assoc., International City/County Mgmt. Assoc., CA. City Mgmt., Assoc., CA. Assoc. of Public Information Officials, League of CA Cities, Public Employers Labor Relations Association, American Society for Public Admin, 3CMA, and MMASC
Training and Meetings	001-011-40400	League of Cities City Manager and City Council, Orange County City Manager's Assoc., International City/County Management Association, California Association of Public Information Officials, California Joint Powers Insurance Authority, MMASC, and 3CMA
Contract Professional Services	001-011-44000	Communication and consultant services

PROGRAM:	014 Human Res	ourc	es						
FUND:	001 General Fu	nd							
Description	Account Number	_	Actual 2018-19		Amended Budget Y 2019-20	idget Actual		Adopted Budget FY 2020-21	
PERSONNEL SERVICES									
Full-time Salaries	001-014-40001	\$	88,137	\$	92,800	\$	92,700	\$	94,600
Auto Allowance	001-011-40008		-		-		-		-
Cell Phone Allowance	001-014-40009		135		100		100		100
Deferred Compensation	001-014-40011		3,023		3,100		3,100		3,200
PERS Retirement	001-014-40012		21,151		25,200		25,200		28,100
Medical Insurance	001-014-40014		9,857		5,900		7,500		9,200
Medicare Insurance	001-014-40017		1,367		1,500		1,500		1,500
Life and Disability	001-014-40018		702		700		600		700
Cafeteria Taxable	001-014-40023		219		600		600		700
Vacation Buy/Payout	001-014-40027		3,962		4,200		5,400		5,500
Health and Wellness Program	001-014-40032		127		100		300		400
Medical Waiver	001-014-40033		300		600		300		_
TOTAL PERSONNEL SERVICE	ES	\$	128,980	\$	134,800	\$	137,300	\$	144,000
MAINTENANCE AND OPERATIO	NS								
Office Supplies	001-014-40100	\$	-	\$	_	\$	_	\$	_
Memberships and Dues	001-014-40300	•	5,460	•	6,000	*	5,200	*	6,000
Training and Meetings	001-014-40400		3,984		4,000		3,300		1,500
Special Departmental	001-014-40800		329		300		200		300
Contract Professional	001-014-44000		37,312		80,500		40,000		66,000
TOTAL MAINTENANCE AND (OPERATIONS .	\$	47,085	\$	90,800	\$	48,700	\$	73,800
TOTAL EXPENDITURES		\$	176,065	\$	225,600	\$	186,000	\$	217,800

Explanation of Significant Accounts:

Memberships and Dues	001-014-40300	Southern CA. Personnel Mgmt. Assoc., Orange County Human Resources Consortium, Liebert Cassidy Whitmore, CA Public Employer Labor Relations Assoc., So. CA Public Labor Relations Council, CA Public Agency Compensation Survey, National Public Labor Relations Assoc., and Society for Human Resources Mgmt
Training and Meetings	001-014-40400	CA. Public Employer Retirement System, So. CA Public Labor Relations Council, Liebert Cassidy Whitmore, and miscellaneous
Special Departmental	001-014-40800	Postage and labor posters
Contract Professional Services	001-014-44000	Section 125, Employee Assistance Program, Livescan, TASC, Pre-employment screening, psychology consultant, unemployment, CALOPPS, personnel investigation, recruitment advertising/testing, and miscellaneous

PROGRAM: FUND:	018 Risk Manag 001 General Fu		ent				
Description	Account Number	F	Actual Y 2018-19		Amended Budget Y 2019-20	Estimated Actual Y 2019-20	Adopted Budget Y 2020-21
MAINTENANCE AND OPERATION	ONS						
General Liability	001-018-49500	\$	812,966	\$	1,055,700	\$ 1,069,800	\$ 1,077,100
Property Insurance Premium	001-018-49501		282,869		290,200	292,900	300,000
Workers' Compensation	001-018-49600		792,644		598,200	540,000	685,500
TOTAL MAINTENANCE AND OPERATIONS		\$	1,888,479	\$	1,944,100	\$ 1,902,700	\$ 2,062,600
TOTAL EXPENDITURES		\$	1,888,479	\$	1,944,100	\$ 1,902,700	\$ 2,062,600
			•	•			

Explanation of Significant Accounts:

General Liability 001-018-49500 Annual Insurance Premium

Property Insurance Premium 001-018-49501 Annual Insurance Premium, Crime Insurance Program

Workers' Compensation 001-018-49600 Annual Insurance Premium

PROGRAM: FUND:	020 Information 001 General Fu		stems				
Description	Account Number	F	Actual Y 2018-19	Amended Estimated Budget Actual FY 2019-20 FY 2019-20		Adopted Budget Y 2020-21	
MAINTENANCE AND OPERATION	S						
Office and Technology Resources Contract Professional	001-020-40500 001-020-44000	\$	77,952 446,627	\$	218,800 579,100	\$ 100,000 487,800	\$ 218,800 579,100
TOTAL MAINTENANCE AND OPERATIONS		\$	524,579	\$	797,900	\$ 587,800	\$ 797,900
TOTAL EXPENDITURES		\$	524,579	\$	797,900	\$ 587,800	\$ 797,900
				·			

Explanation of Significant Accounts:

Office and Technology Resources 001-020-40500 Office 365, CitiApp implementation, computer/laptop upgrade

and replacement, IT equipment and peripherals, IT misc., network upgrade for new internet (1 PW and 4 CH switches), 7 server 2008 end life replacement, and VOIP phone system

upgrade

Contract Professional Services 001-020-44000 Antivirus software, anti malware software, Proofprint (spam),

barracuda, laserfische, Suite One maintenance, End-user Testing and Training, Synoptek IT services, Office 365 annual subscription, Adobe Photoshop, Phone System Migration, PD Netmotion warranty, PD Arbiter license, PD PUMA license, VMWare renewal, Faronics, Datto, MDC maintenance and support, Spectrum (internet/TV) service, Marina Center (router and internet), Frontier/GTT/Metro, Preventive maintenance customer support program, switch/firewall/WiFi warranties Beehive, DeLage, AutoCADD, GIS, Dosier fleet mgmt license, Nimble SAN, server warranties, domain name registration and

hosting, website maintenance, phone maintenance, new internet(PD and CH), phone system migration to new VOIP,

and Dossier

FY 2020-2021

CITY MANAGER

PROGRAM: FUND:	051 Refuse 001- General Fเ	ınd						
Description	Account Number	F	Actual Y 2018-19	Budget Act		Estimated Actual Y 2019-20	Adopted Budget Y 2020-21	
MAINTENANCE AND OPERATION	S							
Contract Professional	001-051-44000	\$	1,236,387	\$	1,184,500	\$	1,255,700	\$ 1,184,500
TOTAL MAINTENANCE AND OPERATIONS		\$	1,236,387	\$	1,184,500	\$	1,255,700	\$ 1,184,500
TOTAL EXPENDITURES		\$	1,236,387	\$	1,184,500	\$	1,255,700	\$ 1,184,500

Explanation of Significant Accounts:

Contract Professional Refuse 001-051-44000 Refuse contract

FY 2020-2021

CITY MANAGER

PROGRAM:	211 Centennial					
FUND:	004 Special Pro	jects				
Description	Account Number	Actual FY 2018-19		Amended Budget FY 2019-20	Estimated Actual FY 2019-20	Adopted Budget FY 2020-21
MAINTENANCE AND OPERATION Centennial		¢	- 9	16 700	¢	\$ -
TOTAL MAINTENANCE AND O	004-211-41501 PERATIONS		- 1 - \$,	\$ - \$ -	<u> </u>
TOTAL EXPENDITURES	. 2		- \$	•	•	\$ -

PROGRAM:	011 City Manage							
FUND:	005 Waste Mana	agem	nent Act					
Description	Account Number		Actual FY 2018-19		Amended Budget Y 2019-20	estimated Actual Y 2019-20	ı	Adopted Budget / 2020-21
PERSONNEL SERVICES								
Full-time Salaries	005-011-40001	\$	118,842	\$	140,800	\$ 128,200	\$	136,200
Over-time PT	005-011-40002	-	786	•	500	600	•	1,000
Over-time	005-011-40003		8,461		10,000	8,800		10,000
Part-time	005-011-40004		5,004		37,400	5,100		21,500
Auto Allowance	005-011-40008		127		300	300		300
Cell Allowance	005-011-40009		341		400	400		400
Deferred Compensation-Cafeteria	005-011-40010		131		-	-		-
Deferred Compensation	005-011-40011		3,204		4,000	3,800		4,400
PERS Retirement	005-011-40012		30,519		38,300	36,700		39,200
PARS Retirement	005-011-40013		65		500	100		300
Medical Insurance	005-011-40014		17,378		15,600	17,300		24,300
AFLAC Cafeteria	005-011-40015				-	100		100
Medicare Insurance	005-011-40017		2,033		2,900	2,200		2,600
Life and Disability	005-011-40018		951		900	900		900
Flexible Spending - Cafeteria	005-011-40022		-		-	300		100
Cafeteria Taxable	005-011-40023		321		400	400		100
Comptime Buy/Payout	005-011-40026		384		-	400		-
Vacation Buy/Payout	005-011-40027		3,966		5,100	5,100		5,200
Health and Wellness Program	005-011-40032		298		300	400		500
Medical Waiver	005-011-40033		701		1,300	 600		_
TOTAL PERSONNEL SERVICE	S	\$	193,512	\$	258,700	\$ 211,700	\$	247,100
MAINTENANCE AND OPERATION	I\$							
Equipment/Materials	005-011-40700	\$	4,830	\$	45,000	\$ 10,000	\$	10,000
Contract Professional	005-011-44000		19,085		103,800	 50,000		50,000
TOTAL MAINTENANCE AND O	PERATIONS		23,915		148,800	 60,000		60,000
TOTAL EXPENDITURES	:	\$	217,427	\$	407,500	\$ 271,700	\$	307,100

Explanation of Significant Accounts:

Equipment and Materials	005-011-40700	Equipment and materials, outreach (organics), education and
		training, printing, Big Belly, and dog bags
Contract Professional	005-011-44000	Street sweeping, solid waste technical assistance (organics),
		and renegotiate or seek competitive proposals

Summary of Appropriations by Account

Description	Account Number	F`	Actual Y 2018-19	Amended Budget Y 2019-20	Estimated Actual FY 2019-20			Adopted Budget Y 2020-21
PERSONNEL SERVICES								
Full-time Salaries	40001	\$	399,151	\$ 478,900	\$	424,400	\$	544,500
Over-Time PT	40002	•	786	500		600	·	1,000
Over-Time	40003		8,881	10,000		8,800		10,000
Part-time	40004		57,616	69,200		11,200		21,500
Auto Allowance	40008		4,200	4,200		4,200		4,200
Cell Phone Allowance	40009		1,453	1,400		1,400		1,400
Deferred Compensation-Cafeteria	40010		501	-		-		-
Deferred Compensation	40011		18,996	20,200		19,400		22,500
PERS Retirement	40012		105,169	130,200		123,700		160,500
PARS Retirement	40013		740	900		200		300
Medical Insurance	40014		36,041	39,600		34,700		57,800
AFLAC Insurance-Cafeteria	40015		-	-		100		700
Medicare Insurance	40017		7,397	8,400		7,200		9,200
Life and Disability	40018		2,483	2,900		2,500		3,600
Flexible Spending - Cafeteria	40022		-	-		300		100
Cafeteria Taxable	40023		877	1,600		1,700		3,100
Comptime Buy/payout	40026		384	-		400		-
Vacation Buy/Payout	40027		22,337	23,900		24,700		25,500
Health and Wellness Program	40032		1,173	1,100		1,400		2,200
Medical Waiver	40033		1,362	2,600		1,200		-
Retiree Health Savings	40034		427	-		-		-
TOTAL PERSONNEL SERVICES			669,974	795,600		668,100		868,100
MAINTENANCE AND OPERATIONS								
Office Supplies	40100		447	3,000		1,000		3,000
Memberships and Dues	40300		9,237	13,500		9,000		13,500
Training and Meetings	40400		5,777	19,000		6,300		11,500
Office and Technology Resources	40500		77,952	218,800		100,000		218,800
Equipment and Materials	40700		4,830	45,000		10,000		10,000
Special Departmental	40800		329	2,800		1,200		2,800
Citywide Special Projects	41500		-	46,700		-		-
Contract Professional	44000		1,739,411	1,982,900		1,882,800		1,914,600
General Liability	49500		812,966	1,055,700		1,069,800		1,077,100
Property Insurance	49501		282,869	290,200		292,900		300,000
Workers' Compensation	49600		792,644	 598,200		540,000		685,500
TOTAL MAINTENANCE AND OPE	RATIONS		3,726,462	4,275,800		3,913,000		4,236,800
TOTAL EXPENDITURES		\$	4,396,436	\$ 5,071,400	\$	4,581,100	\$	5,104,900

MANAGING DEPARTMENT HEAD: City Clerk

MISSION STATEMENT

The City Clerk's Office is dedicated to accurately recording and archiving the actions of the City Council, Successor Agency and other related Boards, Commissions and/or Committees; and providing clear, concise and transparent information while serving the public, City Council, City staff and constituents. The City Charter, City Municipal Code, and various codes of the State of California legally mandate the duties and responsibilities of the City Clerk. The City Clerk is a full time employee of the City.

PRIMARY ACTIVITIES

City Clerk - 012

The City Clerk manages all activities in the clerk's office; attends all meetings of the City Council and other meetings as requested by the City Manager; is responsible for maintaining an accurate record of the actions resulting from those meetings; maintains all meeting minutes and official documents including ordinances, resolutions, contracts/agreements, and documents recorded with the County; processes amendments to the Municipal Code and City Charter; certifies official and legal documents; administers legal publications; receives/opens bids; administers oaths; custodian of official City seal; receives, reviews and processes Fair Political Practices Commission (FPPC) forms; receipt of claims; requests for information to public; and provides notary services for equivalents.

Elections - 013

As the local elections official, the City Clerk conducts all activities associated with municipal elections in accordance with the City Charter and State law.

OBJECTIVES

- To work efficiently and ethically at all times
- Stay informed and in compliance with federal and state regulations imposed on all local government agencies, City Municipal Code, City Charter and City policies and procedures
- Complete the implementation of the next phase of the automated Agenda Management system to create efficiency and reduce costs related to unfunded State mandates
- Leverage the Avante Laserfiche Electronic Document Management System to increase the use of electronic records management citywide, including the use of automated workflows, and creating increased accessibility to City staff and the public
- Implement a PrimeGov feature for interested subscribers to receive an Email Notification when items are published to the City's website, e.g., City Council Agendas, Planning Commission Agendas, City Events, etc.
- Process and respond to the increasing requests for public records through the implemented online California Public Records Act processing solution NextRequest
- Implement electronic filing of State required Conflict of Interest and Campaign Finance Form
- Maintain the video streaming and archiving of City Council and Planning Commission meetings
- Continue managing the City's Municipal Code codification process
- Leverage the City website to expand government transparency matters on the City Clerk webpage
- Provide Community Outreach regarding City Clerk services

FY 2020-2021

PERFORMACE MEASURES

	Actual FY 2018-19	Estimated FY 2019-20	Adopted FY 2020-21
Percentage of claims filed that are closed without litigation	94%	69%	100%
Completed City Council minutes by the following Council meeting	30	50	50
Number of public records requests processed	405	471	438

Summary of Appropriations by Program

	Actual (2018-19	Amended Budget FY 2019-20	Estimated Actual FY 2019-20	Adopted Budget FY 2020-21			
EXPENDITURTES BY PROGRAM					_		
City Clerk - 012							
Personnel Services	\$ 280,855	\$ 275,900	\$ 256,600	\$	285,800		
Maintenance and Operations	23,216	32,100	23,500		23,100		
Capital Outlay	-	-	-		-		
Subtotal	304,071	308,000	280,100		308,900		
Elections - 013							
Personnel Services	-	_	-		_		
Maintenance and Operations	72,383	8,000	9,500		8,000		
Capital Outlay	-	-	-		-		
Subtotal	72,383	8,000	9,500		8,000		
TOTAL							
Personnel Services	280,855	275,900	256,600		285,800		
Maintenance and Operations	95,599	40,100	33,000		31,100		
Capital Outlay	-	-	-		-		
TOTAL	\$ 376,454	\$ 316,000	\$ 289,600	\$	316,900		
EXPENDITURES BY FUND					_		
General Fund - 001	\$ 376,454	\$ 316,000	\$ 289,600	\$	316,900		
TOTAL	\$ 376,454	\$ 316,000	\$ 289,600	\$	316,900		

Description PERSONNEL SERVICES Full-time Salaries 00 Over-time 00	Account Number 1-012-40001 1-012-40003 1-012-40004	Ac FY 2	ctual 2018-19	E	mended Budget 2019-20		etimated Actual 2019-20	E	dopted Budget 2020-21
PERSONNEL SERVICES Full-time Salaries 00 Over-time 00	Number 1-012-40001 1-012-40003	FY 2	2018-19	E	Budget		Actual	E	Budget
Full-time Salaries 00 Over-time 00	1-012-40003	\$	163 122						
Over-time 00	1-012-40003	\$	163 123						
		•	100,120	\$	169,300	\$	161,000	\$	175,400
Part-time 00	1-012-40004		· -		_		500		· -
			31,682		38,500		31,500		41,800
Cell Phone Allowance 00	1-012-40009		360		-		200		-
Deferred Comp-Cafeteria 00	1-012-40010		-		-		-		-
Deferred Compensation 00	1-012-40011		4,044		4,300		4,200		4,500
PERS Retirement 00	1-012-40012		38,654		26,600		23,500		30,200
PARS Retirement 00	1-012-40013		412		500		400		500
Medical Insurance 00	1-012-40014		28,273		31,400		27,100		24,600
Medicare Insurance 00	1-012-40017		2,897		3,100		2,900		3,300
•	1-012-40018		1,433		1,500		1,400		1,500
Flexible Spending - Cafeteria 00	1-012-40022		-		-		700		1,200
	1-012-40023		317		-		1,700		1,800
- 1 3.1 3	1-012-40026		541		-		500		-
• • •	1-012-40027		7,842		-		-		-
,	1-012-40028		427		-		-		-
Health and Wellness Program 00	1-012-40032		850		700		1,000		1,000
TOTAL PERSONNEL SERVICES		\$	280,855	\$	275,900	\$	256,600	\$	285,800
MAINTENANCE AND OPERATIONS									
	1-012-40100	\$	1,238	\$	1,500	\$	1,500	\$	1,000
• •	1-012-40200		2,272	·	9,200	·	3,000	•	4,000
<u> </u>	1-012-40300		1,026		900		900		1,100
Training and Meetings 00	1-012-40400		8,840		4,000		1,100		2,000
	1-012-40700		-		-		· -		-
Special Departmental 00	1-012-40800		910		3,000		3,000		1,500
·	1-012-41000		74		-		500		-
Auto Allowance 00	1-012-43000		-		-		-		-
Contract Professional 00	1-012-44000		8,856		13,500		13,500		13,500
TOTAL MAINTENANCE AND OPER	ATIONS	\$	23,216	\$	32,100	\$	23,500	\$	23,100
TOTAL EXPENDITURES		\$	304,071	\$	308,000	\$	280,100	\$	308,900

Explanation of Significant Accounts:

Memberships and Dues	001-012-40300	ARMA, City Clerks Association of California, International Institute of Municipal Clerks, and National Notary Association
Training and Meetings	001-012-40400	Technical Tracks for Clerks (UCR) #3/4 and ARMA International
Special Departmental	001-012-40800	Potential mandates and miscellaneous events
Contract Professional Services	001-012-44000	Codification services, government transparency, and record management

CITY CLERK FY 2020-2021

	nd							
Account Number	Actual FY 2018-19		ual Bud		Estimated Actual FY 2019-20		ı	Adopted Budget 7 2020-21
ONS								
001-013-40400 001-013-40800	\$	475 71,908	\$	8,000	\$	9,500	\$	- 8,000
OPERATIONS	\$	72,383	\$	8,000	\$	9,500	\$	8,000
	\$	72,383	\$	8,000	\$	9,500	\$	8,000
	Account Number ONS 001-013-40400	Account Number FY ONS 001-013-40400 \$ 001-013-40800 OPERATIONS \$	Account Number	Account Number Actual FY 2018-19 FY ONS 001-013-40400 \$ 475 \$ 001-013-40800 71,908 OPERATIONS \$ 72,383 \$	Account Number Actual Budget FY 2018-19 FY 2019-20 ONS 001-013-40400 001-013-40800 475 5 - 001-013-40800 \$ - 001-013-40800 \$ 71,908 001-013-40800 \$ 8,000 OPERATIONS \$ 72,383 001-013-40800 \$ 8,000	Account Number Actual FY 2018-19 Amended Budget FY 2019-20 FY 2019-20 ONS 001-013-40400 \$ 475 \$ - \$ 001-013-40800 OPERATIONS \$ 72,383 \$ 8,000	Account Number Actual FY 2018-19 Amended Budget FY 2019-20 Estimated Actual FY 2019-20 ONS 001-013-40400 \$ 475 \$ - \$ - 001-013-40800 71,908 8,000 9,500 OPERATIONS \$ 72,383 \$ 8,000 \$ 9,500	Account Number Actual FY 2018-19 Amended Budget Actual FY 2019-20 Estimated Actual FY 2019-20 Actual FY 2019-20 FY 2019-20

Explanation of Significant Accounts:

Special Departmental 001-013-40800 MCA Direct annual services, training and education,

publications, materials and supplies, election run-off, and

Orange County Registrar

FY 2020-2021

Summary of Appropriations by Account

Description	Account Number		Actual 7 2018-19	E	mended Budget 2019-20		stimated Actual 7 2019-20		Adopted Budget ' 2020-21
PERSONNEL SERVICES									
Full-time Salaries	40001	\$	163,123	\$	169,300	\$	161,000	\$	175,400
Over-Time	40003	Ψ	-	Ψ	-	Ψ	500	Ψ	-
Part-time	40004		31,682		38,500		31,500		41,800
Cell Phone Allowance	40009		360		-		200		-
Deferred Compensation	40011		4,044		4,300		4,200		4,500
PERS Retirement	40012		38,654		26,600		23,500		30,200
PARS Retirement	40013		412		500		400		500
Medical Insurance	40014		28,273		31,400		27,100		24,600
Medicare Insurance	40017		2,897		3,100		2,900		3,300
Life and Disability	40018		1,433		1,500		1,400		1,500
Flexible Spending - Cafeteria	40022		-		-		700		1,200
Cafeteria Taxable	40023		317		-		1,700		1,800
Comptime Buy/payout	40026		541		-		500		-
Vacation Buy/Payout	40027		7,842		-		-		-
Sick Payout	40028		427		-		-		-
Health and Wellness Program	40032		850		700		1,000		1,000
TOTAL PERSONNEL SERVICES			280,855		275,900		256,600		285,800
MAINTENANCE AND OPERATIONS									
Office Supplies	40100		1,238		1,500		1,500		1,000
Public/Legal Notices	40200		2,272		9,200		3,000		4,000
Memberships and Dues	40300		1,026		900		900		1,100
Training and Meetings	40400		9,315		4,000		1,100		2,000
Special Departmental	40800		72,818		11,000		12,500		9,500
Telephone	41000		74		-		500		-
Contract Professional	44000		8,856		13,500		13,500		13,500
TOTAL MAINTENANCE AND OPE	RATIONS		95,599		40,100		33,000		31,100
TOTAL EXPENDITURES		\$	376,454	\$	316,000	\$	289,600	\$	316,900

MANAGING DEPARTMENT HEAD: City Attorney

MISSION STATEMENT

The City Attorney provides legal counsel and representation to the City, City Council, commissions, and staff with the goal of assuring legal compliance and protecting the City's interest in all legal matters. The City Attorney is a contracted service with the legal firm of Richards, Watson and Gershon.

PRIMARY ACTIVITIES

City Attorney - 015

The City Attorney provides legal counsel and advice during official meetings and study sessions of the City Council and Planning Commission; serves as a legal advisor to City staff; prepares and reviews City ordinances, resolutions, contracts and legal documents; represents the City in civil and criminal litigation; oversees the work of outside private counsel when hired to assist in litigation; and coordinates/reviews claims filed against or for the City.

OBJECTIVES

- Provide effective legal services to all City officers, departments, and commissions
- Advise City regarding compliance issues to minimize risk of litigation
- Effectively represent the City in litigation matters

Summary of Appropriations by Program

	Actual 2018-19	Amended Budget FY 2019-20	Estimated Actual FY 2019-20	F	Adopted Budget TY 2020-21
EXPENDITURTES BY PROGRAM					
City Attorney - 015					
Personnel Services	\$ -	\$ -	\$ -	\$	-
Maintenance and Operations	471,702	492,000	362,000		436,000
Capital Outlay	-	-	-		-
Subtotal	471,702	492,000	362,000		436,000
TOTAL					
Personnel Services	-	-	-		-
Maintenance and Operations	471,702	492,000	362,000		436,000
Capital Outlay	-	_			
TOTAL	\$ 471,702	\$ 492,000	\$ 362,000	\$	436,000
EXPENDITURES BY FUND					
General Fund - 001	\$ 471,702	\$ 492,000	\$ 362,000	\$	436,000
TOTAL	\$ 471,702	\$ 492,000	\$ 362,000	\$	436,000

CITY ATTORNEY

PROGRAM: FUND:	015 City Attorno 001 General Fu							
Description	Account Number	F	Actual Y 2018-19	amended Budget Y 2019-20		stimated Actual / 2019-20	Adopted Budget FY 2020-21	
MAINTENANCE AND OPERATIO	NS							
RWG - Monthly Retainer	001-015-49700	\$	246,000	\$ 246,000	\$	246,000	\$	246,000
RWG - Litigation Services	001-015-49710		4,248	115,000	•	22,800	•	115,000
DRL - General Prosecution	001-015-49721		20,046	20,000		10,000		10,000
RWG - Police Services	001-015-49730		-	-		-		5,000
RWG - Other Attorney Services	001-015-49777		143,969	40,000		68,200		40,000
RWG - Personnel Matters	001-015-49778		23,755	21,000		10,000		-
RWG - Special Counsel	001-015-49779		-	-		-		-
LCW - Personnel Matters	001-015-49782		33,684	50,000		5,000		20,000
TOTAL MAINTENANCE AND OPERATIONS		\$	471,702	\$ 492,000	\$	362,000	\$	436,000
TOTAL EXPENDITURES		\$	471,702	\$ 492,000	\$	362,000	\$	436,000

Explanation of Significant Accounts:

RWG - Monthly Retainer	001-015-49700	RWG Monthly retainer
RWG - Litigation Services	001-015-49710	RWG Reimbursable costs and expenses
DRL - General Prosecution	001-015-49721	DRL General Prosecution
RWG - Other Attorney Services	001-015-49777	RWG Other Attorney Services such as PRA Requests
RWG - Personnel Matters	001-015-49778	RWG Personnel Matters
LCW - Personnel Matters	001-015-49782	LCW Personnel Matters

Summary of Appropriations by Account

Description	Account Number	Actual FY 2018-19		Amended Budget FY 2019-20		Estimated Actual FY 2019-20		Adopted Budget / 2020-21
MAINTENANCE AND OPERATIONS	(
RWG - Monthly Retainer	49700	\$ 246,000	\$	246,000	\$	246,000	\$	246,000
RWG - Litigation Services	49710	4,248		115,000		22,800		115,000
DRL - General Prosecution	49721	20,046		20,000		10,000		10,000
RWG - Police Services	49730	-		-		-		5,000
RWG - Other Attorney Services	49777	143,969		40,000		68,200		40,000
RWG - Personnel Matters	49778	23,755		21,000		10,000		-
LCW - Personnel Matters	49782	 33,684		50,000		5,000		20,000
TOTAL MAINTENANCE AND OP	ERATIONS	 471,702		492,000		362,000		436,000
TOTAL EXPENDITURES		\$ 471,702	\$	492,000	\$	362,000	\$	436,000

MANAGING DEPARTMENT HEAD: Director of Finance/City Treasurer

MISSION STATEMENT

The Finance Department is a general government support function serving the Public, City Council, City Manager, other department heads, employees, and residents. The main responsibilities fall into three categories: accounting, finance, and treasury. The department's priorities are to be prudent in classifying and recording transactions, ensuring that City assets are safeguarded against theft or misuse, preparing financial reports, and conducting fiscal planning of the City and Successor Agency to the Redevelopment Agency. The Department has 7 full-time positions.

PRIMARY ACTIVITIES

Finance - 017

Finance advises the City Manager and City Council, and performs the following activities: accounts payable, accounts receivable, citywide cash receipting, payroll, business licensing, utility billing, general ledger maintenance, timely financial reporting in conformity with generally accepted accounting principles, fixed asset recording, budgeting, grant administration, assessment district administration, Successor Agency administration, debt administration, and cash and investment management. The department also monitors compliance with Utility Users Tax, Transient Occupancy Tax, Business Licenses, and many others.

OBJECTIVES

- Ensure business registration compliance and to expedite the processing of business license applications
- · Provide quality customer service by paying all business partners accurately and within payment terms
- Safeguard the City's cash through the timely processing and deposit of all City funds
- Promote positive customer service relations with the City's customers
- Maximize the total return, pursuant to California Government Code, on the investment portfolio while meeting the daily cash flow demands of the City

PERFORMANCE MEASURES

	Actual FY 2018-19	Estimated FY 2019-20	Adopted FY 2020-21
Number of accounts payable checks issued	4,606	4,699	4,800
Number of audit adjustments (auditor recommended)	0	0	0
Number of journal entries prepared	169	155	160
Number of payroll direct deposits issued	4,046	4,474	4,200

Summary of Appropriations by Program

	Actual FY 2018-19		Amended Budget FY 2019-20	Estimated Actual FY 2019-20			Adopted Budget FY 2020-21
EXPENDITURTES BY PROGRAM							
Finance - 017							
Personnel Services	\$ 613,954	\$	675,200	\$	632,400	\$	673,200
Maintenance and Operations	134,655		169,300		146,500		167,500
Capital Outlay	-		-		-		
Subtotal	748,609		844,500		778,900		840,700
TOTAL							
Personnel Services	613,954		675,200		632,400		673,200
Maintenance and Operations	134,655		169,300		146,500		167,500
Capital Outlay	-		-		-		
TOTAL	\$ 748,609	\$	844,500	\$	778,900	\$	840,700
EXPENDITURES BY FUND							
General Fund - 001	\$ 748,609	\$	844,500	\$	778,900	\$	840,700
TOTAL	\$ 748,609	\$	844,500	\$	778,900	\$	840,700

PROGRAM:	017 Finance								
FUND:	001 General Fur	nd							
Description	Account Number	_	Actual FY 2018-19		Amended Budget FY 2019-20		Estimated Actual FY 2019-20		Adopted Budget ′ 2020-21
PERSONNEL SERVICES									
Full-time Salaries	001-017-40001	\$	435,121	\$	472,700	\$	416,500	\$	460,600
Part-time	001-017-40004	•	-	,	-	•	200	,	-
Cell Phone Allowance	001-017-40009		1,260		1,300		1,600		600
Deferred Compensation-Cafeteria	001-017-40010		1,098		, <u> </u>		-		-
Deferred Compensation	001-017-40011		11,937		12,500		10,800		12,400
PERS Retirement	001-017-40012		93,256		114,700		107,000		104,500
Medical Insurance	001-017-40014		34,801		42,500		28,300		62,800
Medicare Insurance	001-017-40017		6,802		7,300		6,900		7,100
Life and Disability	001-017-40018		3,948		4,000		3,100		3,800
Flexible Spending - Cafeteria	001-017-40022		1,254		400		300		300
Cafeteria Taxable	001-017-40023		6,144		9,500		7,000		9,200
Vacation Buy/Payout	001-017-40027		13,323		5,300		25,800		5,400
Sick Payout	001-017-40028		-		-		10,400		-
Health and Wellness Program	001-017-40032		600		600		2,300		2,300
Medical Waiver	001-017-40033		4,410		4,400		4,300		4,200
Retiree Health Savings	001-017-40034		-		-		7,900		
TOTAL PERSONNEL SERVICE	S .	\$	613,954	\$	675,200	\$	632,400	\$	673,200
MAINTENANCE AND OPERATION	IS								
Office Supplies	001-017-40100	\$	4,582	\$	6,000	\$	5,000	\$	5,000
Public/legal Notices	001-017-40200	*	356	*	1,000	*	500	*	500
Memberships and Dues	001-017-40300		1,749		2,000		2,500		2,500
Training and Meetings	001-017-40400		4,418		10,500		6,000		7,500
Special Departmental	001-017-40800		5,727		15,000		10,000		15,000
Contract Professional	001-017-44000		117,823		134,800		122,500		137,000
TOTAL MAINTENANCE AND O	•	\$	134,655	\$	169,300	\$	146,500	\$	167,500
TOTAL EXPENDITURES	•	\$	748,609	\$	844,500	\$	778,900	\$	840,700
	:								

Explanation of Significant Accounts:

Public/Legal Notices Memberships and Dues	001-017-40200 001-017-40300	State Controller's Report and Budget, and public notices Government Finance Officers Association, Women Leading Government, California Municipal Treasurers Association, and California Society of Municipal Finance Officers
Training and Meetings	001-017-40400	CSFMO Conference, PERS Conference/Training, Business License, CMTA/League of CA - Finance, Accounting Training - GFOA, and Government Tax Seminar - AP/Payroll
Special Departmental	001-017-40800	Bank Courier Services, CAFR award application fee (GFOA) postage, CAFR and budget printing, IRS determination letter
Contract Professional Services	001-017-44000	Audit, State Controllers Reports, CA Municipal Statistics, LSL GASB 68 calculation, BNY, PFM, Muni Services, CalPERS GASB 68 valuation reports, and HDL - TUT/Sales/Property

Summary of Appropriations by Account

Description	Account Number		Actual ′ 2018-19	ĺ	Amended Budget FY 2019-20		Estimated Actual FY 2019-20		Adopted Budget / 2020-21
PERSONNEL SERVICES									
Full-time Salaries	40001	\$	435,121	\$	472,700	\$	416,500	\$	460,600
Part-time	40004	•	-	•	-	•	200	•	-
Cell Phone Allowance	40009		1,260		1,300		1,600		600
Deferred Compensation-Cafeteria	40010		1,098		, -		, -		_
Deferred Compensation	40011		11,937		12,500		10,800		12,400
PERS Retirement	40012		93,256		114,700		107,000		104,500
Medical Insurance	40014		34,801		42,500		28,300		62,800
Medicare Insurance	40017		6,802		7,300		6,900		7,100
Life and Disability	40018		3,948		4,000		3,100		3,800
Flexible Spending - Cafeteria	40022		1,254		400		300		300
Cafeteria Taxable	40023		6,144		9,500		7,000		9,200
Vacation Buy/Payout	40027		13,323		5,300		25,800		5,400
Sick Payout	40028		-		-		10,400		-
Health and Wellness Program	40032		600		600		2,300		2,300
Medical Waiver	40033		4,410		4,400		4,300		4,200
Retiree Health Savings	40034		-		-		7,900		
TOTAL PERSONNEL SERVICES			613,954		675,200		632,400		673,200
MAINTENANCE AND OPERATIONS									
Office Supplies	40100		4,582		6,000		5,000		5,000
Public/Legal Notices	40200		356		1,000		500		500
Memberships and Dues	40300		1,749		2,000		2,500		2,500
Training and Meetings	40400		4,418		10,500		6,000		7,500
Special Departmental	40800		5,727		15,000		10,000		15,000
Contract Professional	44000		117,823		134,800		122,500		137,000
TOTAL MAINTENANCE AND OPE	RATIONS		134,655		169,300		146,500		167,500
TOTAL EXPENDITURES		\$	748,609	\$	844,500	\$	778,900	\$	840,700

MANAGING DEPARTMENT HEAD: Director of Finance/City Treasurer

MISSION STATEMENT

For accounting and budgeting purposes only, Non-Departmental serves as a cost center to house charges and appropriations that are not assigned or chargeable to a specific department or function. It is categorized as a general government support function.

PRIMARY ACTIVITIES

Non-Departmental – 019

The program accounts for subsidies and/or payments for city activities and programs.

Transfers - 080

This cost center accounts for interfund transfers planned for the fiscal year, including the transfer to the Capital Improvement Fund.

Summary of Appropriations by Program

	Actual FY 2018-19		Amended Budget FY 2019-20			Estimated Actual FY 2019-20	Adopted Budget FY 2020-21		
EXPENDITURTES BY PROGRAM									
Non-Departmental - 019									
Personnel Services	\$	779,443	\$	758,200	\$	758,200	\$	780,900	
Maintenance and Operations		555,986		648,700		521,800		576,300	
Capital Outlay		-		-		-		-	
Subtotal		1,335,429		1,406,900		1,280,000		1,357,200	
Transfers - 080									
Personnel Services		-		-		-		-	
Maintenance and Operations		8,830,188		5,214,400		3,229,700		4,443,200	
Capital Outlay		-		-		-		-	
Subtotal		8,830,188		5,214,400		3,229,700		4,443,200	
TOTAL									
Personnel Services		779,443		758,200		758,200		780,900	
Maintenance and Operations		9,386,174		5,863,100		3,751,500		5,019,500	
Capital Outlay		-		-		-			
TOTAL	\$	10,165,617	\$	6,621,300	\$	4,509,700	\$	5,800,400	
EXPENDITURES BY FUND									
General Fund - 001	\$	10,040,285	\$	6,506,800	\$	4,429,100	\$	5,725,400	
Special Projects - 004	•	28,050		-	*	-	,	-	
Seal Beach Cable - 050		97,282		114,500		80,600		75,000	
TOTAL	\$	10,165,617	\$	6,621,300	\$	4,509,700	\$	5,800,400	

PERSONNEL SERVICES PERSON PERSONNEL SERVICES PERSONNEL SERVICES	PROGRAM:	019 Non-Depart		ntal					
Description Account Number Actual FY 2018-19 Budget FY 2019-20 Actual FY 2019-20 Budget FY 2020-21 PERS ONNEL SERVICES PERS Retirement 001-019-40014 001-019-40014 \$ 20,837 \$ 20,000 \$ 20,000 \$ 25,000 Medical Insurance 001-019-40010	FUND:	001 General Fu	na						
PERSONNEL SERVICES PERS Retirement Medical Insurance 001-019-40014 001-019-40014 001-019-40014 001-019-40014 001-019-40014 001-019-40014 001-019-40100 0	Description				Budget		Actual		Budget
PERS Retirement Medical Insurance 001-019-40014 \$ 20,837 \$ 20,000 \$ 20,000 \$ 25,000 TOTAL PERSONNEL SERVICES \$ 758,606 738,200 \$ 758,200 \$ 780,900 MAINTENANCE AND OPERATIONS Office Supplies 001-019-40100 \$ 20,950 \$ 25,800 \$ 21,000 \$ 20,800 Memberships and Dues 001-019-40300 7,000 10,000 7,000 7,000 Training and Meetings 001-019-40400 6,090 6,800 2,000 6,800 Equipment and Materials 001-019-40700 123 - - - - Special Departmental 001-019-40800 13,243 12,300 9,700 15,300 Special Exp Chamber of Comm 001-019-40802 5,800 6,000 5,800 6,000 Prior Year Expense 001-019-40803 66,918 - 200 - Promotional 001-019-42000 93,059 91,800 91,800 96,600 Contract Professional 001-019-45000 206,567 239									
Medical Insurance 001-019-40014 758,606 738,200 738,200 755,900 TOTAL PERSONNEL SERVICES \$ 779,443 758,200 \$ 758,200 \$ 780,900 MAINTENANCE AND OPERATIONS Office Supplies 001-019-40100 \$ 20,950 \$ 25,800 \$ 21,000 \$ 20,800 Memberships and Dues 001-019-40300 7,000 10,000 7,000 7,000 Training and Meetings 001-019-40400 6,090 6,800 2,000 6,800 Equipment and Materials 001-019-40700 123 - - - - Special Departmental 001-019-40800 13,243 12,300 9,700 15,300 Special Exp Chamber of Comm 001-019-40802 5,800 6,000 5,800 6,000 Prior Year Expense 001-019-40803 66,918 - 200 - Promotional 001-019-40900 8,000 8,000 8,000 8,000 Rental/Lease Equip 001-019-44000 30,904 134,100 100,000	PERSONNEL SERVICES								
TOTAL PERSONNEL SERVICES \$ 779,443 \$ 758,200 \$ 758,200 \$ 780,900 MAINTENANCE AND OPERATIONS Office Supplies 001-019-40100 \$ 20,950 \$ 25,800 \$ 21,000 \$ 20,800 Memberships and Dues 001-019-40300 7,000 10,000 7,000 7,000 Training and Meetings 001-019-40400 6,090 6,800 2,000 6,800 Equipment and Materials 001-019-40700 123 - - - - - Special Departmental 001-019-40800 13,243 12,300 9,700 15,300 Special Exp Chamber of Comm 001-019-40802 5,800 6,000 5,800 6,000 Prior Year Expense 001-019-40803 66,918 - 200 - Promotional 001-019-40900 8,000 8,000 8,000 8,000 Rental/Lease Equip 001-019-42000 93,059 91,800 91,800 96,600 Contract Professional 001-019-45000 206,567 239,400	PERS Retirement	001-019-40012	\$	20,837	\$	20,000	\$	20,000	\$ 25,000
MAINTENANCE AND OPERATIONS Office Supplies 001-019-40100 \$ 20,950 \$ 25,800 \$ 21,000 \$ 20,800 Memberships and Dues 001-019-40300 7,000 10,000 7,000 7,000 Training and Meetings 001-019-40400 6,090 6,800 2,000 6,800 Equipment and Materials 001-019-40700 123 -	Medical Insurance	001-019-40014		758,606		738,200		738,200	755,900
Office Supplies 001-019-40100 \$ 20,950 \$ 25,800 \$ 21,000 \$ 20,800 Memberships and Dues 001-019-40300 7,000 10,000 7,000 7,000 Training and Meetings 001-019-40400 6,090 6,800 2,000 6,800 Equipment and Materials 001-019-40700 123 - - - - Special Departmental 001-019-40800 13,243 12,300 9,700 15,300 Special Exp Chamber of Comm 001-019-40802 5,800 6,000 5,800 6,000 Prior Year Expense 001-019-40803 66,918 - 200 - Promotional 001-019-40900 8,000 8,000 8,000 8,000 Rental/Lease Equip 001-019-42000 93,059 91,800 91,800 96,600 Contract Professional 001-019-45000 206,567 239,400 195,700 210,800 Intergovernmental 001-019-45000 206,567 239,400 195,700 210,800	TOTAL PERSONNEL SERVICE	S	\$	779,443	\$	758,200	\$	758,200	\$ 780,900
Memberships and Dues 001-019-40300 7,000 10,000 7,000 7,000 Training and Meetings 001-019-40400 6,090 6,800 2,000 6,800 Equipment and Materials 001-019-40700 123 - - - - Special Departmental 001-019-40800 13,243 12,300 9,700 15,300 Special Exp Chamber of Comm 001-019-40802 5,800 6,000 5,800 6,000 Prior Year Expense 001-019-40803 66,918 - 200 - Promotional 001-019-40900 8,000 8,000 8,000 8,000 Rental/Lease Equip 001-019-42000 93,059 91,800 91,800 96,600 Contract Professional 001-019-44000 30,904 134,100 100,000 130,000 Intergovernmental 001-019-45000 206,567 239,400 195,700 210,800 TOTAL MAINTENANCE AND OPERATIONS \$ 458,654 \$ 534,200 \$ 441,200 \$ 501,300	MAINTENANCE AND OPERATION	IS							
Training and Meetings 001-019-40400 6,090 6,800 2,000 6,800 Equipment and Materials 001-019-40700 123 - - - - Special Departmental 001-019-40800 13,243 12,300 9,700 15,300 Special Exp Chamber of Comm 001-019-40802 5,800 6,000 5,800 6,000 Prior Year Expense 001-019-40803 66,918 - 200 - Promotional 001-019-40900 8,000 8,000 8,000 8,000 Rental/Lease Equip 001-019-42000 93,059 91,800 91,800 96,600 Contract Professional 001-019-44000 30,904 134,100 100,000 130,000 Intergovernmental 001-019-45000 206,567 239,400 195,700 210,800 TOTAL MAINTENANCE AND OPERATIONS \$ 458,654 \$ 534,200 \$ 441,200 \$ 501,300	Office Supplies	001-019-40100	\$	20,950	\$	25,800	\$	21,000	\$ 20,800
Equipment and Materials 001-019-40700 123 -	Memberships and Dues	001-019-40300		7,000		10,000		7,000	7,000
Special Departmental 001-019-40800 13,243 12,300 9,700 15,300 Special Exp Chamber of Comm 001-019-40802 5,800 6,000 5,800 6,000 Prior Year Expense 001-019-40803 66,918 - 200 - Promotional 001-019-40900 8,000 8,000 8,000 8,000 Rental/Lease Equip 001-019-42000 93,059 91,800 91,800 96,600 Contract Professional 001-019-44000 30,904 134,100 100,000 130,000 Intergovernmental 001-019-45000 206,567 239,400 195,700 210,800 TOTAL MAINTENANCE AND OPERATIONS \$ 458,654 \$ 534,200 \$ 441,200 \$ 501,300	Training and Meetings	001-019-40400		6,090		6,800		2,000	6,800
Special Exp Chamber of Comm 001-019-40802 5,800 6,000 5,800 6,000 Prior Year Expense 001-019-40803 66,918 - 200 - Promotional 001-019-40900 8,000 8,000 8,000 8,000 Rental/Lease Equip 001-019-42000 93,059 91,800 91,800 96,600 Contract Professional 001-019-44000 30,904 134,100 100,000 130,000 Intergovernmental 001-019-45000 206,567 239,400 195,700 210,800 TOTAL MAINTENANCE AND OPERATIONS \$ 458,654 \$ 534,200 \$ 441,200 \$ 501,300	Equipment and Materials	001-019-40700		123		-		-	-
Prior Year Expense 001-019-40803 66,918 - 200 - Promotional 001-019-40900 8,000 8,000 8,000 8,000 Rental/Lease Equip 001-019-42000 93,059 91,800 91,800 96,600 Contract Professional 001-019-44000 30,904 134,100 100,000 130,000 Intergovernmental 001-019-45000 206,567 239,400 195,700 210,800 TOTAL MAINTENANCE AND OPERATIONS \$ 458,654 \$ 534,200 \$ 441,200 \$ 501,300	Special Departmental	001-019-40800		13,243		12,300		9,700	15,300
Promotional 001-019-40900 8,000 91,800 91,800 96,600 Contract Professional 001-019-44000 30,904 134,100 100,000 130,000 Intergovernmental 001-019-45000 206,567 239,400 195,700 210,800 TOTAL MAINTENANCE AND OPERATIONS \$ 458,654 \$ 534,200 \$ 441,200 \$ 501,300	Special Exp Chamber of Comm	001-019-40802		5,800		6,000		5,800	6,000
Rental/Lease Equip 001-019-42000 93,059 91,800 91,800 96,600 Contract Professional 001-019-44000 30,904 134,100 100,000 130,000 Intergovernmental 001-019-45000 206,567 239,400 195,700 210,800 TOTAL MAINTENANCE AND OPERATIONS \$ 458,654 \$ 534,200 \$ 441,200 \$ 501,300	Prior Year Expense					-		200	-
Contract Professional 001-019-44000 30,904 134,100 100,000 130,000 Intergovernmental 001-019-45000 206,567 239,400 195,700 210,800 TOTAL MAINTENANCE AND OPERATIONS \$ 458,654 \$ 534,200 \$ 441,200 \$ 501,300		001-019-40900		8,000		8,000		8,000	8,000
Intergovernmental 001-019-45000 206,567 239,400 195,700 210,800 TOTAL MAINTENANCE AND OPERATIONS \$ 458,654 \$ 534,200 \$ 441,200 \$ 501,300	Rental/Lease Equip	001-019-42000		93,059		91,800		91,800	96,600
TOTAL MAINTENANCE AND OPERATIONS \$ 458,654 \$ 534,200 \$ 441,200 \$ 501,300	Contract Professional	001-019-44000		30,904		134,100		100,000	130,000
	Intergovernmental	001-019-45000		206,567		239,400		195,700	210,800
TOTAL EXPENDITURES \$ 1,238,097 \$ 1,292,400 \$ 1,199,400 \$ 1,282,200	TOTAL MAINTENANCE AND OPERATIONS		\$	458,654	\$	534,200	\$	441,200	\$ 501,300
	TOTAL EXPENDITURES		\$	1,238,097	\$	1,292,400	\$	1,199,400	\$ 1,282,200

Explanation of Significant Accounts:

Membership and Dues	001-019-40300	Santa Ana River Flood, Chrysalis, Chamber, and LCWA JPA Contribution
Trainings and Meetings	001-019-40400	Council meetings, AED classes and executive team building
Special Departmental	001-019-40800	Corodata, In-service day, AED replacements, and misc
Special Exp-Chamber of Commerce	001-019-40802	Sponsor concerts/permits
Promotional	001-019-40900	4th July Fireworks JFTB contribution
Rental/Lease Equipment	001-019-42000	De Lage Lease, C3 Solutions, equipment rental taxes, Pitney
		Bowes, and Holiday light - Dekra lite
Contract Professional	001-019-44000	PARS, Safe shred, Gov Invest, Consultant services,
		OpenGov, Animal Care Center, Cummins - Coin Counter
		Maint., Consultant services, Class and Comp, Fieldman
		Rolap, Transparency Management, and Clear Source
Intergovernmental	001-019-45000	Long Beach Animal Control, Local Agency Formation
-		Commission (LAFCO), Long Beach Transit, and OCTAP

PROGRAM: FUND:	080 Transfers 001 General Fu	nd			
Description	Account Number	Actual FY 2018-19	Amended Budget FY 2019-20	Estimated Actual FY 2019-20	Adopted Budget FY 2020-21
MAINTENANCE AND OPERATIONS					
Transfer Out - CIP	001-080-47000	\$ 6,345,434	\$ 3,416,700	\$ 1,166,100	\$ 2,987,600
Transfer Out - Operations	001-080-47002	2,456,754	1,487,700	1,753,600	1,455,600
Vehicle Replacement	001-080-47010		310,000	310,000	
TOTAL MAINTENANCE AND OPERA	TIONS	\$ 8,802,188	\$ 5,214,400	\$ 3,229,700	\$ 4,443,200
TOTAL EXPENDITURES		\$ 8,802,188	\$ 5,214,400	\$ 3,229,700	\$ 4,443,200

DETAIL OF TRANSFERS OUT

Transfer	Out -	001_080_	47000·
Transier	Out -	UU 1-UOU-	4/000:

Capital Improvement Projects - 045	\$ 2,987,600
Total	\$ 2,987,600

Transfer Out - 001-080-47002:

11a115161 Out - 001-000-47002.	
Street Lighting Assessment District - 002	\$ 70,100
Fire Station Debt Service - 028	475,200
Tidelands - 034	910,300
Total	\$ 1,455,600
Total General Fund Transfer Out	\$ 4,443,200

FY 2020-2021

NON-DEPARTMENTAL

PROGRAM:	019 Non-Departmental								
FUND:	004 Special Projects								
Description	Account Actual Number FY 2018-19		Amended Budget FY 2019-20		Estimated Actual FY 2019-20		Adopted Budget FY 2020-21		
MAINTENANCE AND OPERATION									
Citywide Special Projects	004-019-41500	\$	50	\$	-	\$	-	\$	
TOTAL MAINTENANCE AND O	PERATIONS	\$	50	\$	-	\$	-	\$	-
TOTAL EXPENDITURES		\$	50	\$	-	\$	-	\$	

FY 2020-2021

NON-DEPARTMENTAL

PROGRAM:	080 Transfers								
FUND:	004 Special Pro	jects							
Description	Account Number			Amended Budget FY 2019-20		Estimated Actual FY 2019-20		Adopted Budget FY 2020-21	
MAINTENANCE AND OPERATION									
Transfer Out - Operation	004-080-47002	\$	28,000	\$	-	\$	-	\$	-
TOTAL MAINTENANCE AND OPERATIONS		\$	28,000	\$	-	\$	-	\$	
TOTAL EXPENDITURES		\$	28,000	\$	-	\$	-	\$	

PROGRAM:	019 Non-Departmental								
FUND:	050 Seal Beach Cable								
Description	Account Number	Actual FY 2018-19		Amended Budget FY 2019-20		Estimated Actual FY 2019-20		Adopted Budget FY 2020-21	
MAINTENANCE AND OPERATION									
Contract Professional	050-019-44000	\$	37,254	\$	84,500	\$	75,000	\$	75,000
Special Expense-SBTV	050-019-44001		46,009		-		-		-
Transfer Out - CIP	050-019-47000		5,619		30,000		5,600		-
Transfer Out - Operation	050-019-47002		8,400		-		-		-
TOTAL MAINTENANCE AND OPERATIONS		\$	97,282	\$	114,500	\$	80,600	\$	75,000
TOTAL EXPENDITURES		\$	97,282	\$	114,500	\$	80,600	\$	75,000

Explanation of Significant Accounts:

Contract Professional 050-019-44000 Station Operations and Prime Gov

Transfer Out Transfer out to Capital Improvement Program 050-019-47000

Summary of Appropriations by Account

Description	Account Number	Actual E			Amended Budget FY 2019-20		Stimated Actual Y 2019-20	Adopted Budget FY 2020-21	
PERSONNEL SERVICES									
PERS Retirement	40012	\$	20,837	\$	20,000	\$	20,000	\$	25,000
Medical Insurance	40014		758,606		738,200		738,200		755,900
TOTAL PERSONNEL SERVICES			779,443	758,200		758,200		780,900	
MAINTENANCE AND OPERATIONS									
Office Supplies	40100		20,950		25,800		21,000		20,800
Memberships and Dues	40300		7,000		10,000		7,000		7,000
Training and Meetings	40400		6,090		6,800		2,000		6,800
Equipment and Materials	40700		123		-		_,000		-
Special Departmental	40800		13,243		12,300		9,700		15,300
Special Exp Chamber of Comm	40802		5,800		6,000		5,800		6,000
Prior Year Expense	40803		66,918		-		200		-
Promotional	40900		8,000		8,000		8,000		8,000
Citywide Special Projects	41500		50		, -		, -		, -
Rental/Lease Equip	42000		93,059		91,800		91,800		96,600
Contract Professional	44000		68,158		218,600		175,000		205,000
Special Expense - Ironwood/SBTV	44001		46,009		-		-		-
Intergovernmental	45000		206,567		239,400		195,700		210,800
Transfer Out - CIP	47000		6,351,053		3,446,700		1,171,700		2,987,600
Transfer Out - Operation	47002		2,493,154		1,487,700		1,753,600		1,455,600
Transfer Out - Vehicle Replacement	47010		-		310,000		310,000		-
TOTAL MAINTENANCE AND OPE	RATIONS		9,386,174		5,863,100		3,751,500		5,019,500
TOTAL EXPENDITURES		\$ 1	0,165,617	\$	6,621,300	\$	4,509,700	\$	5,800,400

MANAGING DEPARTMENT HEAD: Chief of Police

MISSION STATEMENT

The Seal Beach Police Department dedicates itself to providing outstanding police service to the citizens of Seal Beach with the primary objective of protecting lives and property. The Mission of the Police Department is to drive down crime and improve the quality of life for residents and visitors of Seal Beach.

PRIMARY ACTIVITIES

EOC - 021

The Seal Beach Police Department's Emergency Services Bureau strives to prepare the community of Seal Beach for all types of natural and man-made disasters by providing specialized training, support, experience, and equipment to all City departments and the community at large. The Emergency Services Bureau directs the community to emergency preparedness and provides administrative support. These services include; but, are not limited to:

- Prepare, update, and maintain the City of Seal Beach Emergency Plan
- Maintain the City Emergency Operations Center/s (EOC) and emergency communications equipment
- Train City staff who may be called upon to serve in time of disaster
- Assist the Chief of Police and City Manager with issues relating to emergency management
- Steward and conduct emergency exercises in collaboration with county, state, and federal agencies
- Work with other government agencies to develop and maintain, integrated emergency plans for response to a
 disaster
- Assist individuals and community organizations toward total disaster preparedness

PD Field Services - 022

Field Services' primary duties include: responding to calls for service; conducting preventive, direct foot and vehicular patrols; and providing traffic enforcement in areas where traffic accidents are occurring and in residential areas as a response to traffic complaints.

PD Support Services - 023

Support Services provides neighborhood policing services to geographically defined locations to reduce crime and crime related issues and to partner with the community to maintain its high quality of life standards; follow-through on patrol arrests, cases with workable leads, and file criminal cases with the District Attorney's office; and provide front-counter services to the police during business hours; all within the framework of a community-policing environment.

Jail Operations - 024

Jail Operations' primary function is to process, book, and transport those arrested by members of the Seal Beach Police Department. Additionally, the Detention Center provides custody and care for contract City, County, State, and Federal prisoners serving sentences or awaiting relocation, in a manner that complies with all applicable County, State, and Federal mandates.

Parking Enforcement - 025

Parking Enforcement enforces Seal Beach parking ordinances and manages meter and parking fees. The Traffic division consists of one full-time Lead Community Services Officer, two full-time Senior Community Services Officers, and three part-time Police Aides.

West Comm - 035

West Cities Police Communications (West-Comm) has provided police dispatch services to the City since 1997. West-Comm is an agency formed by a Joint Powers Agreement between the cities of Cypress, Los Alamitos, and Seal Beach, with contract dispatch service also provided to the Orange County Parks Rangers. The dispatch center is located at the Seal Beach Police Department. West-Comm is a civilian managed organization committed to providing quality public safety services. West-Comm serves a combined population of approximately 98,000, covering an area of approximately 22 square miles (Cypress - 6.6 miles; Seal Beach - 11.5 miles; Los Alamitos – 4 miles).

Federal Asset Forfeiture - 111

The Federal Asset Forfeiture Fund will provide funds for equipment to upgrade new police vehicles to operational status; modernize older police vehicles; and, to purchase new equipment for other law enforcement uses.

Special Projects - 223

Special projects for the PD Support Services program.

Bulletproof Vest Partnership - 442

The Patrick Leahy Bulletproof Vest Partnership (BVP), created by the Bulletproof Vest Partnership Grant Act of 1998 is a unique U.S. Department of Justice initiative designed to provide a critical resource to state and local law enforcement. The program accounts for mainly body armor resources. The use of these funds is restricted by the granting agency.

Board of State and Community Corrections - 469

The Board of State and Community Corrections promote regulations for adult and juvenile detention facilities, conducts regular inspections of those facilities, develops standards for the selection and training of local corrections and probation officers, and administers significant public safety-related grant funding. The use of these funds is restricted by the granting agency.

Office of Traffic Safety Grant - 472

The Office of Traffic Safety Grant is effectively administered to deliver innovative programs and eliminate traffic fatalities and injuries on California roadways. OTS supported programs focus on education, enforcement, and prevention measures. The use of these funds is restricted by the granting agency.

Alcoholic Beverage Control - 473

The Department of Alcoholic Beverage Control is to provide the highest level of service and public safety to the people of the State through licensing, education, and enforcement. ABC administer grants to help overtime and travel costs that support projects that among the department's priorities.

Tobacco Tax Act 2016 – 474

The California Healthcare, Research and Prevention Tobacco Tax Act (Proposition 56), passed by the voters in November 2016, increases the excise tax rate on cigarettes and electronic cigarettes. The moneys to law enforcement shall be used for the purpose of funding efforts to reduce illegal sales of tobacco products, particularly illegal sales to minors; to reduce cigarette smuggling, tobacco tax evasion, and to enforce tobacco-related laws.

State Asset Forfeiture - 555

The State Asset Forfeiture Fund will provide funds for equipment to upgrade new police vehicles to operational status; modernize older police vehicles; and, to purchase new equipment for other law enforcement uses.

SLESF Grant - 600

The State awards this on-going grant contribution, annually, to local law enforcement agencies in the amount of approximately \$100,000 a year to provide funding for new program personnel, overtime, equipment, and/or other uses within the police department. Expenditures must link to front-line police services.

OBJECTIVES

- Continuously update, deploy, and implement the City's Emergency Operations Plan (EOP) with basic intermediate, and advanced disaster preparedness training and programs; including, FEMA Storm Ready and Tsunami Ready, Citizen Emergency Response Team (CERT) training
- Continue training staff, Citywide, to the National Incident Management System (NIMS) and participate in a series of tabletop drill exercises practicing the new system
- Continue to provide outstanding emergency services management to City stakeholders, including but not limited to:
 - Continue training volunteer emergency responders to augment professional responders
 - Continue to upgrade our emergency information access and distribution
 - Supplies for the care and feeding of volunteer workers and emergency responders for long term major incidents
- Continue to implement Community Oriented Policing
 - o Work with alcohol establishments to reduce over consumption by patrons
 - o Continue to provide "above and beyond" customer service where possible
 - o Focus on crime prevention, intervention and suppression
- The Police Department has staff that provides jail intake processing and screening, security, booking, and transportation services for Seal Beach arrestees and those of other governmental agencies with contracts for service by the Department.
- Additionally, the Detention Center provides bed space to local and regional, criminals serving jail sentences, for which they pay a fee to the City in an effort to reduce operational costs
- The Police Department's SLESF will provide funds for personnel and equipment supporting the Department's community policing efforts and front-line support
- The Detention Center's objectives include but are not limited to providing safe, responsible, courteous, and dignified custodial services to local arrestees and resident inmates serving court ordered sentences for a variety of crimes

PERFORMACE MEASURES

	Actual FY 2018-19	Estimated FY 2019-20	Adopted FY 2020-21
Calls for service	24,703	25,616	26,564
Reports taken and processed	2,973	2,871	2,922
Arrests (felony and misdemeanor)	1,071	892	982
Citations issued (infractions)	3,994	3,209	3,602
Property and evidence – total items booked	878	1,099	989

		Actual FY 2018-19		Amended Budget Y 2019-20		Estimated Actual FY 2019-20	F	Adopted Budget Y 2020-21
EXPENDITURTES BY PROGRAM								
EOC - 021 Personnel Services	\$	207,889	¢	225,500	\$	278,600	\$	241,300
Maintenance and Operations	Φ	42,010	\$	30,100	Φ	17,100	Ф	32,700
Capital Outlay		42,010		30,100		17,100		32,700
Subtotal		249,899		255,600		295,700		274,000
PD Field Services - 022								
Personnel Services		7,314,985		8,300,900		7,927,400		8,402,200
Maintenance and Operations		1,334,821		63,000		47,600		48,300
Capital Outlay				-		-		-
Subtotal		8,649,806		8,363,900		7,975,000		8,450,500
PD Support Services - 023								
Personnel Services		763,075		864,800		771,200		933,900
Maintenance and Operations		448,186		513,100		466,000		494,800
Capital Outlay		7,500		12,500		12,600		7,500
Subtotal		1,218,761		1,390,400		1,249,800		1,436,200
Jail Operations - 024								
Personnel Services		871,144		901,200		914,000		947,400
Maintenance and Operations		52,573		80,200		69,500		85,800
Capital Outlay		-		-		-		-
Subtotal		923,717		981,400		983,500		1,033,200
Parking Enforcement - 025								
Personnel Services		360,603		488,900		444,300		500,300
Maintenance and Operations		319,553		407,900		431,900		437,200
Capital Outlay		-		-		-		_
Subtotal		680,156		896,800		876,200		937,500
West Comm - 035								
Personnel Services		-		-		-		-
Maintenance and Operations		832,496		862,600		862,600		863,000
Capital Outlay		-		-		-		-
Subtotal		832,496		862,600		862,600		863,000
Federal Asset Forfeiture - 111								
Personnel Services		201,629		218,300		218,100		166,500
Maintenance and Operations		5,719		44,000		11,700		45,500
Capital Outlay Subtotal		207,348		262,300		229,800		212,000

Special Projects - 223 Personnel Services		Actual FY 2018-19	Amended Budget FY 2019-20	Estimated Actual FY 2019-20	Adopted Budget FY 2020-21
Maintenance and Operations - 73,700 73,700 73,700 Capital Outlay -	Special Projects - 223				
Capital Outlay	Personnel Services	-	-	-	-
Subtotal	Maintenance and Operations	-	73,700	73,700	73,700
Bulletproof Vest Partnership - 442 Personnel Services	Capital Outlay		-	-	-
Personnel Services	Subtotal		73,700	73,700	73,700
Maintenance and Operations 3,116 8,000 12,000 5,000 Capital Outlay - - - - Subtotal 3,116 8,000 12,000 5,000 Board of State and Community Corrections - 469 Personnel Services - - - 65,900 Maintenance and Operations - - - 12,000 Capital Outlay - - - 77,900 Office of Traffic Safety Grant - 472 Personnel Services - 40,600 27,900 40,600 Maintenance and Operations - 7,900 - 18,000 Capital Outlay - - - - - Alcoholic Beverage Control - 473 - - - - - - Personnel Services 37,126 40,500 10,100 40,500 Maintenance and Operations 3,457 5,500 - - - - - - - -	Bulletproof Vest Partnership - 442				
Capital Outlay	Personnel Services	-	-	-	-
Subtotal 3,116 8,000 12,000 5,000 Board of State and Community Corrections - 469 - - - 65,900 Maintenance and Operations - - - 12,000 Capital Outlay - - - - 77,900 Office of Traffic Safety Grant - 472 Personnel Services - 40,600 27,900 40,600 Maintenance and Operations - 7,900 - 18,000 Capital Outlay - - - - - Subtotal - 48,500 27,900 58,600 Alcoholic Beverage Control - 473 Personnel Services 37,126 40,500 10,100 40,500 Maintenance and Operations 3,457 5,500 - 5,500 Capital Outlay - - - - - Subtotal 40,583 46,000 10,100 46,000 46,000 Tobacco Tax Act 2016 - 474 -	Maintenance and Operations	3,116	8,000	12,000	5,000
Personnel Services - - - 65,900 Maintenance and Operations - - - 65,900 Maintenance and Operations - - - - 65,900 Maintenance and Operations - - - - -	Capital Outlay	-	-	-	-
Personnel Services - - - 65,900 Maintenance and Operations - - - 12,000 Capital Outlay - - - - Subtotal - - - - 77,900 Office of Traffic Safety Grant - 472 Personnel Services - 40,600 27,900 40,600 Maintenance and Operations - 7,900 - 18,000 Capital Outlay -	Subtotal	3,116	8,000	12,000	5,000
Maintenance and Operations - - - 12,000 Capital Outlay - - - - Subtotal - - - 77,900 Office of Traffic Safety Grant - 472 Personnel Services - 40,600 27,900 40,600 Maintenance and Operations - 7,900 - 18,000 Capital Outlay - <td< td=""><td>Board of State and Community Correcti</td><td>ons - 469</td><td></td><td></td><td></td></td<>	Board of State and Community Correcti	ons - 469			
Capital Outlay Subtotal -	Personnel Services	-	-	-	65,900
Subtotal - - - 77,900 Office of Traffic Safety Grant - 472 Personnel Services - 40,600 27,900 40,600 Maintenance and Operations - 7,900 - 18,000 Capital Outlay - - - - - Subtotal - 48,500 27,900 58,600 Alcoholic Beverage Control - 473 Personnel Services 37,126 40,500 10,100 40,500 Maintenance and Operations 3,457 5,500 - 5,500 Capital Outlay - - - - - Subtotal 40,583 46,000 10,100 46,000 Tobacco Tax Act 2016 - 474 Personnel Services 65,041 119,700 83,300 124,100 Maintenance and Operations - 10,100 2,000 10,100 Capital Outlay - - - - - State Asset Forfeiture - 555	Maintenance and Operations	-	-	-	12,000
Office of Traffic Safety Grant - 472 Personnel Services - 40,600 27,900 40,600 Maintenance and Operations - 7,900 - 18,000 Capital Outlay - - - - - Subtotal - 48,500 27,900 58,600 Alcoholic Beverage Control - 473 Personnel Services 37,126 40,500 10,100 40,500 Maintenance and Operations 3,457 5,500 - 5,500 Capital Outlay - - - - - - Subtotal 40,583 46,000 10,100 46,000 46,000 46,000 10,100 46,000 46,000 10,100 46,000 10,100 2,000 10,100 2,000 10,100 2,000 10,100 2,000 10,100 2,000 10,100 2,000 10,100 2,000 10,100 2,000 10,100 2,000 10,100 2,000 10,100 2,000 10,100<	Capital Outlay	-	-	-	-
Personnel Services - 40,600 27,900 40,600 Maintenance and Operations - 7,900 - 18,000 Capital Outlay - - - - - Subtotal - 48,500 27,900 58,600 Alcoholic Beverage Control - 473 Personnel Services 37,126 40,500 10,100 40,500 Maintenance and Operations 3,457 5,500 - 5,500 Capital Outlay - - - - - Subtotal 40,583 46,000 10,100 46,000 Tobacco Tax Act 2016 - 474 Personnel Services 65,041 119,700 83,300 124,100 Maintenance and Operations - 10,100 2,000 10,100 Capital Outlay - - - - - State Asset Forfeiture - 555 Personnel Services - - - - - Maintenance and Operations -	Subtotal	_	-	_	77,900
Maintenance and Operations - 7,900 - 18,000 Capital Outlay - 5,500 - 5,500 - - 5,500 -	Office of Traffic Safety Grant - 472				
Capital Outlay - 5,500 - 5,500 - 5,500 - 5,500 - 5,500 - - 5,500 - - 5,500 -	Personnel Services	-	40,600	27,900	40,600
Subtotal - 48,500 27,900 58,600	Maintenance and Operations	-	7,900	-	18,000
Alcoholic Beverage Control - 473 Personnel Services 37,126 40,500 10,100 40,500 Maintenance and Operations 3,457 5,500 - 5,500 Capital Outlay - - - - - Subtotal 40,583 46,000 10,100 46,000 Tobacco Tax Act 2016 - 474 Personnel Services 65,041 119,700 83,300 124,100 Maintenance and Operations - 10,100 2,000 10,100 Capital Outlay - - - - - State Asset Forfeiture - 555 Personnel Services - - - - - Maintenance and Operations - 2,700 - 2,900 Capital Outlay - - - - - Capital Outlay - - - - -	Capital Outlay	-	-	-	-
Personnel Services 37,126 40,500 10,100 40,500 Maintenance and Operations 3,457 5,500 - 5,500 Capital Outlay - <t< td=""><td>Subtotal</td><td></td><td>48,500</td><td>27,900</td><td>58,600</td></t<>	Subtotal		48,500	27,900	58,600
Maintenance and Operations 3,457 5,500 - 5,500 Capital Outlay - - - - - Subtotal 40,583 46,000 10,100 46,000 Tobacco Tax Act 2016 - 474 Personnel Services 65,041 119,700 83,300 124,100 Maintenance and Operations - 10,100 2,000 10,100 Capital Outlay - - - - - State Asset Forfeiture - 555 - - - - - - Personnel Services - - - - - - - Maintenance and Operations - 2,700 - 2,900 Capital Outlay - - - - - -	Alcoholic Beverage Control - 473				
Capital Outlay -	Personnel Services	37,126	40,500	10,100	40,500
Subtotal 40,583 46,000 10,100 46,000 Tobacco Tax Act 2016 - 474 Personnel Services 65,041 119,700 83,300 124,100 Maintenance and Operations - 10,100 2,000 10,100 Capital Outlay - - - - - State Asset Forfeiture - 555 - - - - - Personnel Services - - - - - Maintenance and Operations - 2,700 - 2,900 Capital Outlay - - - - -	Maintenance and Operations	3,457	5,500	-	5,500
Tobacco Tax Act 2016 - 474 Personnel Services 65,041 119,700 83,300 124,100 Maintenance and Operations - 10,100 2,000 10,100 Capital Outlay - - - - - Subtotal 65,041 129,800 85,300 134,200 State Asset Forfeiture - 555 Personnel Services - - - - - Maintenance and Operations - 2,700 - 2,900 Capital Outlay - - - - -	Capital Outlay	<u>-</u>	-	-	
Personnel Services 65,041 119,700 83,300 124,100 Maintenance and Operations - 10,100 2,000 10,100 Capital Outlay - - - - - - Subtotal 65,041 129,800 85,300 134,200 State Asset Forfeiture - 555 Personnel Services - - - - - Maintenance and Operations - 2,700 - 2,900 Capital Outlay - - - - -	Subtotal	40,583	46,000	10,100	46,000
Maintenance and Operations - 10,100 2,000 10,100 Capital Outlay -	Tobacco Tax Act 2016 - 474				
Capital Outlay -	Personnel Services	65,041	119,700	83,300	124,100
Subtotal 65,041 129,800 85,300 134,200 State Asset Forfeiture - 555 Personnel Services -	Maintenance and Operations	-	10,100	2,000	10,100
State Asset Forfeiture - 555 Personnel Services - - - - - - - - 2,700 - 2,900 -<	Capital Outlay	-	-	-	-
Personnel Services - - - - - - - 2,900 - 2,900 - </td <td>Subtotal</td> <td>65,041</td> <td>129,800</td> <td>85,300</td> <td>134,200</td>	Subtotal	65,041	129,800	85,300	134,200
Personnel Services - - - - - - - 2,900 - 2,900 - </td <td>State Asset Forfeiture - 555</td> <td></td> <td></td> <td></td> <td></td>	State Asset Forfeiture - 555				
Capital Outlay	Personnel Services	-	_	_	-
Capital Outlay	Maintenance and Operations	-	2,700	_	2,900
Subtotal - 2,700 - 2,900	•	-	-	-	-
	Subtotal	-	2,700	-	2,900

	F	Actual -Y 2018-19	Amended Budget -Y 2019-20		Estimated Actual FY 2019-20	F	Adopted Budget TY 2020-21
SLESF Grant - 600							
Personnel Services		59,812	86,200		60,900		86,200
Maintenance and Operations		28,339	35,000		67,100		42,900
Capital Outlay		-	-		-		-
Subtotal		88,151	121,200		128,000		129,100
TOTAL							
Personnel Services		9,881,304	11,286,600		10,735,800		11,548,900
Maintenance and Operations		3,070,270	2,143,800		2,061,200		2,177,400
Capital Outlay		7,500	12,500		12,600		7,500
TOTAL	\$	12,959,074	\$ 13,442,900	\$	12,809,600	\$	13,733,800
EXPENDITURES BY FUND							
General Fund - 001	\$	11,240,174	\$ 12,727,700	\$	12,210,200	\$	12,974,400
Special Projects - 004		-	73,700		73,700		73,700
Supplemental Law Enforcement - 009		88,151	121,200		128,000		129,100
Detention Center - 010		7,458	20,000		15,000		20,000
State Asset Forfeiture - 011		-	2,700		-		2,900
Federal Asset Forfeiture - 013		207,348	262,300		229,800		212,000
Pension Obligation Debt Service - 027		1,307,203	3,000		17,600		-
Police Grants - 075		108,740	232,300		135,300		321,700
TOTAL	\$	12,959,074	\$ 13,442,900	\$	12,809,600	\$	13,733,800

POLICE

PROGRAM:	021 EOC								
FUND:	001 General Fu	nd							
Description	Account Number		Actual 2018-19		amended Budget Y 2019-20		stimated Actual / 2019-20		Adopted Budget / 2020-21
PERSONNEL SERVICES									
Full-time Salaries	001-021-40001	\$	119,874	\$	126,500	\$	170,200	\$	126,500
Special Pay	001-021-40001	Φ	119,074	Φ	120,500	Φ	1,000	Φ	120,500
Over-Time	001-021-40002		675		1,000		2,000		1,000
Holiday Pay	001-021-40005		5,246		8,600		3,200		9,000
Cell Phone Allowance	001-021-40009		1,170		1,200		700		9,000
Deferred Compensation-Cafeteria	001-021-40010		5,815		1,200		700		_
PERS Retirement	001-021-40010		53,555		62,600		70,900		72,100
Medical Insurance	001-021-40014		4,724		8,300		14,400		19,200
Medicare Insurance	001-021-40017		2,092		2,200		2,900		2,100
Life and Disability	001-021-40018		2,099		1,000		1,000		1,000
Uniform Allowance	001-021-40020		1,000		1,000		1,300		1,000
Annual Education	001-021-40021		4,500		4,500		6,300		4,500
Cafeteria Taxable	001-021-40023		2,156		4,300		2,300		-
Comptime Buy/Payout	001-021-40026		-		4,300		-		-
Vacation Buy/Payout	001-021-40027		4,498		-		2,400		4,900
Medical Waiver	001-021-40033		485		-		-		-
TOTAL PERSONNEL SERVICE	S	\$	207,889	\$	225,500	\$	278,600	\$	241,300
MAINTENANCE AND OPERATION	IS								
Training and Meetings	001-021-40400	\$	2,027	\$	5,000	\$	3,100	\$	7,500
Equipment and Materials	001-021-40700	~	1,666	*	5,700	*	1,500	~	5,700
Special Departmental	001-021-40800		(195)		5,300		5,000		10,000
Contract Professional	001-021-44000		38,512		14,100		7,500		9,500
TOTAL MAINTENANCE AND O		\$	42,010	\$	30,100	\$	17,100	\$	32,700
TOTAL EXPENDITURES		\$	249,899	\$	255,600	\$	295,700	\$	274,000

Explanation of Significant Accounts:

Training and Meetings	001-021-40400	California Emergency Services Association, Emergency Management training, CPR/first aid training, mature driver recertification, meeting and table top exercise expenses
Equipment and Materials	001-021-40700	EOC enhancements and maintenance, RACES radio equipment, CERT vehicle and trailer expenses and supplies, VIPS event, and miscellaneous
Special Departmental	001-021-40800	Emergency food kits, water, supplies, RACES and CERT uniform, emergency preparedness flyers, and citizens academy
Contract Professional	001-021-44000	National Night Out, Neighbor for Neighbor, Emergency Prop Expo Health Fair, Nixle, emergency situation services, and fingerprinting of new VIPS & CERT members

POLICE

PROGRAM:	022 PD Field Services								
FUND:	001 General Fu	na							
Description	Account Number	F	Actual Y 2018-19		Amended Budget Y 2019-20		Estimated Actual Y 2019-20		Adopted Budget Y 2020-21
PERSONNEL SERVICES									
Full-time Salaries	001-022-40001	\$	3,884,357	\$	4,600,000	\$	4,317,300	\$	4,581,900
Special Pay	001-022-40002	•	18,324		15,000	•	13,700	-	10,000
Over-time	001-022-40003		333,905		305,000		265,600		300,000
Part-time	001-022-40004		108,980		12,000		89,800		2,100
Holiday Pay	001-022-40005		243,826		320,000		224,700		301,500
Tuition Reimbursement	001-022-40007		11,741		11,500		9,000		11,500
Cell Phone Allowance	001-022-40009		12,716		11,800		11,600		13,000
Deferred Compensation-Cafeteria	001-022-40010		17,504		-		-		-
PERS Retirement	001-022-40012		1,703,034		2,118,800		2,032,300		2,213,200
PARS Retirement	001-022-40013		156		200		200		200
Medical Insurance	001-022-40014		448,544		498,500		439,400		448,900
AFLAC Insurance-Cafeteria	001-022-40015		3,431		3,400		6,000		7,300
Medicare Insurance	001-022-40017		72,005		80,600		76,000		81,500
Life and Disability	001-022-40018		30,875		35,300		32,900		35,300
Uniform Allowance	001-022-40020		31,365		35,600		33,800		34,600
Annual Education	001-022-40021		117,666		122,900		125,200		142,700
Flexible Spending - Cafeteria	001-022-40022		867		-		1,700		3,200
Cafeteria Taxable	001-022-40023		25,860		37,800		49,200		48,100
Comptime Buy/Payout	001-022-40026		12,765		14,100		13,200		34,800
Vacation Buy/Payout	001-022-40027		127,462		43,700		116,200		73,200
Sick Payout	001-022-40028		91,405		-		26,700		-
Unemployment	001-022-40030		24		-		100		-
Medical Waiver	001-022-40033		18,173		34,700		42,800		59,200
TOTAL PERSONNEL SERVICE	S	\$	7,314,985	\$	8,300,900	\$	7,927,400	\$	8,402,200
MAINTENANCE AND OPERATIONS									
Training and Meetings	001-022-40400	\$	27,618	\$	60,000	\$	30,000	\$	48,300
TOTAL MAINTENANCE AND OPERATIONS		\$	27,618	\$	60,000	\$	30,000	\$	48,300
TOTAL EXPENDITURES		\$	7,342,603	\$	8,360,900	\$	7,957,400	\$	8,450,500

Explanation of Significant Accounts:

Training and Meetings 001-022-40400

Non-Post and POST training, FBI, UC Regents, reserve officer training, CA Specialized Training Institute, CA Peace Officers Assoc., CA Narcotic Officers Assoc., peer support program, OCSD, motor training, Command College, traffic, narcotics, hostages, SLI Role of Chief, Amorer, Juvenile Justice, Crisis Communications, CAD/RMS, National Academy and basic officer skill updates

POLICE

PROGRAM: 023 PD Support Services
FUND: 001 General Fund - Support Services

Description	Account Number	F	Actual Y 2018-19		Amended Budget Y 2019-20		Estimated Actual Y 2019-20		Adopted Budget Y 2020-21
PERSONNEL SERVICES									
Full-time Salaries	001-023-40001	\$	452,322	\$	515,100	\$	464,200	\$	546,500
Over-time	001-023-40003	*	23,032	Ψ.	7,000	*	30,400	Ψ.	7,000
Part-time	001-023-40004		72,456		89,100		62,000		90,900
Tuition Reimbursement	001-023-40007		14,044		10,000		3,000		3,000
Cell Phone Allowance	001-023-40009		900		900		900		900
Deferred Compensation-Cafeteria	001-023-40010		3,194		-		-		-
Deferred Compensation	001-023-40011		7,353		8,400		6,400		8,000
PERS Retirement	001-023-40012		95,146		114,100		104,300		134,000
PARS Retirement	001-023-40013		939		1,200		800		1,200
Medical Insurance	001-023-40014		58,801		77,800		63,600		90,400
AFLAC Insurance-Cafeteria	001-023-40015		2,554		3,100		4,500		4,500
Medicare Insurance	001-023-40017		8,318		9,400		8,300		10,000
Life and Disability	001-023-40018		4,990		5,200		4,500		5,500
Uniform Allowance	001-023-40020		3,120		3,100		3,400		3,500
Flexible Spending - Cafeteria	001-023-40022		588		300		400		500
Cafeteria Taxable	001-023-40023		4,542		6,900		6,100		5,200
Comptime Buy/Payout	001-023-40026		2,556		300		1,700		9,000
Vacation Buy/Payout	001-023-40027		6,384		10,200		3,400		11,200
Health Wellness Program	001-023-40032						1,300		1,300
Medical Waiver	001-023-40033		1,836		2,700		2,000		1,300
TOTAL PERSONNEL SERVICES	S	\$	763,075	\$	864,800	\$	771,200	\$	933,900
MAINTENANCE AND OPERATION	S								
Office Supplies	001-023-40100	\$	13,176	\$	15,000	\$	15,000	\$	15,000
Memberships and Dues	001-023-40300		1,695		3,600		3,400		3,300
Training and Meetings	001-023-40400		4,428		7,500		2,100		7,500
Equipment and Materials	001-023-40700		67,716		68,000		61,200		49,300
Special Departmental	001-023-40800		44,038		74,200		48,300		54,500
Vehicles Leasing	001-023-40804		-		800		-		800
Telephone	001-023-41000		60,327		62,000		65,700		70,000
Gas	001-023-41010		3,782		3,500		3,800		3,800
Electricity	001-023-41020		61,637		62,000		64,000		64,000
Rental/Lease Equip	001-023-42000		15,277		35,700		20,500		34,300
Contract Professional	001-023-44000		81,788		72,200		74,000		76,100
Intergovernmental	001-023-45000		94,322		108,600		108,000		116,200
TOTAL MAINTENANCE AND O	PERATIONS	\$	448,186	\$	513,100	\$	466,000	\$	494,800
CAPITAL OUTLAY									
Furniture and Fixtures	001-023-48010	\$	7,500	\$	12,500	\$	12,600	\$	7,500
TOTAL CAPITAL OUTLAY		\$	7,500	\$	12,500	\$	12,600	\$	7,500
TOTAL EXPENDITURES		\$	1,218,761	\$	1,390,400	\$	1,249,800	\$	1,436,200
		_							

POLICE FY 2020-2021

PROGRAM:	023 PD Support Services
FUND:	001 General Fund - Support Services

Explanation of Significant Accounts:

Office Supplies Memberships and Dues	001-023-40100 001-023-40300	Office Supplies, custom file folders, and postage CA Police Chiefs Assoc., CA Peer Support Assoc., CA Emergency Service Assoc., FBI National Academy Assoc., International Assoc. of Emergency Manager, OC Chiefs & Sheriffs Assoc., International Assoc. of Police Chief, IAPE, CAPE, CLEARS, CCCUG, CATO, CA Homicide In. Assoc., OC training Mgr. Assoc., SCCIA, CA Narcotics Officers Assoc., Sungard, and Nat. Tactical Officers Assoc.
Training and Meetings	001-023-40400	Non-POST property and evidence, records, notary, office training, computer training, court, and time management
Equipment/Materials	001-023-40700	Taser, vehicle code books, flares, radar gun, radio and lithium batteries, audio recorders and supplies, small computer peripherals, medical supplies, latex gloves, ID card supplies, kitchen supplies, penal and vehicle code books, and 3 radios & charges for new hires
Special Departmental	001-023-40800	Ammunition, uniforms, badges, boots, equipment, property supplies, property supplies, print jobs, forms, volunteer expenses, ceremony and promotion, equipment repairs, body armor, riot helmets, intoximeter supplies and repair, NARCAN, laser recertification, and Susteen Forensic
Rental/Lease Equipment	001-023-42000	Code 5 group, Direct TV, CLEAR, Pitney Bowes, De Lage Landen, C3 Office Solutions, and FLOCK LPR
Contract Professional	001-023-44000	DUI blood and breath tests, fingerprinting, Phoenix, sexual assault examinations, background investigation and polygraph, Convergint, transcription, biohazard, Safeshred, Corodata, TCTI, Vigilant, thermal property freezer maintenance, Copware. PUMA, and trauma intervention program
Intergovernmental	001-023-45000	West Covina Systems Group, County Prosecution Assessment fees, OC radio repairs, range fees, mobile command post, OCSD Communication 800MHz, AFIS shared cost, and OCATS
Furniture and Fixtures	001-023-48010	Furniture and fixtures

POLICE

PROGRAM: FUND:	024 Jail Operati 001 General Fu								
Description	Account Number		Actual / 2018-19		Amended Budget Y 2019-20		stimated Actual Y 2019-20		Adopted Budget Y 2020-21
PERSONNEL SERVICES									
Full-time Salaries	001-024-40001	\$	545,107	\$	562,500	\$	560,600	\$	576,200
Over-time	001-024-40003	•	29,546	•	20,000	•	29,500	•	20,000
Holiday Pay	001-024-40005		8,782		9,700		4,000		9,600
Cell Phone Allowance	001-024-40009		784		1,000		900		1,000
Deferred Compensation-Cafeteria	001-024-40010		1,229		-		-		-
Deferred Compensation	001-024-40011		3,494		4,100		4,100		4,200
PERS Retirement	001-024-40012		138,708		159,800		158,600		179,600
Medical Insurance	001-024-40014		105,576		105,200		105,000		109,600
Medicare Insurance	001-024-40017		8,780		9,000		9,200		9,300
Life and Disability	001-024-40018		5,406		5,200		5,100		5,400
Uniform Allowance	001-024-40020		5,558		5,500		6,400		7,100
Annual Education	001-024-40021		5,266		4,900		4,900		4,900
Flexible Spending - Cafeteria	001-024-40022		287		-		-		-
Cafeteria Taxable	001-024-40023		3,108		4,900		5,900		6,700
Comptime Buy/Payout	001-024-40026		6,992		3,400		11,700		9,200
Vacation Buy/Payout	001-024-40027		1,358		4,100		7,100		4,600
Medical Waiver	001-024-40033		1,163		1,900		1,000		-
TOTAL PERSONNEL SERVICE	S	\$	871,144	\$	901,200	\$	914,000	\$	947,400
MAINTENANCE AND OPERATION	ıs								
Office Supplies	001-024-40100	\$	650	\$	600	\$	200	\$	600
Memberships and Dues	001-024-40300	•	-	•	1,000	•	-		500
Training and Meetings	001-024-40400		4,201		4,000		2,900		6,600
Equipment and Materials	001-024-40700		6,089		8,700		6,000		6,200
Special Departmental	001-024-40800		265		4,500		1,800		3,000
Telephone .	001-024-41000		806		1,400		700		800
Contract Professional	001-024-44000		33,104		40,000		42,900		48,100
TOTAL MAINTENANCE AND O	TOTAL MAINTENANCE AND OPERATIONS		45,115	\$	60,200	\$	54,500	\$	65,800
TOTAL EXPENDITURES		\$	916,259	\$	961,400	\$	968,500	\$	1,013,200

Explanation of Significant Accounts:

Memberships and Dues	001-024-40300	Newport Harbor Bar Assoc., CA Jail Programs Assoc., American Correctional Assoc., LA County Bar Assoc., and Riverside County Bar Assoc.
Training and Meetings	001-024-40400	STC, Federal, State, and miscellaneous
Equipment/Materials	001-024-40700	Plumbing, fixtures, lighting, replacement cameras, cleaning materials, and polishing equipment
Special Departmental	001-024-40800	Uniforms, badges, and STC Core course uniform/materials
Contract Professional	001-024-44000	Contract physician, nurse, and meal vendor; maintenance contractual services; and GPS furlough inmate services.

PROGRAM:	025 Parking En		ment								
FUND:	001 General Fu	nd									
Description	Account Number				Actual FY 2018-19		Amended Budget FY 2019-20		stimated Actual / 2019-20		Adopted Budget / 2020-21
PERSONNEL SERVICES											
Full-time Salaries	001-025-40001	\$	219,122	\$	239,100	\$	237,200	\$	245,800		
Special Pay	001-025-40002	Ψ	126	Ψ	-	Ψ	-	Ψ	- 10,000		
Over-time	001-025-40003		4,473		5,000		3,700		5,000		
Part-Time	001-025-40004		31,912		121,000		72,800		113,900		
Holiday Pay	001-025-40005		352		1,400		900		1,300		
Cell Phone Allowance	001-025-40009		-		100		100		100		
Deferred Compensation-Cafeteria	001-025-40010		18		-		-		-		
Deferred Compensation	001-025-40011		2,435		2,100		2,100		2,200		
PERS Retirement	001-025-40012		57,120		70,100		69,700		78,900		
PARS Retirement	001-025-40013		409		1,600		900		1,500		
Medical Insurance	001-025-40014		29,870		31,300		31,900		34,300		
AFLAC Insurance-Cafeteria	001-025-40015		777		500		800		900		
Medicare Insurance	001-025-40017		3,848		5,500		4,800		5,500		
Life and Disability	001-025-40018		2,450		2,400		2,300		2,400		
Uniform Allowance	001-025-40020		2,382		2,400		2,900		3,200		
Annual Education	001-025-40021		254		600		600		600		
Flexible Spending - Cafeteria	001-025-40022		-		-		-		-		
Cafeteria Taxable	001-025-40023		321		300		200		_		
Comptime Buy/Payout	001-025-40026		-		-		700		_		
Vacation Buy/Payout	001-025-40027		_		_		4,300		700		
Sick Payout	001-025-40027		_		_		3,600		700		
Unemployment	001-025-40030		(161)		_		3,000		_		
Medical Waiver	001-025-40030		4,895		5,500		4,800		4,000		
TOTAL PERSONNEL SERVICE		\$	360,603	\$	488,900	\$	444,300	\$	500,300		
101/12 1 ENGONNEE GENVIGE		—	000,000	Ψ	100,000	Ψ	111,000	Ψ	000,000		
MAINTENANCE AND OPERATION	IS										
Office Supplies	001-025-40100	\$	12,996	\$	14,000	\$	10,000	\$	14,000		
Memberships and Dues	001-025-40300		250		1,500		-		500		
Training and Meetings	001-025-40400		-		500		200		500		
Equipment and Materials	001-025-40700		69		8,400		1,000		8,300		
Special Departmental	001-025-40800		2,347		5,000		11,000		4,000		
Telephone	001-025-41000		-		-		700		800		
Contract Professional	001-025-44000		69,322		138,500		109,000		109,100		
Intergovernmental	001-025-45000		234,569		240,000		300,000		300,000		
TOTAL MAINTENANCE AND O	PERATIONS	\$	319,553	\$	407,900	\$	431,900	\$	437,200		
TOTAL EXPENDITURES		\$	680,156	\$	896,800	\$	876,200	\$	937,500		

POLICE FY 2020-2021

PROGRAM:	025 Parking Enforcement
FUND:	001 General Fund

Explanation of Significant Accounts:

Office Supplies	001-025-40100	Office supplies and parking permits (NAFCO)
Memberships and Dues	001-025-40300	Cal Public Parking Assoc. and National Parking Assoc.
Training and Meetings	001-025-40400	CPPA conference and NPA conference
Equipment/Materials	001-025-40700	TSC ticket stock and enforcement tools
Special Departmental	001-025-40800	Uniforms, badges and parking meter repair
Contract Professional	001-025-44000	Data Ticket, handheld software maintenance, citation and
		hearings
Intergovernmental	001-025-45000	Orange County citation processing
0		

PROGRAM:	035 West Comn	n						
FUND:	001 General Fu	nd						
Description	Account Number	Amended Estimated Actual Budget Actual FY 2018-19 FY 2019-20 FY 2019-20		Actual	Adopted Budget FY 2020-21			
MAINTENANCE AND OPERATION	IS							
West Comm	001-035-46000	\$	832,496	\$ 862,600	\$	862,600	\$	863,000
TOTAL MAINTENANCE AND OPERATIONS		\$	832,496	\$ 862,600	\$	862,600	\$	863,000
TOTAL EXPENDITURES		\$	832,496	\$ 862,600	\$	862,600	\$	863,000

PROGRAM:	223 Special Projects									
FUND:	004 Special Projects									
Description	Account Number	Actual FY 2018-19		Amended Budget FY 2019-20		Estimated Actual FY 2019-20			Adopted Budget Y 2020-21	
MAINTENANCE AND OPERATION										
BSCC Grant - PD	004-223-41501	\$	-	\$	72,000	\$	72,000	\$	72,000	
AB109	004-223-41503				1,700		1,700		1,700	
TOTAL MAINTENANCE AND OPERATIONS		\$	-	\$	73,700	\$	73,700	\$	73,700	
TOTAL EXPENDITURES		\$	-	\$	73,700	\$	73,700	\$	73,700	

PROGRAM:	600 SLESF Grant									
FUND:	009 Supplemen	tal La	w Enforce	mei	nt Services	Gra	nt			
Description	Account Number		Amended Actual Budget FY 2018-19 FY 2019-20				stimated Actual Y 2019-20	ı	Adopted Budget ' 2020-21	
PERSONNEL SERVICES										
Over-time - SLESF Grant	009-600-40003	\$	58,859	\$	85,000	\$	60,000	\$	85,000	
Deferred Comp - Cafeteria	009-600-40010		118		-		-		-	
AFLAC Cafeteria	009-600-40015		8		-		-		-	
Medicare Insurance	009-600-40017		827		1,200		900		1,200	
TOTAL PERSONNEL SERVICES	3	\$	59,812	\$	86,200	\$	60,900	\$	86,200	
MAINTENANCE AND OPERATIONS	3									
Training and Meetings SLESF Grant	009-600-40400	\$	3,873	\$	10,000	\$	20,000	\$	10,000	
Equipment/Materials	009-600-40700		24,466		17,900		40,000		25,000	
Intergovernmental	009-600-45000		-		7,100		7,100		7,900	
TOTAL MAINTENANCE AND OPERATIONS		\$	28,339	\$	35,000	\$	67,100	\$	42,900	

Explanation of Significant Accounts:

TOTAL EXPENDITURES

Training and Meetings	009-600-40400	Rifle training, SWAT, and special program training
Equipment/Materials	009-600-40700	SWAT, community policing equipment, and frontline equipment
Intergovernmental	009-600-45000	Integrated Law and Justice Agency for Orange County (Brea)

\$

88,151

121,200 \$

128,000

129,100

POLICE

PROGRAM: 024 Jail Operations
FUND: 010 Inmate Welfare Fund

Description	Account Number	-	Actual 2018-19	Budget Actua		stimated Actual Y 2019-20	Adopted Budget FY 2020-2		
MAINTENANCE AND OPERATION	S								
Equipment/Materials	010-024-40700	\$	5,045	\$	10,000	\$	7,000	\$	10,000
Special Departmental	010-024-40800		2,413		10,000		8,000		10,000
TOTAL MAINTENANCE AND OPERATIONS		\$	7,458	\$	20,000	\$	15,000	\$	20,000
TOTAL EXPENDITURES		\$	7,458	\$	20,000	\$	15,000	\$	20,000

Explanation of Significant Accounts:

Equipment/Materials 010-024-40700 Equipment/materials to benefit inmates

Special Departmental 010-024-40800 Commissary

POLICE

PROGRAM: FUND:	555 State Asset Forfeiture 011 State Asset Forfeiture									
Description	Account Number		Amended Estimated Actual Budget Actual FY 2018-19 FY 2019-20 FY 2019-20		Adopted Budget FY 2020-21					
MAINTENANCE AND OPERA	TIONS									
Equipment and Materials Special Departmental	011-555-40700 011-555-40800	\$	-	\$	1,400 1,300	\$	-	\$	1,500 1,400	
TOTAL MAINTENANCE AN	ID OPERATIONS	\$	-	\$	2,700	\$	-	\$	2,900	
TOTAL EXPENDITURES		\$	_	\$	2,700	\$	_	\$	2,900	

Explanation of Significant Accounts:

Equipment/Materials Special Departmental 011-555-40700 Frontline equipment

Travel and extradition expenses 011-555-40800

PROGRAM: FUND:	111 Federal Asset Forfeiture 013 Federal Asset Forfeiture									
Description	Account Number	Actual FY 2018-19		Amended Budget FY 2019-20		Estimated Actual FY 2019-20			Adopted Budget / 2020-21	
PERSONNEL SERVICES										
Full-time Salaries	013-111-40001	\$	113,536	\$	116,000	\$	122,600	\$	109,200	
Temporary Special Pay	013-111-40002	•	508	•	1,000		500	•	1,000	
Overtime	013-111-40003		7,578		10,000		400		10,000	
Holiday Pay	013-111-40005		7,918		8,200		4,700		7,800	
Cell Allowance	013-111-40009		180		-		1,200		-	
Deferred Comp - Cafeteria	013-111-40010		5,428		-		-		-	
PERS Retirement	013-111-40012		51,731		58,900		59,300		17,400	
Medical Insurance	013-111-40014		-		-		100		9,800	
Medicare Insurance	013-111-40017		2,107		2,300		2,200		2,000	
Life and Disability	013-111-40018		1,050		1,000		1,000		1,000	
Uniform Allowance	013-111-40020		1,000		1,000		1,000		1,000	
Annual Education	013-111-40021		3,808		4,500		4,500		4,500	
Cafeteria Taxable	013-111-40023		-		-		-		2,800	
Comp Time Buy/Payout	013-111-40026		-		2,800		2,800		-	
Vacation Buy/Payout	013-111-40027		-		-		5,000		-	
Medical Waiver	013-111-40033		6,785		12,600		12,800		-	
TOTAL PERSONNEL SERVICE	S	\$	201,629	\$	218,300	\$	218,100	\$	166,500	
MAINTENANCE AND OPERATION	S									
Training and Meetings	013-111-40400	\$	2,340	\$	15,000	\$	11,000	\$	15,000	
Equipment and Materials	013-111-40700		3,379		14,000		700		15,500	
Special Departmental	013-111-40800		-		15,000		-		15,000	
TOTAL MAINTENANCE AND O	PERATIONS	\$	5,719	\$	44,000	\$	11,700	\$	45,500	
TOTAL EXPENDITURES		\$	207,348	\$	262,300	\$	229,800	\$	212,000	

Explanation of Significant Accounts:

013-111-40400	CA Narcotics Officer Assoc. conference, drug recognition
	expert, and school resource officer training
013-111-40700	Furniture, offices supplies, and equipment
013-111-40800	Extradition and detention center improvements

PROGRAM: FUND:	022 Field Services 027 Pension Obligation Bond									
Description	Account Number	F	Actual Y 2018-19	Amended Budget FY 2019-20			stimated Actual Y 2019-20	В	lopted udget 2020-21	
MAINTENANCE AND OPERATI	ONS									
Contract Professional	027-022-44000	\$	6,000	\$	3,000	\$	3,000	\$	-	
Transfer Out - Operation	027-022-47002		-		-		14,600		-	
D/S Pmt Safety - Principal	027-022-47888		1,263,000		-		-		-	
Interest Payment - Safety	027-022-47999		38,203		-		-		-	
TOTAL MAINTENANCE AND OPERATIONS		\$	1,307,203	\$	3,000	\$	17,600	\$	-	
TOTAL EXPENDITURES		\$	1,307,203	\$	3,000	\$	17,600	\$	-	

PROGRAM:	442 Bulletproof Vest Partnership								
FUND:	075 Police Grants								
Description	Account Number		tual 018-19	Е	mended Budget 2019-20	_	stimated Actual 7 2019-20	I	Adopted Budget ' 2020-21
MAINTENANCE AND OPERATION	IS								
Equipment/Materials	075-442-40700	\$	3,116	\$	8,000	\$	12,000	\$	5,000
TOTAL MAINTENANCE AND OPERATIONS		\$	3,116	\$	8,000	\$	12,000	\$	5,000
TOTAL EXPENDITURES		\$	3,116	\$	8,000	\$	12,000	\$	5,000

PROGRAM: FUND:	469 Board of State and Community Corrections 075 Police Grants								
Description	Account Number	Actual FY 2018-19	Amended Budget FY 2019-20	Estimated Actual FY 2019-20	Adopted Budget FY 2020-21				
PERSONNEL SERVICES									
Overtime - BSCC	075-469-40003	\$ -	\$ -	\$ -	\$ 65,000				
Medicare	075-469-40017		-	-	900				
TOTAL PERSONNEL SERVICE	S	\$ -	\$ -	\$ -	\$ 65,900				
MAINTENANCE AND OPERATION	IS								
Training and Meetings	075-469-40400	\$ -	\$ -	\$ -	\$ 4,000				
Equipment/Materials	075-469-40700		-	-	8,000				
TOTAL MAINTENANCE AND C	PERATIONS	\$ -	\$ -	\$ -	\$ 12,000				
TOTAL EXPENDITURES		\$ -	\$ -	\$ -	\$ 77,900				

PROGRAM: FUND:	472 Office of Tr 075 Police Grar		Gra	ant				
Description	Account Number	Actual FY 2018-		E	mended Budget ' 2019-20	_	stimated Actual Y 2019-20	Adopted Budget Y 2020-21
PERSONNEL SERVICES								
Over-time - OTS	075-472-40003	\$	-	\$	40,000	\$	27,500	\$ 40,000
Medicare Insurance	075-472-40017		-		600		400	600
TOTAL PERSONNEL SERVICE	S	\$	-	\$	40,600	\$	27,900	\$ 40,600
MAINTENANCE AND OPERATION	S							
Equipment and Materials	075-472-40700	\$	-	\$	7,900	\$	-	\$ 18,000
TOTAL MAINTENANCE AND O	PERATIONS	\$	-	\$	7,900	\$	-	\$ 18,000
TOTAL EXPENDITURES		\$	-	\$	48,500	\$	27,900	\$ 58,600

PROGRAM: FUND:	473 Alcoholic B 075 Police Gran		age Contro	ol			
Description	Account Number	_	Actual 2018-19	_	Amended Budget Y 2019-20	stimated Actual Y 2019-20	Adopted Budget Y 2020-21
PERSONNEL SERVICES							
Overtime	075-473-40003	\$	36,603	\$	39,900	\$ 10,000	\$ 39,900
Medicare Insurance	075-473-40017		523		600	100	600
TOTAL PERSONNEL SERVICE	ES .	\$	37,126	\$	40,500	\$ 10,100	\$ 40,500
MAINTENANCE AND OPERATION	NS						
Training & Meetings - ABC	075-473-40400	\$	961	\$	2,500	\$ -	\$ 2,500
Equipment & Materials	075-473-40700		2,496		2,500	-	2,500
Special Department - Grants	075-473-40800		-		500	-	500
TOTAL MAINTENANCE AND (PERATIONS	\$	3,457	\$	5,500	\$ -	\$ 5,500
TOTAL EXPENDITURES		\$	40,583	\$	46,000	\$ 10,100	\$ 46,000

PROGRAM:	474 Tobacco Ta	ax Ac	t 2016			
FUND:	075 Police Grar	nts				
Description	Account Number	_	Actual 2018-19	mended Budget Y 2019-20	stimated Actual Y 2019-20	Adopted Budget Y 2020-21
PERSONNEL SERVICES						
Overtime	075-474-40003	\$	64,133	\$ 118,000	\$ 82,100	\$ 122,300
Medicare	075-474-40017		908	1,700	1,200	1,800
TOTAL PERSONNEL SERVICE	S	\$	65,041	\$ 119,700	\$ 83,300	\$ 124,100
MAINTENANCE AND OPERATION	IS					
Equipment / Materials	075-474-40700	\$	-	\$ 7,000	\$ 1,000	\$ 7,000
Special Department	075-474-40800		-	3,100	1,000	3,100
TOTAL MAINTENANCE AND O	PERATIONS	\$	-	\$ 10,100	\$ 2,000	\$ 10,100
TOTAL EXPENDITURES		\$	65,041	\$ 129,800	\$ 85,300	\$ 134,200

Summary of Appropriations by Account

Description	Account Number	Actual FY 2018-19	Amended Budget FY 2019-20	Estimated Actual FY 2019-20	Adopted Budget FY 2020-21
PERSONNEL SERVICES					
Full-time Salaries	40001	\$ 5,334,318	\$ 6,159,200	\$ 5,872,100	\$ 6,186,100
Special Pay	40002	18,958	16,000	15,200	11,000
Over-Time	40003	558,804	630,900	511,200	695,200
Part-time	40004	213,348	222,100	224,600	206,900
Holiday Pay	40005	266,124	347,900	237,500	329,200
Tuition Reimbursement	40007	25,785	21,500	12,000	14,500
Cell Phone Allowance	40009	15,750	15,000	15,400	15,000
Deferred Compensation-Cafeteria	40010	33,306	-	-	-
Deferred Compensation	40011	13,282	14,600	12,600	14,400
PERS Retirement	40012	2,099,294	2,584,300	2,495,100	2,695,200
PARS Retirement	40013	1,504	3,000	1,900	2,900
Medical Insurance	40014	647,515	721,100	654,400	712,200
AFLAC Insurance-Cafeteria	40015	6,770	7,000	11,300	12,700
Medicare Insurance	40017	99,408	113,100	106,000	115,500
Life and Disability	40018	46,870	50,100	46,800	50,600
Uniform Allowance	40020	44,425	48,600	48,800	50,400
Annual Education	40021	131,494	137,400	141,500	157,200
Flexible Spending - Cafeteria	40022	1,742	300	2,100	3,700
Cafeteria Taxable	40023	35,987	54,200	63,700	62,800
Comptime Buy/payout	40026	22,313	24,900	30,100	53,000
Vacation Buy/Payout	40027	139,702	58,000	138,400	94,600
Sick Payout	40028	91,405	-	30,300	-
Unemployment	40030	(137)	-	100	-
Health and Wellness Program	40032	-	-	1,300	1,300
Medical Waiver	40033	33,337	57,400	63,400	64,500
TOTAL PERSONNEL SERVICES		9,881,304	11,286,600	10,735,800	11,548,900
MAINTENANCE AND OPERATIONS					
Office Supplies	40100	26,822	29,600	25,200	29,600
Memberships and Dues	40300	1,945	6,100	3,400	4,300
Training and Meetings	40400	45,448	104,500	69,300	101,900
Equipment and Materials	40700	114,042	159,500	130,400	162,000
Special Departmental	40800	48,868	118,900	75,100	101,500
Vehicles Leasing	40804	-	800		800
Telephone	41000	61,133	63,400	67,100	71,600
Gas	41010	3,782	3,500	3,800	3,800
Electricity	41020	61,637	62,000	64,000	64,000
Citywide Special Projects	41500	-	73,700	73,700	73,700
Rental/Lease Equip	42000	15,277	35,700	20,500	34,300
Contract Professional	44000	228,726	267,800	236,400	242,800
	, , ,	,	,	,	,

POLICE

Summary of Appropriations by Account

	Account	Actual	Amended Budget	Estimated Actual	Adopted Budget
Description	Number	FY 2018-19	FY 2019-20	FY 2019-20	FY 2020-21
MAINTENANCE AND OPERATIONS	CONTINUED				
Intergovernmental	45000	328,891	355,700	415,100	424,100
West Comm	46000	832,496	862,600	862,600	863,000
Transfer Out - Operation	47002	-	-	14,600	-
Principal Payments	47888	1,263,000	-	-	-
Interest Payments	47999	38,203	-	-	-
TOTAL MAINTENANCE AND OPE	RATIONS	3,070,270	2,143,800	2,061,200	2,177,400
CAPITAL OUTLAY					
Furniture and Fixtures	48010	7,500	12,500	12,600	7,500
TOTAL CAPITAL OUTLAY		7,500	12,500	12,600	7,500
TOTAL EXPENDITURES		\$ 12,959,074	\$ 13,442,900	\$ 12,809,600	\$ 13,733,800

MANAGING DEPARTMENT HEAD: City Manager

MISSION STATEMENT

Fire Services contribute to the safety and well-being of the community by responding to emergency situations and promoting fire prevention.

PRIMARY ACTIVITIES

Fire Services - 026

Fire Services are provided through a contract with the Orange County Fire Authority (OCFA). The OCFA provides technical, rescue, fire prevention, fire investigation, hazardous materials response, public information/education, paramedic and ambulance transport services.

	F	Actual Y 2018-19	Amended Budget FY 2019-20		Estimated Actual FY 2019-20	Adopted Budget FY 2020-21
EXPENDITURTES BY PROGRAM						_
Fire Services - 026						
Personnel Services	\$	328,738	\$ 322,000	\$	322,000	\$ 354,500
Maintenance and Operations		5,967,894	6,259,900		6,259,900	6,493,900
Capital Outlay		-	-		-	-
Subtotal		6,296,632	6,581,900		6,581,900	6,848,400
TOTAL						
Personnel Services		328,738	322,000		322,000	354,500
Maintenance and Operations		5,967,894	6,259,900		6,259,900	6,493,900
Capital Outlay		-	-		-	
TOTAL	\$	6,296,632	\$ 6,581,900	\$	6,581,900	\$ 6,848,400
EXPENDITURES BY FUND						
General Fund - 001	\$	5,787,879	\$ 6,090,700	\$	6,090,700	\$ 6,372,800
Fire Station Debt Service - 028		508,753	491,200	-	491,200	475,600
TOTAL	\$	6,296,632	\$ 6,581,900	\$	6,581,900	\$ 6,848,400

PROGRAM: FUND:	026 Fire Service 001 General Fu						
Description	Account Number	F	Actual Y 2018-19	-	Amended Budget Y 2019-20	Estimated Actual Y 2019-20	Adopted Budget Y 2020-21
PERSONNEL SERVICES							
PERS Retirement	001-026-40012	\$	328,738	\$	322,000	\$ 322,000	\$ 354,500
TOTAL PERSONNEL SERVICE	ES	\$	328,738	\$	322,000	\$ 322,000	\$ 354,500
MAINTENANCE AND OPERATIO	NS						
Contract Professional	001-026-44000	\$	5,457,935	\$	-	\$ -	\$ -
Intergovernmental	001-026-45000		1,206		5,768,700	5,768,700	6,018,300
TOTAL MAINTENANCE AND	OPERATIONS .	\$	5,459,141	\$	5,768,700	\$ 5,768,700	\$ 6,018,300
TOTAL EXPENDITURES		\$	5,787,879	\$	6,090,700	\$ 6,090,700	\$ 6,372,800

Explanation of Significant Accounts:

PERS Retirement 001-026-40012 Retiree costs

Intergovernmental 001-026-45000 Orange County Fire Authority (OCFA)

PROGRAM:	026 Fire Service	es					
FUND:	028 Fire Station	Bor	nd				
Description	Account Number		Actual ⁄ 2018-19		mended Budget 7 2019-20	Estimated Actual Y 2019-20	Adopted Budget / 2020-21
MAINTENANCE AND OPERATION	ONS						
Contract Professional	028-026-44000	\$	5,000	\$	3,000	\$ 3,000	\$ 3,000
Debt Service Pmt - Principal	028-026-47888		420,000		420,000	420,000	420,000
Interest Payment	028-026-47999		83,753		68,200	68,200	52,600
TOTAL MAINTENANCE AND	OPERATIONS	\$	508,753	\$	491,200	\$ 491,200	\$ 475,600
TOTAL EXPENDITURES		\$	508,753	\$	491,200	\$ 491,200	\$ 475,600
			-	•		·	-

Explanation of Significant Accounts:

Contact Professional	028-026-44000	Trustee fees
Debt Service Principal	028-026-47888	Principal
Interest Payment	028-026-47999	Interest

Summary of Appropriations by Account

Description	Account Number	Actual FY 2018-19		Amended Budget FY 2019-20		Estimated Actual FY 2019-20		Adopted Budget Y 2020-21
PERSONNEL SERVICES		_						
PERS Retirement	40012	\$	328,738	\$	322,000	\$	322,000	\$ 354,500
TOTAL PERSONNEL SERVICES			328,738		322,000		322,000	354,500
MAINTENANCE AND OPERATIONS								
Contract Professional	44000		5,462,935		3,000		3,000	3,000
Intergovernmental	45000		1,206		5,768,700		5,768,700	6,018,300
Principal Payments	47888		420,000		420,000		420,000	420,000
Interest Payments	47999		83,753		68,200		68,200	52,600
TOTAL MAINTENANCE AND OPERATIONS			5,967,894		6,259,900		6,259,900	6,493,900
TOTAL EXPENDITURES		\$	6,296,632	\$	6,581,900	\$	6,581,900	\$ 6,848,400



THIS PAGE INTENTIONALLY LEFT BLANK

COMMUNITY DEVELOPMENT

MANAGING DEPARTMENT HEAD: Director of Community Development

MISSION STATEMENT

The mission of the Community Development Department is to promote sound economic and environmentally sustainable use of land, consistent with the goals and values of the community and to enhance the quality of life for citizens, businesses, and visitors to the community. It is the department's goal to provide residents, merchants, elected officials, and City boards and commissions with accurate, detailed, and timely information in a professional and courteous manner that sustains the public trust.

PRIMARY ACTIVITIES

Planning - 030

Provide professional planning and land use advice to the City Council, Planning Commission, and City Manager. Primary staff to the General Plan/Local Coastal Plan Citizens Advisory Committee, Environmental Quality Control Board, Archaeological Advisory Committee, and DWP CAC. Promote positive community and economic development within the City. Review and make recommendations on land use applications including general plan and zoning amendments, tentative maps, conditional use permits, and variances. Review ministerial projects including room additions, tenant improvements, sign applications, and home occupancy permits for zoning compliance. Conduct environmental assessments in compliance with the National Environmental Policy Act (NEPA) and California Environmental Quality Act (CEQA) for all private and public projects completed within the City. Review plans and answer questions at the public counter regarding General Plan, zoning, land use, and economic development matters.

Building and Code Enforcement – 031

Provide professional expertise and assistance to residents, contractors, and design professionals regarding building code issues. Review construction plans and documents. Issue permits for construction and alteration of buildings and structures. Perform inspections on buildings and structures and enforce compliance with the provisions of the Code of the City of Seal Beach and the California Building Codes. Compile monthly permit data reports; maintain project coordination with internal divisions, as well as state and local agencies. Review, amend, and adopt required codes and policies. Investigate and enforce all municipal code violations such as property maintenance, zoning, building, and land use compliance.

Small Business Program - 032

This program provides for grants to small businesses using funding from the CARES Act which are passed through the County of Orange. Use of these funds is restricted and allow for the City of Seal Beach to directly administer grants to qualified small businesses consistent with the CARES Act.

Special Projects - 230

Special projects for the Planning program.

Special Projects - 231

Special projects for the Planning program.

OBJECTIVES

- Manage the preparation of a Local Coastal Plan through public outreach efforts and consultation with the California Coastal Commission
- Continue to cultivate a working relationship with Coastal Commission Staff
- Continue coordination with Naval Weapons Station Seal Beach to assess implementation methods for Joint Land Use Study strategies
- Continue to provide plan check services and offer limited in-house plan check service for additional expedited service
- Continue a code enforcement compliance policy that responds to complaints
- Remain current on changes within the Building industry and maintain required certifications and licenses for Building Division staff

PERFORMACE MEASURES

	Actual FY 2018-19	Estimated FY 2019-20	Adopted FY 2020-21		
Number of building permits issued	1,680	1,420	1,600		
Number of building plan checks completed	431	340	375		
Number of building Inspections	5,320	4,200	4,700		
Number of code enforcement cases	68	121	120		
Total planning applications received	27	15	20		

COMMUNITY DEVELOPMENT

Personnel Services Services		F	Actual Y 2018-19	Amended Budget Y 2019-20	Estimated Actual FY 2019-20	Adopted Budget Y 2020-21
Personnel Services 281,129 \$ 373,300 \$ 301,500 \$ 399,700 Maintenance and Operations 277,377 321,800 266,200 250,100 Capital Outlary	EXPENDITURTES BY PROGRAM					
Capital Outlay	Personnel Services	\$		\$	\$	\$
Building and Code Enforcement - 031 Personnel Services 293,694 655,700 338,200 689,800 Maintenance and Operations 271,099 26,300 326,600 186,200 Capital Outlay - - - - Subtotal 564,793 682,000 664,800 876,000 Small Business Program - 032 Personnel Services - - - - - Maintenance and Operations - - - 562,803 Capital Outlay - - - - 562,803 Special Projects - 230 -	•		277,377	321,800 -	266,200	
Personnel Services 293,694 655,700 338,200 689,800 Maintenance and Operations 271,099 26,300 326,600 186,200 Capital Outlay 564,793 682,000 664,800 876,000 Small Business Program - 032 Personnel Services - - - 562,803 Capital Outlay - - - 562,803 Capital Outlay - - - 562,803 Special Projects - 230 Personnel Services - - - - - Maintenance and Operations 93,391 293,200 3,500 3,500 Special Projects - 230 Personnel Services - - - - - Subtotal 93,391 293,200 3,500 3,500 Special Projects - 231 Personnel Services - - - - Maintenance and Operations 2,511 10,000 - 60,000	Subtotal		558,506	695,100	567,700	649,800
Personnel Services 293,694 655,700 338,200 689,800 Maintenance and Operations 271,099 26,300 326,600 186,200 Capital Outlay 564,793 682,000 664,800 876,000 Small Business Program - 032 Personnel Services - - - 562,803 Capital Outlay - - - 562,803 Capital Outlay - - - 562,803 Special Projects - 230 Personnel Services - - - - - Maintenance and Operations 93,391 293,200 3,500 3,500 Special Projects - 230 Personnel Services - - - - - Subtotal 93,391 293,200 3,500 3,500 Special Projects - 231 Personnel Services - - - - Maintenance and Operations 2,511 10,000 - 60,000	Building and Code Enforcement - 031					
Maintenance and Operations Capital Outlay 271,099 26,300 326,600 186,200 Subtotal 564,793 682,000 664,800 876,000 Small Business Program - 032 Personnel Services - - - - - Maintenance and Operations - - - 562,803 Capital Outlay - - - 562,803 Special Projects - 230 Personnel Services - - - - - Maintenance and Operations 93,391 293,200 3,500 3,500 Special Projects - 230 Personnel Services - - - - - Capital Outlay - - - - - - Special Projects - 231 -	_		293,694	655,700	338,200	689,800
Capital Outlay Subtotal -	Maintenance and Operations					
Subtotal S64,793 682,000 664,800 876,000	•		-	-	, -	-
Personnel Services - - - 562,803 Maintenance and Operations - - - 562,803 Capital Outlay - - - 562,803 Subtotal - - - 562,803 Special Projects - 230 Personnel Services - - - - - Maintenance and Operations 93,391 293,200 3,500 3,500 Special Projects - 231 Personnel Services -	Subtotal		564,793	682,000	664,800	876,000
Personnel Services - - - 562,803 Maintenance and Operations - - - 562,803 Capital Outlay - - - 562,803 Subtotal - - - 562,803 Special Projects - 230 Personnel Services - - - - - Maintenance and Operations 93,391 293,200 3,500 3,500 Special Projects - 231 Personnel Services -	Small Business Program - 032					
Capital Outlay Subtotal - - - - - - 562,803 Special Projects - 230 Personnel Services -	_		-	_	-	-
Capital Outlay Subtotal - - - - - - 562,803 Special Projects - 230 Personnel Services -	Maintenance and Operations		_	_	-	562,803
Special Projects - 230 Personnel Services -	•		-	-	-	-
Personnel Services -	•		-	-	-	562,803
Personnel Services -	Special Projects - 230					
Maintenance and Operations 93,391 293,200 3,500 3,500 Capital Outlay - - - - - Subtotal 93,391 293,200 3,500 3,500 Special Projects - 231 Personnel Services - - - - 60,000 Maintenance and Operations 2,511 10,000 - 60,000 Capital Outlay - - - - 60,000 TOTAL Personnel Services 574,823 1,029,000 639,700 1,089,500 Maintenance and Operations 644,378 651,300 596,300 1,062,603 Capital Outlay - - - - - TOTAL \$ 1,219,201 \$ 1,680,300 \$ 1,236,000 \$ 2,152,103 EXPENDITURES BY FUND General Fund - 001 \$ 943,299 \$ 1,197,100 \$ 1,052,500 \$ 1,345,800 Special Projects - 004 95,902 303,200 3,500 63,500 <	-		_	_	_	_
Capital Outlay -			93.391	293.200	3.500	3.500
Subtotal 93,391 293,200 3,500 3,500 Special Projects - 231 Personnel Services	•		, -	, -	, -	, -
Personnel Services -	•		93,391	293,200	3,500	3,500
Personnel Services -	Special Projects - 231					
Maintenance and Operations 2,511 10,000 - 60,000 Capital Outlay -	-		_	-	-	-
Capital Outlay - - - - - - - - - - - 60,000 TOTAL Personnel Services 574,823 1,029,000 639,700 1,089,500 Maintenance and Operations 644,378 651,300 596,300 1,062,603 Capital Outlay - <td< td=""><td>Maintenance and Operations</td><td></td><td>2,511</td><td>10,000</td><td>-</td><td>60,000</td></td<>	Maintenance and Operations		2,511	10,000	-	60,000
TOTAL Personnel Services 574,823 1,029,000 639,700 1,089,500 Maintenance and Operations 644,378 651,300 596,300 1,062,603 Capital Outlay - - - - - TOTAL \$ 1,219,201 \$ 1,680,300 \$ 1,236,000 \$ 2,152,103 EXPENDITURES BY FUND Seneral Fund - 001 \$ 943,299 \$ 1,197,100 \$ 1,052,500 \$ 1,345,800 Special Projects - 004 95,902 303,200 3,500 63,500 Community Development Block Grant - 072 180,000 180,000 180,000 180,000 CARES Act - 081 - - - - - 562,803	•		-	-	-	-
Personnel Services 574,823 1,029,000 639,700 1,089,500 Maintenance and Operations 644,378 651,300 596,300 1,062,603 Capital Outlay - - - - - - TOTAL \$ 1,219,201 \$ 1,680,300 \$ 1,236,000 \$ 2,152,103 EXPENDITURES BY FUND Seneral Fund - 001 \$ 943,299 \$ 1,197,100 \$ 1,052,500 \$ 1,345,800 Special Projects - 004 95,902 303,200 3,500 63,500 Community Development Block Grant - 072 180,000 180,000 180,000 180,000 CARES Act - 081 - - - - - 562,803	Subtotal		2,511	10,000	-	60,000
Personnel Services 574,823 1,029,000 639,700 1,089,500 Maintenance and Operations 644,378 651,300 596,300 1,062,603 Capital Outlay - - - - - - TOTAL \$ 1,219,201 \$ 1,680,300 \$ 1,236,000 \$ 2,152,103 EXPENDITURES BY FUND Seneral Fund - 001 \$ 943,299 \$ 1,197,100 \$ 1,052,500 \$ 1,345,800 Special Projects - 004 95,902 303,200 3,500 63,500 Community Development Block Grant - 072 180,000 180,000 180,000 180,000 CARES Act - 081 - - - - - 562,803	TOTAL					
Maintenance and Operations 644,378 651,300 596,300 1,062,603 Capital Outlay - - - - - - TOTAL \$ 1,219,201 \$ 1,680,300 \$ 1,236,000 \$ 2,152,103 EXPENDITURES BY FUND General Fund - 001 \$ 943,299 \$ 1,197,100 \$ 1,052,500 \$ 1,345,800 Special Projects - 004 95,902 303,200 3,500 63,500 Community Development Block Grant - 072 180,000 180,000 180,000 180,000 CARES Act - 081 - - - - - 562,803			574,823	1,029,000	639,700	1,089,500
Capital Outlay -	Maintenance and Operations				596,300	
EXPENDITURES BY FUND General Fund - 001 \$ 943,299 \$ 1,197,100 \$ 1,052,500 \$ 1,345,800 Special Projects - 004 95,902 303,200 3,500 63,500 Community Development Block Grant - 072 180,000 180,000 180,000 180,000 CARES Act - 081 - - - - 562,803	•		-	-	-	
General Fund - 001 \$ 943,299 1,197,100 \$ 1,052,500 \$ 1,345,800 Special Projects - 004 95,902 303,200 3,500 63,500 Community Development Block Grant - 072 180,000 180,000 180,000 180,000 CARES Act - 081 - - - - 562,803	TOTAL	\$	1,219,201	\$ 1,680,300	\$ 1,236,000	\$ 2,152,103
General Fund - 001 \$ 943,299 1,197,100 \$ 1,052,500 \$ 1,345,800 Special Projects - 004 95,902 303,200 3,500 63,500 Community Development Block Grant - 072 180,000 180,000 180,000 180,000 CARES Act - 081 - - - - 562,803	EXPENDITURES BY FUND					
Special Projects - 004 95,902 303,200 3,500 63,500 Community Development Block Grant - 072 180,000 180,000 180,000 180,000 CARES Act - 081 - - - - 562,803		\$	943,299	\$ 1,197,100	\$ 1,052,500	\$ 1,345,800
CARES Act - 081 562,803	Special Projects - 004		95,902			
	Community Development Block Grant - 072					180,000
	TOTAL	\$	1,219,201	\$ 1,680,300	\$ 1,236,000	\$

030 Planning

PROGRAM:

FUND:	001 General Fu	nd							
Description	Account Number	Account Actual			Amended Budget FY 2019-20		stimated Actual / 2019-20		Adopted Budget / 2020-21
PERSONNEL SERVICES									
Full-time Salaries	001-030-40001	\$	181,400	\$	246,600	\$	202,000	\$	263,300
Over-Time	001-030-40003	Ψ	56	Ψ	240,000	Ψ	200	Ψ	500
Part-time	001-030-40004		2,400		7,200		2,200		7,200
Auto Allowance	001-030-40008		_, .00		- ,200		_,		- ,200
Cell Phone Allowance	001-030-40009		_		400		100		400
Deferred Compensation-Cafeteria	001-030-40010		724		-		-		-
Deferred Compensation	001-030-40011		3,755		6,700		4,700		7,300
PERS Retirement	001-030-40012		41,256		67,000		60,100		78,200
PARS Retirement	001-030-40013		24		100		100		100
Medical Insurance	001-030-40014		23,616		38,700		22,800		28,500
AFLAC Insurance-Cafeteria	001-030-40015		63		100		100		100
Medicare Insurance	001-030-40017		3,034		3,800		3,200		4,100
Life and Disability	001-030-40018		1,554		2,000		1,500		2,000
FICA	001-030-40019		33		100		100		100
Flexible Spending - Cafeteria	001-030-40022		118		-		-		_
Cafeteria Taxable	001-030-40023		395		200		400		200
Comptime Buy/Payout	001-030-40026		3,944		-		-		-
Vacation Buy/Payout	001-030-40027		11,512		-		-		3,400
Sick Payout	001-030-40028		7,245		-		-		-
Unemployment	001-030-40030		-		-		100		-
Health and Wellness Program	001-030-40032		-		400		1,100		1,100
Medical Waiver	001-030-40033		-		-		2,800		3,200
TOTAL PERSONNEL SERVICE	S	\$	281,129	\$	373,300	\$	301,500	\$	399,700
MAINTENANCE AND ODERATION	ıe								
MAINTENANCE AND OPERATION		φ	757	φ	2.000	ው	0.500	φ	2.000
Office Supplies	001-030-40100	\$	757 975	\$	3,000	\$	2,500	\$	2,000
Public/Legal Notices	001-030-40200		875		1 200		1 500		2 400
Memberships and Dues	001-030-40300		720		1,300 2,500		1,500		2,100
Training and Meetings	001-030-40400		730		2,500		1,400		7,000
Telephone Contract Professional	001-030-41000		1,145		135,000		90 900		50,000
	001-030-44000		93,870		135,000		80,800		59,000
TOTAL MAINTENANCE AND O	PERATIONS	\$	97,377	\$	141,800	\$	86,200	\$	70,100
TOTAL EXPENDITURES		\$	378,506	\$	515,100	\$	387,700	\$	469,800

Explanation of Significant Accounts:

Memberships and Dues	001-030-40300	American Planning Assoc. and Planning Director Assoc.
Training and Meetings	001-030-40400	Planning Director Assoc. workshop, SCAG regional
		conference, and League Academy for Commissioners
Contract Professional	001-030-44000	Community Development Block, Housing Element and CEQA

PROGRAM: FUND:	031 Building and Code Enforcement 001 General Fund									
Description	Account Number	Þ	Actual 2018-19	•		Estimated Actual FY 2019-20			Adopted Budget 7 2020-21	
PERSONNEL SERVICES										
Full-time Salaries	001-031-40001	\$	187,620	\$	444,500	\$	200,000	\$	457,000	
Over-time	001-031-40001	Ψ	84	Ψ	-444,500	Ψ	400	Ψ	500	
Auto Allowance	001-031-40008		-		_				-	
Cell Phone Allowance	001-031-40009		_		300		100		300	
Deferred Compensation-Cafeteria	001-031-40010		246		-		-		-	
Deferred Compensation	001-031-40011		3,149		10,700		3,600		11,100	
PERS Retirement	001-031-40012		68,340		120,800		89,700		124,000	
Medical Insurance	001-031-40014		17,300		63,800		23,400		73,800	
AFLAC Insurance-Cafeteria	001-031-40015		95		100		100		100	
Medicare Insurance	001-031-40017		2,904		6,700		3,200		7,000	
Life and Disability	001-031-40018		2,051		3,900		2,000		3,900	
Flexible Spending - Cafeteria	001-031-40022		2,185		2,200		1,000		· -	
Cafeteria Taxable	001-031-40023		2,192		2,400		3,900		4,100	
Comptime Buy/Payout	001-031-40026		1,144		-		100		-	
Vacation Buy/Payout	001-031-40027		4,573		-		8,300		5,500	
Sick Payout	001-031-40028		1,811		-		-		-	
Health and Wellness Program	001-031-40032		-		300		1,700		1,700	
Medical Waiver	001-031-40033		-				700		800	
TOTAL PERSONNEL SERVICE	S	\$	293,694	\$	655,700	\$	338,200	\$	689,800	
MAINTENANCE AND OPERATION	ıs									
Office Supplies	001-031-40100	\$	1,279	\$	2,300	\$	2,500	\$	2,000	
Memberships and Dues	001-031-40300	Ψ		Ψ	600	Ψ	600	Ψ	600	
Training and Meetings	001-031-40400		_		2,000		800		2,500	
Equipment and Materials	001-031-40700		147		1,400		1,000		1,100	
Telephone	001-031-41000		368		-		400		-	
Contract Professional	001-031-44000		269,305		20,000		321,300		40,000	
Special Expense	001-031-44001		-		-		-		140,000	
TOTAL MAINTENANCE AND O	PERATIONS	\$	271,099	\$	26,300	\$	326,600	\$	186,200	
TOTAL EXPENDITURES		\$	564,793	\$	682,000	\$	664,800	\$	876,000	
	·		·		-				-	

Explanation of Significant Accounts:

Memberships and Dues	001-031-40300	International Code Council, CA Assoc. of Code Enforcement Officers, and California Building Officials
Training and Meetings	001-031-40400	CA Building Officials workshop
Equipment/Materials	001-031-40700	Uniform, safety shoes, and equipment
Contract Professional	001-031-44000	Charles Abbott, Transtech, and additional building inspection services, when needed.
Special Expense	001-031-44001	Temporary business reopening support measures - COVID-19

PROGRAM: FUND:	230 Special Projects 004 Special Projects									
Description	Account Number	-	Actual ′ 2018-19	-	mended Budget / 2019-20		stimated Actual ′ 2019-20	E	dopted Budget 2020-21	
MAINTENANCE AND OPERATION	IS									
Cottage	004-230-41500	\$	315	\$	-	\$	-	\$	-	
Joint Land Use Study	004-230-41501		87,176		288,400		-		-	
Third Party Testing	004-230-41502		5,900		4,800		3,500		3,500	
TOTAL MAINTENANCE AND OPERATIONS		\$	93,391	\$	293,200	\$	3,500	\$	3,500	
TOTAL EXPENDITURES		\$	93,391	\$	293,200	\$	3,500	\$	3,500	

PROGRAM:	231 Special Projects									
FUND:	004 Special Pro	jects								
Description	Account Number		ctual 2018-19	E	mended Budget 2019-20	Α	imated ctual 2019-20	I	Adopted Budget 7 2020-21	
MAINTENANCE AND OPERATION	NS									
Plan Archival - Building	004-231-41500	\$	-	\$	10,000	\$	-	\$	60,000	
Building Code Appeal	004-231-41503		1,500		-		-		-	
Business License ADA Fee	004-231-41506		1,011		-		-		-	
TOTAL MAINTENANCE AND OPERATIONS		\$	2,511	\$	10,000	\$	-	\$	60,000	
TOTAL EXPENDITURES		\$	2,511	\$	10,000	\$	-	\$	60,000	

PROGRAM:	030 Planning											
FUND:	072 Community Development Block Grant											
Description	Account Number	71010.0.		Amended Budget FY 2019-20		Estimated Actual FY 2019-20		Adopted Budget FY 2020-21				
MAINTENANCE AND OPERATION	IS											
Contract Professional	072-030-44000	\$	180,000	\$	180,000	\$	180,000	\$	180,000			
TOTAL MAINTENANCE AND OPERATIONS		\$	180,000	\$	180,000	\$	180,000	\$	180,000			
TOTAL EXPENDITURES		\$	180,000	\$	180,000	\$	180,000	\$	180,000			

Explanation of Significant Accounts:

Contract Professional 072-030-44000 Leisure World restroom rehabilitation program

PROGRAM:	081 CARES Act											
FUND:	032 Small Busi	032 Small Business Program										
Description	Account Number	Act		В	nended Sudget 2019-20		stimated Actual 2019-20		Adopted Budget Y 2020-21			
MAINTENANCE AND OPERAT	IONS											
Special Expense	081-032-44001	\$	-	\$	-	\$	-	\$	562,803			
TOTAL MAINTENANCE AND OPERATIONS		\$	-	\$	-	\$	-	\$	562,803			
TOTAL EXPENDITURES		\$	-	\$	-	\$	-	\$	562,803			

Explanation of Significant Accounts:

Special Expense 081-032-44001 CARES Act Small Business Grant Program

Summary of Appropriations by Account

Description	Account Number	F	Actual FY 2018-19		Amended Budget FY 2019-20		Estimated Actual FY 2019-20		Adopted Budget Y 2020-21
PERSONNEL SERVICES									
Full-time Salaries	40001	\$	369,020	\$	691,100	\$	402,000	\$	720,300
Over-Time	40003		140		-		600		1,000
Part-time	40004		2,400		7,200		2,200		7,200
Cell Phone Allowance	40009		-		700		200		700
Deferred Compensation-Cafeteria	40010		970		-		-		-
Deferred Compensation	40011		6,904		17,400		8,300		18,400
PERS Retirement	40012		109,596		187,800		149,800		202,200
PARS Retirement	40013		24		100		100		100
Medical Insurance	40014		40,916		102,500		46,200		102,300
AFLAC Insurance-Cafeteria	40015		158		200		200		200
Medicare Insurance	40017		5,938		10,500		6,400		11,100
Life and Disability	40018		3,605		5,900		3,500		5,900
FICA	40019		33		100		100		100
Flexible Spending - Cafeteria	40022		2,303		2,200		1,000		-
Cafeteria Taxable	40023		2,587		2,600		4,300		4,300
Comptime Buy/payout	40026		5,088		-		100		-
Vacation Buy/Payout	40027		16,085		-		8,300		8,900
Sick Payout	40028		9,056		-		-		-
Unemployment	40030		-		-		100		-
Health and Wellness Program	40032		-		700		2,800		2,800
Medical Waiver	40033		-		-		3,500		4,000
TOTAL PERSONNEL SERVICES			574,823		1,029,000		639,700		1,089,500
MAINTENANCE AND OPERATIONS									
Office Supplies	40100		2,036		5,300		5,000		4,000
Public/Legal Notices	40200		875		-		-		-
Memberships and Dues	40300		-		1,900		2,100		2,700
Training and Meetings	40400		730		4,500		2,200		9,500
Equipment and Materials	40700		147		1,400		1,000		1,100
Telephone	41000		1,513		-		400		-
Citywide Special Projects	41500		95,902		303,200		3,500		63,500
Contract Professional	44000		543,175		335,000		582,100		279,000
Special Expense	44001				=		=		702,803
TOTAL MAINTENANCE AND OP	ERATIONS		644,378		651,300		596,300		1,062,603
TOTAL EXPENDITURES		\$	1,219,201	\$	1,680,300	\$	1,236,000	\$	2,152,103

MANAGING DEPARTMENT HEAD: Director of Public Works

MISSION STATEMENT

The Public Works Department administers planning, programming, budgeting, construction, and maintenance of the City's infrastructure in a cost-effective way that meets the overall needs of the community.

PRIMARY ACTIVITIES

Engineering - 042

The Engineering Program is responsible for determining projects for the City; seek and secure grant funds; coordinate and manage design consultants; prepare project estimates, designs and specifications; and review plans. Regular activities include: development plan check: tract maps, lot line adjustments, utility plans, grading, implement best management practices; issue permits for grading; respond to public, Council and other agencies requests for information on plans, permits, surveys, flood zones and standard plans; track all service requests; prepare maps and blue prints; manage and update the geographic information system (GIS), and manage and file over 7000 record drawings; apply for all available grant funding sources; manage various sources of funding. Construction Management/Inspection - inspection of grading, public, and private improvements, respond to citizen requests concerning construction activities, enforce City and agency regulations, and ensure quality assurance and conformance to plans, specifications and standards.

Storm Drains - 043

Maintenance - inspecting, cleaning, maintaining, and tracking catch basins, catch basin filters, catch basin screens, storm drains, culverts, and other storm water conveyances, maintaining and operating a storm water pumping station, testing of debris trapped in catch basins. Engineering - compliance and enforcement of Federal, State, and local regulations for the protection of water quality, implementation of the city's NPDES Local Implementation Plan (LIP) and the Drainage Area Master Plan (DAMP), compiling annual Program Effectiveness Reports, plan check and site checking storm drains, and implementation of Best Management Practices, attend mandated storm water meetings, issuance of Notice of Violations and public education for water quality protection.

Street Maintenance - 044

Street Maintenance is responsible for the following sidewalk and gutter patching, pothole repair, road maintenance, traffic markings and signage, paver installation, street litter, Underground Service Alert marking. Development review, plan checks, permit all activities for street facilities including bridges, overcrossings, streets, sidewalks, curbs, gutters, patching, striping, medians, traffic signal construction, maintenance and repairs, street lighting, street sweeping, street tree trimming and installation; Contract Administration: street patching, striping, sweeping, traffic signals, median and parkway maintenance and senior bus program; Development plan check - utility plans, streets, storm water pollution prevention plans, best management practices; Permits - street excavation, dumpsters/street obstruction, tree planting and removal, cranes, monitoring wells, and traffic control.

Auto Maintenance - 050

Routine Activities - primary activities include tune-ups, brake work, fuel system service, electrical system service, mount, balance, and repair tires, transmission service, smog service, diesel and gasoline engine overhauls, welding and fabrication, safety inspection, interior or exterior repair, procurement of parts and materials, bid specifications, suspension service, vehicle modifications and the purchase of fuel.

Building Maintenance - 052

Regular activities - activities include janitorial, elevators, roofing, heating, air conditioning, water, electrical, plumbing, light fixtures, windows, carpeting, doors, locks, cabinets and furniture, phone system, interior and exterior walls, pest control, termites, fumigation, landscaping maintenance at buildings/facilities and overall aesthetics. Capital Improvement Program: Buildings and Grounds - determine projects; seek and secure grant funds; coordinate and manage design consultants; prepare project estimates, designs and specifications; review plans; and adhere to multi-agency funding and environmental requirements.

SB1 Program - 090

Capital Improvement Projects using SB1-RMRA funds which relates to transportation infrastructure.

Gas Tax - 090

The Gas Tax program accounts for State collected, locally shared gas tax monies. Expenditures are limited to repair, construction, maintenance and right-of-way acquisitions relating to streets and highways.

<u>Measure M2 – 099</u>

The Measure "M2" fund accounts for "Local Turn back" monies established as part of the one-half cent sales tax increase approved November 6, 1990, by voter passage of the Revised Traffic Improvement and Growth Management Ordinance, popularly known as Measure "M". In November 2006, voters approved an extension of the program through 2041 called M2 which accounts for "fair share" monies. The Measure M2 Fund helps fund capital improvement projects to City infrastructure that vary from concrete, slurry, paving, and street and traffic improvements.

Special Projects - 242

Special projects for the Engineering program.

Special Projects – 244

Special projects for the Street Maintenance program.

Capital Projects - 333

Capital Improvement Projects Fund. Effective July 1, 2020, any projects funded using these resources are appropriated directly in the Capital Improvement Program section.

Miscellaneous - XXX

Miscellaneous grant funds used to fund Capital Improvement Projects. Effective July 1, 2020, any projects funded using these resources are appropriated directly in the Capital Improvement Program section.

Street Lighting - 500

The Seal Beach Street Lighting Assessment District was formed under the Street Lighting Act of 1919 to finance the maintenance of streetlights and to finance the electricity used by the streetlights by special assessments. Revenue is derived from the District's share of the basic property tax levy and the special district augmentation allocations.

Air Quality Improvement – 700

Expenditures are related to reduce air pollution by reducing, directly or indirectly, mobile source emission pollutants. This program funds the transportation of seniors through the Orange County Senior Transportation Program. This program funds the transportation and mobility of seniors citywide to reduce emissions, vehicle trips and improve air quality.

Park Improvement - 800

This program develops and renovate park infrastructure. Effective July 1, 2020, any projects funded using these resources are appropriated directly in the Capital Improvement Program section.

Beach Maintenance - 863

Regular Activities - primary activities include cleaning the beach with the surf rake for large debris; remove windblown sand from parking lots and adjacent residences; empty the tot lot, pier, parking lot and beach trash cans; remove graffiti; construct and remove the seasonal berm and clean up after storm events. In addition, the City pays the Surfside Colony \$37,000 per year for maintenance, berm construction and removal on Surfside Beach.

Water Maintenance and Operations - 900

Regular activities - Primary activities include monitoring the SCADA controls for water wells and pump stations, water production, pipe installation and maintenance, booster station maintenance, well maintenance, water quality sampling and testing, flushing hydrants, exercising valves, changing meters, reading meters, repairing leaks and main line breaks, customer service requests, water turn off's and on's, cross connection program, fire flow tests, instrumentation and control, and public relations. In addition, due to Southern California's semi-arid climate, growing population and a dependency on imported water, Seal Beach, like other Southern California water agencies need to carefully manage its water supply for short and long term sustainability.

<u>Sewer Maintenance and Operations – 925</u>

Regular Activities - Primary activities include daily station rounds and maintenance, sewer line cleaning, routinely inspecting the system for physical damage of system, response to public inquiries and operation of the system to prevent public health hazards.

Water Capital - 950

Capital Improvement Program: pipelines, storage, disinfections, and booster stations - determine projects; seek and secure project funding; coordinate and manage design consultants; prepare project budgets, estimates, designs and specifications; plan check drawings; conduct community meetings, and prepare presentations and press releases; prepare council reports for advertisement, award, and completion of each project; administer construction management; inspection and quality assurance; respond to public inquiries; adhere to multi-agency funding and environmental requirements; negotiate change orders, claims, and disputes; prepare progress reports and payments; prepare record drawings and project closeouts. Outside Agency Coordination and/or compliance with Regulations - National Pollution Discharge Elimination System permit; Regional Water Quality 'Control Board; City of Long Beach, City of Huntington Beach, California Dept. of Health, Air Quality Management District, Dept. of Water Resources, OSHA, Environmental Protection Agency, Metropolitan Water District, Orange County Water District, Municipal Water District of Orange County, West Orange County Water Board and Golden State Water Company.

Sewer Capital - 975

Capital Improvement Program - pipelines and pump stations - determine projects; seek and secure project funding; coordinate and manage design consultants; prepare project budgets, estimates, designs and specifications; plan check drawings; conduct community meetings and prepare presentations and press releases; prepare council reports for advertisement, award, and completion of each project; administer construction management; inspection and quality assurance; respond to the public inquiries; adhere to multi-agency funding and environmental requirements; negotiate change orders, claims, and disputes; prepare progress reports and payments; and prepare record drawings and project closeouts.

Vehicle Replacement - 980

Fleet replacement for the City's fleet of police, and general use vehicles, motorcycles, and other miscellaneous equipment.

OBJECTIVES

- To provide professional, technical, and administrative assistance to the public and City Council
- The City continues to seek outside grant funding to improve the infrastructure
- Performs inspection and maintenance of storm drain filters and screens. Each catch basin is inspected and cleaned at least twice per year
- The City will continue to participate in sub-regional watershed planning as well as work with pollution control measures for the San Gabriel and Anaheim Bay watersheds
- The Santa Ana Regional Water Quality Control Board is in the process of issuing a new NPDES permit for the County of Orange and its' co-permittees. Compliance with the new permit may require expenditures not contemplated in this budget
- The City will continue to comply with the statewide trash provisions as implemented by the Santa Ana Regional Water Quality Control Board
- The Public Works Department oversees contract services such as street sweeping, street tree trimming, median and parkway landscape maintenance, traffic signal maintenance, street patching and striping, and the operation of the senior bus. These contracts are managed under the direction of the Deputy Director of Public Works/Maintenance and Utilities
- The maintenance crews of the department will continue with routine maintenance such as patching of sidewalks, gutters, potholes, and signs. In-house crews have replaced damaged sidewalk with pavers around mature fichus trees at a rate of one location per month and will continue to work at other high pedestrian locations
- The City Engineer is continuing to manage the City's aggressive CIP program. The division is moving forward to
 rehabilitate the City's street infrastructure, meet ocean and storm water quality goals, adhere to new regulatory
 mandates, provide enhanced information and services to the public on the internet, apply for available grant
 funding and to continue to update the Geographical Information System (GIS) as a tool for staff and the public.
- A large portion of the costs for the CIP is allocated to the following projects: local residential street paving projects, signal improvement, trees, and arterial rehabilitation projects
- Maintenance of over 134 vehicles and equipment is performed using two full-time mechanics
- Continue to utilize Dossier and Voyager to schedule PM maintenance
- Continue to bring more repairs and maintenance in house.
- Decrease the vehicle and equipment down time
- Oversee and manage Master Preventative Maintenance Schedule to prolong the life of equipment and vehicles
- Oversee and manage Master Parts Inventory and re-order schedule to assist in maintenance efficiency
- Similar projects are scheduled for the City Council Chambers and the Public Works Administration Building. On October 10, 2011 the City council adopted a Facility Condition Assessment of all city owned facilities. Funding options are being evaluated for the remainder of the improvements identified within the plan.
- Funding for the work to be done in-house or by small contract is included in this budget. Other work was adopted in the Capital Improvement section.
- The objective of this program is to ensure the highest activity for seniors having a low financial impact to the City.
- Monitor and review the contract agreement and determine if a new provider is needed based on increases in recent fuel prices.
- The Department is actively working to maintain the beach and manage the sand with limited staff. This year, staff will oversee the berm construction in the fall and its removal in the spring.
- The Department will oversee the reconstruction of the part of the pier that was burned by the recent fire as well as other structural and utility upgrades. Plans will cover new utility lines on the pier, a new sewer pump station, new electrical services and required structural improvements necessary to restore the end of the pier and allow it to be opened to the public and for the construction of a potential new restaurant. Any repairs that were the result of the fire will be coordinated with the City's insurance carrier for payments and/or reimbursement.
- Continue to capture all ongoing expenses in the Tidelands Lease Area
- The Department will look to repair and/or replace aged and deteriorating sections of the boardwalk wall, between Electric Avenue and 10th street, on an annual basis.
- The City's water system is on average over 40-45 years old. Over the past 10 years the City has invested in upgrading of the infrastructure and technology improvements. In order to maintain the system, labor resources are continuously evaluated within the water department. The department staff performs daily testing, inspection of the system, station maintenance, compliance with regulations, exercising of all valves, and flushing of hydrants.

PERFORMACE MEASURES

	Estimated FY 2019-20	Adopted FY 2020-21
Number of facility work requests	253	230
Number of calls for service for graffiti	34	30
Number of encroachment permits issued	192	200
Number of fire hydrants flushed	218	450
Number of water valves turned	190	400
Total miles of sewer pipeline cleaned	20	26
Total footage video sewer inspections	6,281	6,300

	F`	Actual / 2018-19	E	mended Budget 2019-20		Estimated Actual Y 2019-20		Adopted Budget Y 2020-21
EXPENDITURTES BY PROGRAM								
Engineering - 042 Personnel Services	\$	115,812	Ф	217,700	Ф	183,800	\$	227,600
Maintenance and Operations	φ	24,995	φ	44,300	φ	39,600	φ	30,600
Capital Outlay		24,995		44,300		39,000		30,000
Subtotal	-	140,807		262,000		223,400		258,200
Otoma Busines 040	(<u>-</u>							
Storm Drains - 043		040 444		252.000		224 400		202 500
Personnel Services		219,444		252,000		234,100		282,500
Maintenance and Operations		190,886		221,500		184,200		194,700
Capital Outlay		- 440.000		470.500		- 440 200		477.000
Subtotal	-	410,330		473,500		418,300		477,200
Street Maintenance - 044								
Personnel Services		306,416		381,200		384,200		386,900
Maintenance and Operations		735,446		1,021,300		977,200		1,143,600
Capital Outlay		-		-		-		-
Subtotal		1,041,862		1,402,500		1,361,400		1,530,500
Auto Maintenance - 050								
Personnel Services		118,484		160,200		139,700		159,500
Maintenance and Operations		289,141		346,200		355,100		334,200
Capital Outlay				-		-		-
Subtotal		407,625		506,400		494,800		493,700
Building Maintenance - 052								
Personnel Services		141,727		146,500		143,900		163,800
Maintenance and Operations		463,517		497,600		487,400		501,000
Capital Outlay		403,317		437,000		407,400		301,000
Subtotal		605,244		644,100		631,300		664,800
		· · · · · · · · · · · · · · · · · · ·		,		•		· ·
SB1 Program - 090								
Personnel Services		-		-		-		-
Maintenance and Operations		-		-		-		-
Capital Outlay		214,528		550,000		550,000		400,000
Subtotal		214,528		550,000		550,000		400,000
Gas Tax - 090								
Personnel Services		_		_		-		-
reisonnei Services								
		28.670		26.800		26.800		31.800
Maintenance and Operations Capital Outlay		28,670 268,153		26,800 620,000		26,800 190,000		31,800 670,000

	Actual FY 2018-19	Amended Budget FY 2019-20	Estimated Actual FY 2019-20	Adopted Budget FY 2020-21
Measure M2 - 099	-			_
Personnel Services	-	-	-	-
Maintenance and Operations	17,800	-	-	-
Capital Outlay	189,294	1,588,000	778,400	500,000
Subtotal	207,094	1,588,000	778,400	500,000
Special Projects - 242				
Personnel Services	-	-	-	-
Maintenance and Operations	1,665	-	50,000	311,000
Capital Outlay		-	-	
Subtotal	1,665		50,000	311,000
Special Projects - 244				
Personnel Services	-	-	-	-
Maintenance and Operations	7,904	-	12,900	-
Capital Outlay	-	-		
Subtotal	7,904	-	12,900	
Capital Projects - 333				
Personnel Services	-	-	-	-
Maintenance and Operations	-	-	-	-
Capital Outlay	1,733,982	7,146,400	4,550,500	1,928,000
Subtotal	1,733,982	7,146,400	4,550,500	1,928,000
Miscellaneous - XXX				
Personnel Services	-	-	-	-
Maintenance and Operations	-	-	-	-
Capital Outlay	107,046	925,000	220,100	1,305,000
Subtotal	107,046	925,000	220,100	1,305,000
Street Lighting - 500				
Personnel Services	-	-	-	-
Maintenance and Operations	195,413	206,400	205,800	211,800
Capital Outlay		-	-	
Subtotal	195,413	206,400	205,800	211,800
Air Quality Improvement - 700				
Personnel Services	-	-	-	-
Maintenance and Operations	33,231	31,200	37,554	31,000
Capital Outlay		-	-	
Subtotal	33,231	31,200	37,554	31,000

Park Improvement - 800	_
	-
Personnel Services	
Maintenance and Operations	-
Capital Outlay - 16,700 1,000	-
Subtotal - 16,700 1,000	-
Beach Maintenance - 863	
Personnel Services 355,981 341,100 334,300	337,100
Maintenance and Operations 277,680 492,400 533,500	402,900
Capital Outlay 5,736,790 468,000 468,000	-
Subtotal 6,370,451 1,301,500 1,335,800	740,000
Water Maintenance and Operations - 900	
Personnel Services 1,402,464 1,575,500 1,527,900	1,536,900
Maintenance and Operations 3,387,394 3,696,000 3,391,600	3,800,700
Capital Outlay - 145,000 145,000	-
Subtotal 4,789,858 5,416,500 5,064,500	5,337,600
Sewer Maintenance and Operations - 925	
Personnel Services 850,750 1,171,200 1,024,600	1,213,800
Maintenance and Operations 816,761 337,900 301,800	427,400
Capital Outlay	-
Subtotal 1,667,511 1,509,100 1,326,400	1,641,200
Water Capital - 950	
Personnel Services	-
Maintenance and Operations 449,994 421,000 3,005,407	2,149,900
Capital Outlay 1,800 2,654,500 312,800	2,710,000
Subtotal 451,794 3,075,500 3,318,207	4,859,900
Sewer Capital - 975	
Personnel Services	-
Maintenance and Operations 1,047,122 1,016,500 3,674,875	1,444,800
Capital Outlay 206,240 1,595,000 169,700	550,000
Subtotal 1,253,362 2,611,500 3,844,575	1,994,800
Vehicle Replacement - 980	
Personnel Services	-
Maintenance and Operations 608,984 92,000 392,000	-
Capital Outlay 191,997 264,800 264,800	-
Subtotal 800,981 356,800 656,800	-

	F	Actual Y 2018-19	Amended Budget FY 2019-20	Estimated Actual FY 2019-20	i	Adopted Budget FY 2020-21
TOTAL						
Personnel Services		3,511,078	4,245,400	3,972,500		4,308,100
Maintenance and Operations		8,576,603	8,451,100	13,675,736		11,015,400
Capital Outlay		8,649,830	15,973,400	7,650,300		8,063,000
TOTAL	\$	20,737,511	\$ 28,669,900	\$ 25,298,536	\$	23,386,500
EXPENDITURES BY FUND						
General Fund - 001	\$	2,605,868	\$ 3,288,500	\$ 3,129,200	\$	3,424,400
Street Lighting Assessment District - 002		195,413	206,400	205,800		211,800
Special Projects - 004		9,569	-	62,900		311,000
Air Quality Improvement - 012		33,231	31,200	37,554		31,000
Park Improvement - 016		-	16,700	1,000		-
Water Operations - 017		4,789,858	5,416,500	5,064,500		5,337,600
Water Capital Improvement - 019		451,794	3,075,500	3,318,207		4,859,900
Vehicle Replacement - 021		800,981	356,800	656,800		-
Tidelands - 034		6,370,451	1,301,500	1,335,800		740,000
SB1 RMRA - 039		214,528	550,000	550,000		400,000
Gas Tax - 040		296,823	646,800	216,800		701,800
Measure M2 - 042		207,094	1,588,000	778,400		500,000
Sewer Operations - 043		1,667,511	1,509,100	1,326,400		1,641,200
Sewer Capital Improvement - 044		1,253,362	2,611,500	3,844,575		1,994,800
Traffic Impact - 049		(270)	-	-		-
Citywide Grants - 080		107,046	925,000	220,100		1,305,000
Capital Improvement Projects - 045		1,734,252	7,146,400	4,550,500		1,928,000
TOTAL	\$	20,737,511	\$ 28,669,900	\$ 25,298,536	\$	23,386,500

PROGRAM: FUND:	042 Engineering 001 General Fu	_							
Description	Account Number		Actual 2018-19		Amended Budget Y 2019-20		stimated Actual / 2019-20		Adopted Budget / 2020-21
PERSONNEL SERVICES									
Full-time Salaries	001-042-40001	\$	69,793	\$	142,900	\$	122,800	\$	151,700
Over-time PT	001-042-40002	•	64	·	-	•	100	,	-
Over-time	001-042-40003		224		500		1,000		1,000
Part-time	001-042-40004		13,914		22,800		17,500		24,400
Tuition Reimbursement	001-042-40007		, -		, -		500		2,000
Auto Allowance	001-042-40008		_		-		_		, -
Cell Phone Allowance	001-042-40009		45		100		100		100
Deferred Compensation-Cafeteria	001-042-40010		241		-		_		-
Deferred Compensation	001-042-40011		1,791		3,900		3,500		4,200
PERS Retirement	001-042-40012		14,596		21,400		19,300		20,400
PARS Retirement	001-042-40013		147		300		200		300
Medical Insurance	001-042-40014		6,944		20,900		13,300		17,600
AFLAC Insurance-Cafeteria	001-042-40015		254		300		300		300
Medicare Insurance	001-042-40017		1,330		2,500		2,100		2,700
Life and Disability	001-042-40018		499		1,100		900		1,100
Flexible Spending - Cafeteria	001-042-40022		12		-		_		-
Cafeteria Taxable	001-042-40023		480		900		1,000		1,200
Comptime Buy/Payout	001-042-40026		531		_		-		-
Vacation Buy/Payout	001-042-40027		3,357		_		600		_
Sick Payout	001-042-40028		1,571		-		-		-
Health and Wellness Program	001-042-40032		19		100		600		600
TOTAL PERSONNEL SERVICES	S	\$	115,812	\$	217,700	\$	183,800	\$	227,600
MAINTENANCE AND OPERATION	S								
Office Supplies	001-042-40100	\$	1,964	\$	3,700	\$	3,500	\$	3,200
Public/Legal Notices	001-042-40200	•	304	·	-	·	-	,	-
Memberships and Dues	001-042-40300		1,207		2,100		1,400		1,800
Training and Meetings	001-042-40400		424		3,500		1,200		600
Telephone	001-042-41000		944		-		2,100		-
Rental/Lease Equip	001-042-42000		947		_		1,400		_
Contract Professional	001-042-44000		19,205		35,000		30,000		25,000
	TOTAL MAINTENANCE AND OPERATIONS		24,995	\$	44,300	\$	39,600	\$	30,600
TOTAL EXPENDITURES		\$	140,807	\$	262,000	\$	223,400	\$	258,200
					·		·		

PUBLIC WORKS FY 2020-2021

PROGRAM:	042 Engineering
FUND:	001 General Fund

Explanation of Significant Accounts:

Office Supplies	001-042-40100	Replacing chairs and printing supplies
Memberships and Dues	001-042-40100	APWA, CA Professional Engineer, and City Engineer OC Association
Training and Meetings	001-042-40400	APWA, City Engineer OC Association, Public Works Officers, and Tech Training
Contract Professional	001-042-44000	

Engineering services, Development Engineering Support, AutoCAD software, Grant submittal support, GIS, and Beehive

PROGRAM: FUND:	043 Storm Draii 001 General Fu								
Description	Account Number		Actual ⁄ 2018-19		Amended Budget Y 2019-20		stimated Actual / 2019-20		Adopted Budget / 2020-21
PERSONNEL SERVICES									
Full-time Salaries	001-043-40001	\$	138,811	\$	156,600	\$	141,300	\$	165,800
Overtime PT	001-043-40002	•	41	•	,	•	300	•	-
Over-time	001-043-40003		7,073		9,000		13,100		10,000
Part-time	001-043-40004		2,475		9,000		2,000		17,500
Tuition Reimbursement	001-043-40007		, <u>-</u>		, -		500		2,000
Auto Allowance	001-043-40008		_		-		-		, -
Cell Phone Allowance	001-043-40009		180		200		200		200
Deferred Compensation-Cafeteria	001-043-40010		318		-		_		-
Deferred Compensation	001-043-40011		2,861		3,200		3,000		3,300
PERS Retirement	001-043-40012		34,045		40,700		39,100		44,600
PARS Retirement	001-043-40013		29		100		100		200
Medical Insurance	001-043-40014		24,809		27,400		24,000		30,100
AFLAC Insurance-Cafeteria	001-043-40015		90		100		100		100
Medicare Insurance	001-043-40017		2,141		2,600		2,300		2,900
Life and Disability	001-043-40018		1,281		1,300		1,200		1,400
Flexible Spending - Cafeteria	001-043-40022		11		-		-		-
Cafeteria Taxable	001-043-40023		999		1,600		2,300		3,000
Comptime Buy/Payout	001-043-40026		731		-		1,300		-
Vacation Buy/Payout	001-043-40027		2,427		-		2,900		1,000
Sick Payout	001-043-40028		1,047		-		-		-
Health and Wellness Program	001-043-40032		75		200		400		400
TOTAL PERSONNEL SERVICE	S	\$	219,444	\$	252,000	\$	234,100	\$	282,500
MAINTENANCE AND OPERATION	S								
Memberships and Dues	001-043-40300	\$	63	\$	_	\$	100	\$	=
Training and Meetings	001-043-40400	Ψ	200	Ψ	1,000	Ψ	100	Ψ	200
Equipment and Materials	001-043-40700		8,779		11,000		11,000		11,000
Telephone	001-043-41000		111		11,000		11,000		11,000
Electricity	001-043-41020		18,795		20,000		18,100		20,000
Contract Professional	001-043-44000		124,463		131,500		110,000		116,500
Special Expense - Ironwood	001-043-44001		127,700		3,000		- 10,000		1 10,000
Intergovernmental	001-043-45000		38,475		55,000		45,000		47,000
TOTAL MAINTENANCE AND OPERATIONS		\$	190,886	\$	221,500	\$	184,200	\$	194,700
TOTAL EXPENDITURES	_	\$	410,330	\$	473,500	\$	418,300	\$	477,200
				Ψ	5,555	Ψ	1.15,000	Ψ	,200

PUBLIC WORKS

PROGRAM:	043 Storm Drains
FUND:	001 General Fund

Explanation of Significant Accounts:

Training and Meetings	001-043-40400	CWEA, Quinn Power, and vendor training
Equipment/Materials	001-043-40700	Oil, sand bags, chairs, tables, file cabinets, and cleaning solutions
Contract Professional	001-043-44000	NPDES program consultant, catch basin maint., Beehive annual subscription, storm drain video inspection, catch basin filter replacement, winter storm pump rental, employee uniforms, and WEPS
Special Expense - Ironwood	001-043-44001	Westridge Commercial
Intergovernmental	001-043-45000	State Water Resources Control Board, NPDES County
		Orange Program, AQMD permit fees, and OC Coyote Creek watershed monitoring

PROGRAM: FUND:	044 Street Main 001 General Fu		ance						
Description	Account Number	F	Actual Y 2018-19		Amended Budget Y 2019-20		estimated Actual Y 2019-20		Adopted Budget Y 2020-21
PERSONNEL SERVICES									
Full-time Salaries	001-044-40001	\$	181,007	\$	230,000	\$	217,000	\$	241,400
Over-time	001-044-40003	Ψ.	3,357	Ψ	5,000	Ψ.	18,500	•	10,000
Part-time	001-044-40004		28,652		39,000		42,200		17,400
Tuition Reimbursement	001-044-40007		-		-		1,100		2,000
Auto Allowance	001-044-40008		-		-		1,100		-
Cell Phone Allowance	001-044-40009		45		100		100		100
Deferred Compensation-Cafeteria	001-044-40010		656		-		-		-
Deferred Compensation	001-044-40011		3,125		4,100		4,000		4,300
PERS Retirement	001-044-40012		41,717		51,600		50,300		58,000
PARS Retirement	001-044-40013		372		500		500		200
Medical Insurance	001-044-40014		35,049		42,700		35,700		41,000
AFLAC Insurance-Cafeteria	001-044-40015		89		100		100		100
Medicare Insurance	001-044-40017		3,174		4,100		4,100		4,000
Life and Disability	001-044-40018		1,848		2,100		1,900		2,100
Flexible Spending - Cafeteria	001-044-40022		29		-		-		-
Cafeteria Taxable	001-044-40023		1,377		1,800		3,300		4,700
Comptime Buy/Payout	001-044-40026		417		-		1,500		-
Vacation Buy/Payout	001-044-40027		3,912		-		2,300		1,100
Sick Payout	001-044-40028		1,571		-		-		-
Health and Wellness Program	001-044-40032		19		100		500		500
TOTAL PERSONNEL SERVICES	•	\$	306,416	\$	381,200	\$	384,200	\$	386,900
MAINTENANCE AND OPERATIONS	3								
Memberships and Dues	001-044-40300	\$	183	\$	1,000	\$	300	\$	_
Training and Meetings	001-044-40400	Ψ	330	Ψ	400	Ψ	-	Ψ	500
Equipment and Materials	001-044-40700		29,725		40,900		40,000		31,600
Street Sweeping	001-044-40801		114,976		171,000		155,000		180,000
Telephone	001-044-41000		1,502		2,000		1,900		2,000
Electricity	001-044-41020		18,268		20,000		20,000		20,000
Contract Professional	001-044-44000		570,462		786,000		760,000		909,500
TOTAL MAINTENANCE AND OPERATIONS		\$	735,446	\$	1,021,300	\$	977,200	\$	1,143,600
TOTAL EXPENDITURES			1,041,862	\$	1,402,500	\$	1,361,400	\$	1,530,500
		\$. , -	•		•	. ,		

PROGRAM: 044 Street Maintenance
FUND: 001 General Fund

FY 2020-2021

subscription, Pavement Management Plan and a speed study.

Explanation of Significant Accounts:

Membership Training and Meetings	001-044-40300 001-044-40400	American Public Works Association International Municipal Signal Association
Equipment/Materials	001-044-40700	Asphalt hot/cold mix, graffiti remover gel, flowmix, hand tools, street signs, concrete materials, and boot replacement
Street Sweeping	001-044-40801	Street sweeping and additional Main Street
Contract Professional	001-044-44000	Main Street pavers, concrete repairs, traffic engineering services, TMC traffic engineering, pavement repairs, traffic signal maintenance, annual street maintenance, landscape, Main Street pressure washing, tree trimming, Beehive

PROGRAM:	050 Auto Mainte	enance			
FUND:	001 General Fu	nd			
Description	Account Number	Actual FY 2018-19	Amended Budget FY 2019-20	Estimated Actual FY 2019-20	Adopted Budget FY 2020-21
PERSONNEL SERVICES					
Full-time Salaries	001-050-40001	\$ 64,489	\$ 102,700	\$ 78,500	\$ 105,000
Over-time PT	001-050-40001	23	Ψ 102,700	Ψ 70,300	Ψ 100,000
Over-time	001-050-40003	162	500	-	500
Part-time	001-050-40004	23,350	-	18,400	-
Cell Phone Allowance	001-050-40009	45	100		100
Deferred Compensation-Cafeteria	001-050-40010	12	-	-	-
Deferred Compensation	001-050-40011	1,069	1,500	1,300	1,600
PERS Retirement	001-050-40012	15,228	27,900	24,800	23,400
PARS Retirement	001-050-40013	296	-	200	-
Medical Insurance	001-050-40014	11,479	24,600	13,400	25,500
Medicare Insurance	001-050-40017	1,292	1,500	1,400	1,600
Life and Disability	001-050-40018	654	1,000		1,000
Cafeteria Taxable	001-050-40023	148	300		300
Vacation Buy/Payout	001-050-40027	218	-	600	200
Health and Wellness Program	001-050-40032	19	100	100	300
TOTAL PERSONNEL SERVICE	S	\$ 118,484	\$ 160,200	\$ 139,700	\$ 159,500
MAINTENANCE AND OPERATION	IS.				
Memberships and Dues	001-050-40300	\$ -	\$ 500	\$ -	\$ -
Training and Meetings	001-050-40400	90	1,000	•	-
Equipment and Materials	001-050-40700	57,987	61,000		71,400
Special Departmental	001-050-40800	201,823	221,000		210,000
Telephone	001-050-41000	685	,,,,,,,,,,,,,,,,,,,,,,,,,,,,,,,,,,,,,,	1,400	-
Contract Professional	001-050-44000	28,556	62,700		52,800
TOTAL MAINTENANCE AND O	PERATIONS	\$ 289,141	\$ 346,200	\$ 355,100	\$ 334,200
TOTAL EXPENDITURES		\$ 407,625	\$ 506,400	\$ 494,800	\$ 493,700

Explanation of Significant Accounts:

Memberships and Dues	001-050-40300	Municipal Equipment Maintenance Associations
Training and Meetings	001-050-40400	SAE
Equipment/Materials	001-050-40700	Auto parts, uniforms, and boot replacement
Special Departmental	001-050-40800	Fuels, car wash, detailing, and misc. vehicle expenses
Contract Professional Services	001-050-44000	Vehicle repairs, Fleet Management Software License Cost,
		and Mitchell On-Demand repair

PROGRAM: FUND:	052 Building Ma 001 General Fu				
Description	Account Number	Actual FY 2018-19	Amended Budget FY 2019-20	Estimated Actual FY 2019-20	Adopted Budget FY 2020-21
PERSONNEL SERVICES					
Full-time Salaries	001-052-40001	\$ 91,118	\$ 96,200	\$ 77,400	\$ 103,700
Over-time PT	001-052-40002	85	-	-	-
Over-time	001-052-40003	4,700	6,000	9,900	10,000
Part-time	001-052-40004	4,906	-	14,600	-
Cell Phone Allowance	001-052-40009	45	100	100	100
Deferred Compensation-Cafeteria	001-052-40010	748	-	-	-
Deferred Compensation	001-052-40011	1,643	1,600	1,400	1,700
PERS Retirement	001-052-40012	20,142	24,000	22,000	26,500
PARS retirement	001-052-40013	64	-	100	-
Medical Insurance	001-052-40014	10,873	13,600	9,900	15,900
AFLAC Insurance-Cafeteria	001-052-40015	-	-	100	100
Medicare Insurance	001-052-40017	1,439	1,500	1,400	1,700
Life and Disability	001-052-40018	788	900	700	1,000
Cafeteria Taxable	001-052-40023	1,123	2,100	2,200	2,400
Comptime Buy/Payout	001-052-40026	615	300	2,000	-
Vacation Buy/Payout	001-052-40027	2,372	100	1,800	400
Sick Payout	001-052-40028	1,047	-	-	-
Health and Wellness Program	001-052-40032	19	100	300	300
TOTAL PERSONNEL SERVICES	3	\$ 141,727	\$ 146,500	\$ 143,900	\$ 163,800
MAINTENANCE AND OPERATIONS	2				
Office Supplies Building	001-052-40100	\$ -	\$ -	\$ 100	\$ -
Memberships and Dues	001-052-40300	Ψ _	Ψ _	100	Ψ _
Equipment and Materials	001-052-40700	30,391	30,000	39,400	50,000
Telephone	001-052-41000	35,152	30,000	37,000	38,000
Gas	001-052-41010	4,465	5,200	5,200	5,200
Electricity	001-052-41020	49,087	52,000	50,400	55,000
Contract Professional	001-052-44000	239,856	274,600	249,400	245,000
Intergovernmental	001-052-45000	12,755	14,000	14,000	16,000
Debt Service - Principal	001-052-47888	71,905	74,400	74,400	76,900
Interest Payments	001-052-47999	19,906	17,400	17,400	14,900
TOTAL MAINTENANCE AND OF		\$ 463,517	\$ 497,600	\$ 487,400	\$ 501,000
TOTAL EXPENDITURES		\$ 605,244	\$ 644,100	\$ 631,300	\$ 664,800
		, ,,,,,,,,,,,,,,,,,,,,,,,,,,,,,,,,,,,,,	÷ 3,.30	, 30.,030	

PUBLIC WORKS FY 2020-2021

PROGRAM: 052 Building Maintenance

FUND: 001 General Fund

Explanation of Significant Accounts:

Contract Professional Services 001-052-44000 HVAC maintenance, pest control, elevator maintenance,

janitorial contract, termite control, fire extinguisher maintenance, electrical repairs, building roof repairs,

landscape, and tree trimming

Intergovernmental 001-052-45000 AQMD fees and property tax

PUBLIC WORKS

PROGRAM:	500 Street Light	500 Street Lighting							
FUND:	002 Street Light	002 Street Lighting Assessment District							
Description	Account Number	Actual FY 2018-19		Amended Budget FY 2019-20		Estimated Actual FY 2019-20			Adopted Budget Y 2020-21
MAINTENANCE AND OPERATION	DNS								
Electricity - Street Lighting	002-500-41020	\$	185,649	\$	186,800	\$	186,800	\$	186,800
Contract Professional	002-500-44000		9,764		19,600		19,000		25,000
TOTAL MAINTENANCE AND	OPERATIONS	\$	195,413	\$	206,400	\$	205,800	\$	211,800
TOTAL EXPENDITURES		\$	195,413	\$	206,400	\$	205,800	\$	211,800
		<u> </u>	•		•		•		

Explanation of Significant Accounts:

Contract Professional 002-500-44000 Willdan Financial Services, legal fees, and street light

The Seal Beach Street Lighting Assessment District was formed under the Street Lighting Act of 1919 to finance the maintenance of streetlights and to finance the electricity used by the streetlights by special assessments. Revenue is derived from the District's share of the basic property tax levy and the special district augmentation allocations.

PUBLIC WORKS

PROGRAM:	242 Special Projects								
FUND:	004 Special Projects								
Description	Account Number			Amended Budget FY 2019-20		Estimated Actual FY 2019-20			Adopted Budget Y 2020-21
MAINTENANCE AND OPERATION	9								
Plan Archival - Engineering		\$		\$		\$		\$	1.000
Engineering Plan Check Expense	004-242-41501	Ф	1,665	Ψ	-	Φ	50,000	Ф	310,000
TOTAL MAINTENANCE AND O	PERATIONS	\$	1,665	\$	-	\$	50,000	\$	311,000
TOTAL EXPENDITURES		\$	1,665	\$	-	\$	50,000	\$	311,000

PUBLIC WORKS

PROGRAM: FUND:	244 Special Pro 004 Special Pro	_						
Description	Account Number		tual 018-19	E	mended Budget ' 2019-20	stimated Actual Y 2019-20	В	lopted udget 2020-21
MAINTENANCE AND OPERATIONS	8							
Benches - PW Yard	004-244-41500	\$	7,904	\$	-	\$ 12,900	\$	-
TOTAL MAINTENANCE AND OF	PERATIONS	\$	7,904	\$	-	\$ 12,900	\$	-
TOTAL EXPENDITURES		\$	7,904	\$	-	\$ 12,900	\$	_

PUBLIC WORKS

PROGRAM: FUND:	· · · · · · · · · · · · · · · · · · ·	700 Air Quality Improvement 012 Air Quality Improvement						
Description	Account Number	Actual FY 2018-19		Amended Budget FY 2019-20		_	stimated Actual / 2019-20	Adopted Budget / 2020-21
MAINTENANCE AND OPERATIO	NS							
Contract Professional	012-700-44000	\$	33,231	\$	31,200	\$	37,554	\$ 31,000
TOTAL MAINTENANCE AND	OPERATIONS	\$	33,231	\$	31,200	\$	37,554	\$ 31,000
TOTAL EXPENDITURES		\$	33,231	\$	31,200	\$	37,554	\$ 31,000

Explanation of Significant Accounts:

Contract Professional 012-700-44000 Senior transportation program

PUBLIC WORKS

PROGRAM: FUND:	800 Park Improvement 016 Park Improvement								
Description	Account Number		Actual Y 2018-19		mended Budget ' 2019-20		stimated Actual / 2019-20	В	dopted sudget 2020-21
CAPITAL OUTLAY Capital Projects	016-800-49605	\$	-	\$	16,700	\$	1,000	\$	-
TOTAL CAPITAL OUTLAY		\$	-	\$	16,700	\$	1,000	\$	-
TOTAL EXPENDITURES		\$	-	\$	16,700	\$	1,000	\$	

Explanation of Significant Accounts:

Capital Projects 016-800-49605 Capital Improvement Projects Fund

(effective July 1, 2020, transfers out was no longer used to fund capital improvement projects. Any projects funded using these resources are appropriated directly in the Capital

Improvement Program section)

PROGRAM:	900 Water Main			pera	ations				
FUND:	017 Water Fund	I - C	perations						
Description	Account Number	F	Actual FY 2018-19		Amended Budget 'Y 2019-20	Estimated Actual FY 2019-20			Adopted Budget Y 2020-21
DEDCONNEL CERVICES									
PERSONNEL SERVICES	017 000 40001	φ	015 701	φ	1 002 000	Φ	922,600	Φ	1 012 200
Full-time Salaries Over-time PT	017-900-40001 017-900-40002	\$	815,781 2,129	\$	1,002,800 3,000	\$	2,000	\$	1,013,300
Over-time	017-900-40002		80,173		70,000		72,300		5,000 70,000
Part-time	017-900-40003		164,889		75,600		128,600		19,200
Tuition Reimbursement	017-900-40004		160		4,000		1,400		
Auto Allowance	017-900-40007		900		900		900		4,000 900
Cell Phone Allowance	017-900-40009		900		900		1,000		800
Deferred Comp - Cafeteria	017-900-40010		4,755		900		1,000		-
Deferred Compensation	017-900-40010		16,615		19,600		18,400		19,800
PERS Retirement	017-900-40011		174,380		211,000		200,800		211,700
PARS Retirement	017-900-40013		1,594		1,000		1,100		300
Medical Insurance	017-900-40014		87,017		138,700		105,000		134,000
AFLAC - Cafeteria	017-900-40015		462		600		500		300
Medicare Insurance	017-900-40017		15,473		17,300		16,600		16,800
Life and Disability	017-900-40018		7,646		8,900		7,800		9,100
FICA	017-900-40019		13		-		- 7,000		-
Flexible Spending - Cafeteria	017-900-40022		293		100		3,000		3,700
Cafeteria Taxable	017-900-40023		5,999		10,800		13,800		11,600
Comp-time Buy/Payout	017-900-40026		4,832		-		2,600		,
Vacation Buy/Payout	017-900-40027		13,252		6,200		18,800		11,200
Sick Payout	017-900-40028		1,624		-		3,500		_
Health and Wellness Program	017-900-40032		493		800		2,600		2,600
Medical Waiver	017-900-40033		3,030		3,300		2,900		2,600
Retiree Health Saving	017-900-40034		54		-		1,700		-
TOTAL PERSONNEL SERVIC	ES	\$	1,402,464	\$	1,575,500	\$	1,527,900	\$	1,536,900
MAINTENANCE AND OPERATIO	NS								
Office Supplies	017-900-40100	\$	23,693	\$	32,000	\$	25,000	\$	37,300
Membership and Dues	017-900-40300	*	2,504	*	10,400	•	8,500	•	18,000
Training and Meetings	017-900-40400		377		2,700		600		5,200
Equipment/Materials	017-900-40700		110,280		130,000		140,700		150,000
Special Departmental	017-900-40800		46,074		, -		48,300		50,000
Depreciation	017-900-40900		103,386		-		, -		, -
Telephone	017-900-41000		13,370		16,000		15,000		16,000
Gas	017-900-41010		4,565		5,000		4,000		5,000
Electricity	017-900-41020		180,295		150,000		150,000		150,000
Contract Professional	017-900-44000		275,511		357,700		275,000		385,000
Overhead	017-900-44050		324,500		324,500		324,500		324,500
Intergovernmental	017-900-45000		2,302,839		2,667,700		2,400,000		2,659,700
TOTAL MAINTENANCE AND		\$	3,387,394	\$	3,696,000	\$	3,391,600	\$	3,800,700

PROGRAM: FUND:	900 Water Maintenance and Operations 017 Water Fund - Operations								
Description	Account Number			Amended Budget FY 2019-20		Estimated Actual FY 2019-20		Adopted Budget FY 2020-21	
CAPITAL OUTLAY Vehicles TOTAL CAPITAL OUTLAY	017-900-48075	\$	<u>-</u> -	\$	145,000 145,000	\$	145,000 145,000	\$	<u>-</u>
TOTAL EXPENDITURES		\$	4,789,858	\$	5,416,500	\$	5,064,500	\$	5,337,600

Explanation of Significant Accounts:

Memberships and Dues Training and Meetings	017-900-40300 017-900-40400	USC, OC Backflow, Water Board certificates, and AWWA American Public Works Assoc., and American Water Works Assoc
Equipment/Materials	017-900-40700	Parts for fire hydrants, water production, and distribution system
Contract Professional	017-900-40800	Water quality laboratory testing, landscape maintenance, uniform, pump/VFD/SCADA maintenance, backup power, annual water quality report, underground service alert, professional engineering services, regulatory testing, water break repairs, water conservation consultant, Beehive, Springbrook, Datamatic, and Gov Clarity
Overhead Intergovernmental Vehicle	017-900-44000 017-900-44050 017-900-45000	Overhead charge transfer to General Fund MWDOC, AQMD, and West Orange County Water Board Water meter reader truck

PROGRAM: 950 Water Capital
FUND: 019 Water Capital Improvement Fund

Description	Account Number	Actual FY 2018-19		Amended Budget FY 2019-20		Estimated Actual Y 2019-20	Adopted Budget Y 2020-21
MAINTENANCE AND OPERATION	NS						
Depreciation	019-950-40900	\$	434,970	\$	-	\$ -	\$ -
Transfer Out-Operation	019-950-47002		-		409,000	2,993,407	2,044,200
Principal Payment	019-950-47888		-		-	-	84,400
Interest Expense	019-950-47999		15,024		12,000	12,000	21,300
TOTAL MAINTENANCE AND (PERATIONS	\$	449,994	\$	421,000	\$ 3,005,407	\$ 2,149,900
CAPITAL OUTLAY							
Capital Projects	019-950-49605	\$	1,800	\$	2,654,500	\$ 312,800	\$ 2,710,000
TOTAL CAPITAL OUTLAY		\$	1,800	\$	2,654,500	\$ 312,800	\$ 2,710,000
TOTAL EXPENDITURES		\$	451,794	\$	3,075,500	\$ 3,318,207	\$ 4,859,900

Explanation of Significant Accounts:

Capital Projects 019-950-49605 Capital Improvement Projects Fund

PROGRAM:

FUND:	021 Vehicle Replacement Fund								
Description	Account Number		Actual ' 2018-19		mended Budget 7 2019-20	_	stimated Actual 7 2019-20	В	dopted udget 2020-21
MAINTENANCE AND OPERATIONS Depreciation Transfer Out - Operations	S 021-980-40900 021-980-47002	\$	268,958 340,026	\$	92,000	\$	300,000 92,000	\$	- -
TOTAL MAINTENANCE AND OF	PERATIONS	\$	608,984	\$	92,000	\$	392,000	\$	-
CAPITAL OUTLAY Vehicles TOTAL CAPITAL OUTLAY TOTAL EXPENDITURES	021-980-48075	\$ \$	191,997 191,997 800,981	\$ \$	264,800 264,800 356,800	\$ \$	264,800 264,800 656,800	\$ \$	<u>-</u> -

980 Vehicle Replacement

Explanation of Significant Accounts:

Transfer Out - Operations 021-980-47002 Transfer to Tidelands

Vehicles 021-980-48075 Fleet replacement vehicles and equipment uplifting costs

including radios in the fleet; CERT trailer safety compliance

modification; flatbed trailer

TOTAL EXPENDITURES

PROGRAM: 863 Beach Maintenance **FUND:** 034 Tidelands Beach **Amended Estimated Adopted** Account Actual **Budget** Actual **Budget Description** Number FY 2018-19 FY 2019-20 FY 2019-20 FY 2020-21 PERSONNEL SERVICES 034-863-40001 \$ 170.622 \$ 179.300 178,300 \$ 184.200 **Full-time Salaries** \$ Overtime - PT 034-863-40002 5,071 4,000 2,800 5,000 Over-time 034-863-40003 23,001 20,000 17,000 20,000 Part-time 034-863-40004 72,170 48,800 45,600 28,900 **Tuition Reimbursement** 034-863-40007 500 1,000 Cell Phone Allowance 034-863-40009 54 100 100 100 034-863-40010 Deferred Compensation-Cafeteria 207 **Deferred Compensation** 034-863-40011 3,196 3,700 3,600 3,800 PERS Retirement 034-863-40012 40,221 44,700 44,600 50,100 600 **PARS** Retirement 034-863-40013 908 600 400 Medical Insurance 034-863-40014 30.774 33.500 31.300 34.500 AFLAC Insurance-Cafeteria 034-863-40015 300 300 400 300 3,700 Medicare Insurance 034-863-40017 3,926 3,500 3,600 Life and Disability 034-863-40018 1,565 1,500 1,500 1,600 Flexible Spending - Cafeteria 034-863-40022 6 1,300 318 600 900 Cafeteria Taxable 034-863-40023 Comptime Buy/Payout 034-863-40026 76 200 Vacation Buy/Payout 034-863-40027 2,472 100 3,000 2,000 Sick Payout 034-863-40028 1.047 Health and Wellness Program 034-863-40032 27 100 300 300 Medical Waiver 034-863-40033 20 100 100 355.981 **TOTAL PERSONNEL SERVICES** \$ \$ 341.100 \$ 334.300 337,100 MAINTENANCE AND OPERATIONS 034-863-40700 \$ 24,598 \$ 32,000 \$ 25,000 \$ 38,500 **Equipment and Materials** Special Departmental 034-863-40800 45,100 Telephone 034-863-41000 1.738 2.800 2.800 1.500 Electricity 034-863-41020 2,460 4,100 2,500 4,100 Contract Professional 034-863-44000 246,137 453,500 455,600 357,500 034-863-45000 Intergovernmental 2,747 3,800 **TOTAL MAINTENANCE AND OPERATIONS** \$ 277,680 \$ 492,400 \$ 533,500 402,900 **CAPITAL OUTLAY** \$ Vehicles 034-863-48075 \$ 35,000 \$ 35,000 \$ Capital Projects 034-863-49605 5,736,790 433,000 433,000 **TOTAL CAPITAL OUTLAY** \$ \$ \$ 5,736,790 468,000 468,000 \$

\$

6,370,451

\$

1,301,500

\$

1,335,800

\$

740,000

PUBLIC WORKS FY 2020-2021

PROGRAM: 863 Beach Maintenance FUND: 034 Tidelands Beach

Explanation of Significant Accounts:

Equipment/Materials	034-863-40700	Sandbags, beach tools, pier plumbing (showers & restrooms), beach graffiti abatement, pier railing, signage & Utility maintenance, and diesel fuel for beach equipment

Contract Professional Services 034-863-45000 Surfside beach cleaning, landscape maintenance, uniform, sand berm construction/removal/inspection, tree trimming,

lobbying, sand nourishment, coastal pier engineering, City of

Long Beach

Capital Projects 034-863-49605 Capital Improvement Projects Fund

(effective July 1, 2020, transfers out was no longer used to fund capital improvement projects. Any projects funded using these resources are appropriated directly in the Capital

Improvement Program section)

PUBLIC WORKS

PROGRAM: FUND:	090 SB1 Progra 039 SB1 Progra					
Description	Account Number	Actual / 2018-19	-	Amended Budget Y 2019-20	stimated Actual Y 2019-20	Adopted Budget Y 2020-21
CAPITAL OUTLAY Capital Projects	039-090-49605	\$ 214,528	\$	550,000	\$ 550,000	\$ 400,000
TOTAL CAPITAL OUTLAY		\$ 214,528	\$	550,000	\$ 550,000	\$ 400,000
TOTAL EXPENDITURES		\$ 214,528	\$	550,000	\$ 550,000	\$ 400,000

Explanation of Significant Accounts:

Capital Projects 039-090-49605 Capital Improvement Projects Fund

(effective July 1, 2020, transfers out was no longer used to fund capital improvement projects. Any projects funded using these resources are appropriated directly in the Capital

PROGRAM: FUND:	090 Gas Tax 040 Gas Tax							
Description	Account Number	F	Actual Y 2018-19	-	mended Budget / 2019-20	_	stimated Actual Y 2019-20	Adopted Budget Y 2020-21
MAINTENANCE AND OPERATIO	NS							
Contract Professional	040-090-44000	\$	1,770	\$	1,800	\$	1,800	\$ 1,800
Transfers Out - Operations	040-090-47002		26,900		25,000		25,000	30,000
TOTAL MAINTENANCE AND	OPERATIONS	\$	28,670	\$	26,800	\$	26,800	\$ 31,800
CAPITAL OUTLAY								
Capital Projects	040-090-49605	\$	268,153	\$	620,000	\$	190,000	\$ 670,000
TOTAL CAPITAL OUTLAY		\$	268,153	\$	620,000	\$	190,000	\$ 670,000
TOTAL EXPENDITURES		\$	296,823	\$	646,800	\$	216,800	\$ 701,800

Explanation of Significant Accounts:

Contract Professional 040-090-44000 State Controller - Annual Street Report Transfer Out - Operations 040-090-47002 Transfer to General Fund

Capital Projects 040-090-49605 Capital Improvement Projects Fund

(effective July 1, 2020, transfers out was no longer used to fund capital improvement projects. Any projects funded using these resources are appropriated directly in the Capital

Actual ' 2018-19	-	Amended Budget Y 2019-20	stimated Actual Y 2019-20	Adopted Budget / 2020-21
17,800	\$	-	\$ -	\$ -
17,800	\$	-	\$ -	\$ -
189,294	\$	1,588,000	\$ 778,400	\$ 500,000
189,294	\$	1,588,000	\$ 778,400	\$ 500,000
207,094	\$	1,588,000	\$ 778,400	\$ 500,000
	•	, , , , , , , , , , , , , , , , , , , ,		

Explanation of Significant Accounts:

Capital Projects 042-099-49605 Capital Improvement Projects Fund

(effective July 1, 2020, transfers out was no longer used to fund capital improvement projects. Any projects funded using these resources are appropriated directly in the Capital Improvement Program section)

PROGRAM: 925 Sewer Maintenance and Operations **FUND:** 043 Sewer Operations **Adopted** Amended **Estimated Budget Budget** Account **Actual** Actual FY 2020-21 **Description** Number FY 2018-19 FY 2019-20 FY 2019-20 PERSONNEL SERVICES **Full-time Salaries** 043-925-40001 \$ 597.656 740.700 \$ 618.000 \$ 735.100 Over-time PT 043-925-40002 1,976 1,000 1,900 1,000 Over-time 043-925-40003 43,084 40,000 37,600 40,000 Part-time 043-925-40004 72,420 54,100 54,200 92,000 043-925-40007 **Tuition Reimbursement** 900 2.000 900 900 Auto Allowance 043-925-40008 900 900 Cell Phone Allowance 043-925-40009 810 900 1,000 700 Deferred Comp - Cafeteria 043-925-40010 2,100 **Deferred Comp** 043-925-40011 13,720 16,800 15,700 17,200 **PERS Retirement** 043-925-40012 61 166,900 153,200 159,300 **PARS Retirement** 043-925-40013 801 700 600 1,200 043-925-40014 77,021 115,300 90,600 123,500 Medical Insurance AFLAC Cafeteria 043-925-40015 300 500 600 257 Medicare Insurance 043-925-40017 10.485 12.600 10,500 13.200 Life and Disability 043-925-40018 5,544 6,300 5,000 6,500 **FICA** 043-925-40019 13 Flexible Spending - Cafeteria 043-925-40022 232 100 500 400 Cafeteria - Taxable 043-925-40023 3,389 5,900 6,900 6,300 Comp time Buy/Payout 043-925-40026 2,224 3,800 Vacation Buy/Payout 043-925-40027 14.364 6,200 15,400 10,500 Sick Payout 043-925-40028 1,624 2,500 Unemployment 043-925-40030 Health and Wellness Program 043-925-40032 455 700 1,700 2,200 **Medical Waiver** 043-925-40033 1.561 1.800 1.200 1,500 Retiree Health Savings 043-925-40034 53 1,700 1,213,800 **TOTAL PERSONNEL SERVICES** 850,750 \$ 1,171,200 \$ \$ 1,024,600 **MAINTENANCE AND OPERATIONS** Office Supplies 043-925-40100 2.010 \$ 4.000 \$ 3.500 \$ 4.000 Membership and Dues 1,700 043-925-40300 558 200 1,000 Training and Meetings 2,000 300 8,000 043-925-40400 345 **Equipment and Materials** 043-925-40700 33,057 47,300 55,500 85,000 Prior Year Expense 043-925-40803 722 Depreciation 569,031 043-925-40900 Telephone 043-925-41000 11,500 12,000 8,000 12,000 Gas 043-925-41010 1,109 500 1,000 1,000 24,000 25,000 Electricity 043-925-41020 24,139 24,000 Contract Prof Svcs 043-925-44000 177,400 152,300 222,400 119,751 Overhead 043-925-44050 54,000 54,000 54,000 54,000 Intergovernmental 043-925-45000 539 15,000 3,000 15,000 **TOTAL MAINTENANCE AND OPERATIONS** \$ 816,761 \$ 337,900 \$ 301,800 427,400

PROGRAM: FUND:	925 Sewer Maintenance and Operations 043 Sewer Operations								
Description	Account Number	F	Actual Y 2018-19	-	Amended Budget Y 2019-20	-	Estimated Actual Y 2019-20		Adopted Budget Y 2020-21
CAPITAL OUTLAY Vehicles TOTAL CAPITAL OUTLAY	043-925-48075	\$ \$	<u>-</u>	\$	<u>-</u> -	\$	<u>-</u> -	\$	<u>-</u> -
TOTAL EXPENDITURES		\$	1,667,511	\$	1,509,100	\$	1,326,400	\$	1,641,200

Explanation of Significant Accounts:

Memberships and Dues Training and Meetings Equipment/Materials Contract Professional Services	043-925-40300 043-925-40400 043-925-40700 043-925-44000	CWEA certifications and APWA Training and staff development Equipment, pumps, and pump repair Pump station maintenance, emergency response, sewer cleaning, FOG program, landscape maintenance, uniforms,
		Beehive, Springbrook, and Gov Clarity
Overhead	043-925-44050	Administrative expenses calculated for department
Intergovernmental	043-925-45000	South Coast Air Quality Management District, Orange County Sanitation District, and Orange County property tax

PROGRAM: 975 Sewer Capital FUND: 044 Sewer Capital Fund

Description	Account Number	F	Actual Y 2018-19		Amended Budget Y 2019-20	_	Estimated Actual Y 2019-20		Adopted Budget Y 2020-21
MAINTENANCE AND OPERATION	-	•	500.000	•		•		•	
Depreciation	044-975-40900	\$	502,889	\$	705 500	\$	- 0 400 075	\$	-
Transfer Out - Operation	044-975-47002		341,671		765,500		3,423,875		902,200
Amortization	044-975-47600		12,070		12,100		12,100		-
Principal Payment	044-975-47888		-		-		-		374,300
Interest Expense	044-975-47999		190,492		238,900		238,900		168,300
TOTAL MAINTENANCE AND O	PERATIONS	\$	1,047,122	\$	1,016,500	\$	3,674,875	\$	1,444,800
CAPITAL OUTLAY									
Capital Projects	044-975-49605	\$	206,240	\$	1,595,000	\$	169,700	\$	550,000
TOTAL CAPITAL OUTLAY		\$	206,240	\$	1,595,000	\$	169,700	\$	550,000
TOTAL EXPENDITURES		\$	1,253,362	\$	2,611,500	\$	3,844,575	\$	1,994,800

Explanation of Significant Accounts:

Capital Projects 080-361-49605

Capital Improvement Projects Fund (effective July 1, 2020, transfers out was no longer used to fund capital improvement projects. Any projects funded using these resources are appropriated directly in the Capital Improvement Program section)

PUBLIC WORKS

PROGRAM:	333 Capital Pro	_								
FUND:	045 Capital Imp	045 Capital Improvement Projects								
Description	Account Number	F	Actual Y 2018-19	•	Amended Budget Y 2019-20	_	Estimated Actual Y 2019-20		Adopted Budget Y 2020-21	
CAPITAL OUTLAY Capital Projects	045-333-49605	\$	1,734,252	\$	7.146.400	\$	4,550,500	\$	1,928,000	
TOTAL CAPITAL OUTLAY		\$	1,734,252	\$	7,146,400	\$	4,550,500	\$	1,928,000	
TOTAL EXPENDITURES		\$	1,734,252	\$	7,146,400	\$	4,550,500	\$	1,928,000	

Explanation of Significant Accounts:

Capital Projects 045-333-49605 Capital Improvement Projects Fund

(effective July 1, 2020, transfers out was no longer used to fund capital improvement projects. Any projects funded using these resources are appropriated directly in the Capital

PROGRAM: FUND:	333 - Capital Projects 049 - Traffic Impact						
Description	Account Number	Actual FY 2018-19	Amended Budget FY 2019-20	Estimated Actual FY 2019-20	Adopted Budget FY 2020-21		
CAPITAL OUTLAY Capital Projects	049-333-49605	\$ (270)) \$ -	\$ -	\$ -		
TOTAL CAPITAL OUTLAY		\$ (270)) \$ -	\$ -	\$ -		
TOTAL EXPENDITURES		\$ (270)) \$ -	\$ -	\$ -		

Explanation of Significant Accounts:

Capital Projects 049-333-49605 Capital Improvement Projects Fund

(effective July 1, 2020, transfers out was no longer used to fund capital improvement projects. Any projects funded using these resources are appropriated directly in the Capital

PUBLIC WORKS

PROGRAM: FUND:	XXX Miscellane 080 City-Wide G		6				
Description	Account Number	_	Actual 2018-19	ı	mended Budget / 2019-20	stimated Actual Y 2019-20	Adopted Budget Y 2020-21
CAPITAL OUTLAY							
Capital Projects	080-300-49605	\$	-	\$	-	\$ -	\$ 50,000
Capital Projects	080-361-49605		-		695,000	220,100	550,000
Capital Projects	080-364-49605		107,046		-	-	-
Capital Projects	080-365-49605		-		-	-	505,000
Capital Projects	080-366-49605		-		230,000	-	-
Capital Projects	080-368-49605		-		-	-	200,000
TOTAL CAPITAL OUTLAY		\$	107,046	\$	925,000	\$ 220,100	\$ 1,305,000
TOTAL EXPENDITURES		\$	107,046	\$	925,000	\$ 220,100	\$ 1,305,000

Explanation of Significant Accounts:

Capital Projects 080-361-49605 Capital Improvement Projects Fund

(effective July 1, 2020, transfers out was no longer used to fund capital improvement projects. Any projects funded using these resources are appropriated directly in the Capital

Summary of Appropriations by Account

Description	Account Number	Actual FY 2018-19	Amended Budget FY 2019-20	Estimated Actual FY 2019-20	Adopted Budget FY 2020-21
Description	Humber	1 1 2010-13	1 1 2013-20	1 1 2013-20	1 1 2020-21
PERSONNEL SERVICES					
Full-time Salaries	40001	\$ 2,129,277	\$ 2,651,200	\$ 2,355,900	\$ 2,700,200
Over-Time PT	40002	9,389	8,000	7,100	11,000
Over-Time	40003	161,774	151,000	169,400	161,500
Part-time	40004	382,776	249,300	323,100	199,400
Tuition Reimbursement	40007	160	4,000	4,900	13,000
Auto Allowance	40008	1,800	1,800	2,900	1,800
Cell Phone Allowance	40009	2,124	2,500	2,700	2,200
Deferred Compensation-Cafeteria	40010	9,037	-	-	-
Deferred Compensation	40011	44,020	54,400	50,900	55,900
PERS Retirement	40012	340,390	588,200	554,100	594,000
PARS Retirement	40013	4,211	3,200	3,400	2,600
Medical Insurance	40014	283,966	416,700	323,200	422,100
AFLAC Insurance-Cafeteria	40015	1,452	1,700	2,000	1,800
Medicare Insurance	40017	39,260	45,800	41,900	46,500
Life and Disability	40018	19,825	23,100	19,600	23,800
FICA	40019	26	-	-	-
Flexible Spending - Cafeteria	40022	583	200	3,500	4,100
Cafeteria Taxable	40023	13,833	24,000	30,700	30,800
Comptime Buy/payout	40026	9,426	300	11,400	-
Vacation Buy/Payout	40027	42,374	12,600	45,400	26,400
Sick Payout	40028	9,531	-	6,000	-
Health and Wellness Program	40032	1,126	2,200	6,500	7,200
Medical Waiver	40033	4,611	5,200	4,500	3,800
Retiree Health Savings	40034	107	-	3,400	-
TOTAL PERSONNEL SERVICES		3,511,078	4,245,400	3,972,500	4,308,100
MAINTENANCE AND OPERATIONS					
Office Supplies	40100	27,667	39,700	32,100	44,500
Public/Legal Notices	40200	304	-	-	
Memberships and Dues	40300	4,515	15,700	10,600	20,800
Training and Meetings	40400	1,766	10,600	2,100	14,500
Equipment and Materials	40700	294,817	352,200	381,600	437,500
Special Departmental	40800	247,897	221,000	314,400	260,000
Street Sweeping	40801	114,976	171,000	155,000	180,000
Prior Year Expense	40803	722		-	-
Depreciation	40900	1,879,234	_	300,000	_
Telephone	41000	65,002	62,800	66,900	70,800
Gas	41010	10,139	10,700	10,200	11,200
Electricity	41020	478,693	456,900	451,800	460,900
Citywide Special Projects	41500	9,569	-	62,900	311,000

Summary of Appropriations by Account

			Amended	Estimated	Adopted
	Account	Actual	Budget	Actual	Budget
Description	Number	FY 2018-19	FY 2019-20	FY 2019-20	FY 2020-21
MAINTENANCE AND OPERATIONS	CONTINUED				
Rental/Lease Equip	42000	947	-	1,400	-
Contract Professional	44000	1,668,706	2,331,000	2,153,354	2,371,500
Special Expense - Ironwood/SBTV	44001	-	3,000	-	-
Overhead	44050	378,500	378,500	378,500	378,500
Intergovernmental	45000	2,357,355	2,751,700	2,465,800	2,737,700
Transfer Out - Operation	47002	726,397	1,291,500	6,534,282	2,976,400
Amortization	47600	12,070	12,100	12,100	-
Principal Payments	47888	71,905	74,400	74,400	535,600
Interest Payments	47999	225,422	268,300	268,300	204,500
TOTAL MAINTENANCE AND OPE	RATIONS	8,576,603	8,451,100	13,675,736	11,015,400
CAPITAL OUTLAY					
Vehicles	48075	191,997	444,800	444,800	_
Capital Projects	49605	8,457,833	15,528,600	7,205,500	8,063,000
TOTAL CAPITAL OUTLAY		8,649,830	15,973,400	7,650,300	8,063,000
TOTAL EXPENDITURES		\$ 20,737,511	\$ 28,669,900	\$ 25,298,536	\$ 23,386,500

MANAGING DEPARTMENT HEAD: Director of Public Works

MISSION STATEMENT

Through our leadership and creativity, the Seal Beach Community Services Department makes a positive difference in our community by encouraging resident involvement and strengthening community resiliency. We are inclusive and accessible; we offer diversity of experience and value environmental stewardship and personal development; we provide opportunities for healthy lifestyles and we offer the opportunity for lifelong learning through fun, play, and celebration. To administer planning, programming, budgeting, construction, and maintenance of the City's infrastructure in a cost-effective way that meets the overall needs of the community.

PRIMARY ACTIVITIES

Senior Bus Program - 016

Offers senior services and programs including senior meals-on-wheels, transportation, and tax preparation services. The division also provides important resources to seniors throughout the County.

Park Maintenance - 049

Contract activities include trimming and planting park trees; mowing grass, fixing irrigation lines, playground equipment inspection and maintenance, pesticide application, weed abatement, remove trash in parks and tract entries, and maintenance of portable restrooms. Capital Improvement Program - Parks and Playgrounds - identify projects; seek and secure project funding; coordinate and manage design consultants; prepare project budgets, estimates, designs and specifications; review plans; conduct community meetings and prepare presentations and press releases; prepare Council reports for advertisement, award, and completion of each project; administer construction management; inspection and quality assurance; respond to the public inquiries; adhere to multi-agency funding and environmental requirements; negotiate change orders, claims, and disputes; prepare record progress reports and payments; and prepare record drawings and project closeouts.

Recreation Administration - 070

Department programming encompasses a year-round recreation class program, youth and educational camps, tennis, aquatic and sports league programs, youth and adult activities, facility rentals, and community and special events. The department also offers senior services and programs including senior meals-on-wheels, transportation, and tax preparation services. The department provides staff and/or oversight to the Seal Beach Tennis Center, as well as recreational and park activities at fifteen facility sites throughout the city, including management of the community gardens. Department staff administers special event and film permit processing. The department also provides support to Parks and Recreation Commission.

Sports Leagues - 071

Manages the annual park equipment assessment programs for the purpose of long-term sustainability. The program includes both adult basketball and adult softball.

Leisure Classes - 072

Provide program and service opportunities that allow people of all ages to share, grow, learn, and participate together. Promote community awareness through recreation and special event activities.

Tennis Center - 074

Administers the Seal Beach Tennis Center, located at 3900 Lampson Avenue. The program includes private and group lessons, the SBTC Junior Academy, Junior camps, leagues, social tennis, special events and more. Besides tennis, the facility also provides pickleball courts and fitness programs in the clubhouse with fully equipped fitness center.

Special Projects - 249

Special projects for the Park Maintenance program.

OBJECTIVES

- Provide and promote a high quality congregate senior meals program using a Seal Beach Community Center
- Manage vendor to provide home delivered meals throughout the entire City
- Manage transportation services including; dial-a-ride, shopper shuttle and shuttle services to the congregate meals
- Coordinate free tax preparation for seniors using volunteer resources
- Provide resources to seniors about various programs available throughout the county
- Provide and promote the highest quality of community, social, and recreational programs for the community
- Evaluate the future facility and programming needs of the community and to identify future funding resources to support recreational and community service growth
- Complete the Community Aquatics Center site assessment and implement the design phase
- Complete the Seal Beach Tennis Center site design and implement the construction phase
- · Create additional programs that are operated and administered by City staff
- Create new recreation programs including the Seal Beach Pumpkin Fest and Seal Beach Summer Sendoff
- Create additional methods to promote recreation programs

PERFORMACE MEASURES

	Actual FY 2018-19	Estimated FY 2019-20	Adopted FY 2020-21
Number of classes offered and percentage cancelled	1,400	950	1,200
Number of children served in day camp programs	250	325	150
Number of meals served to senior on the senior meals-on-wheels	7,800	9,500	9,500
Percent of the total number of City trees trimmed	2,096	1,300	2,200

Summary of Appropriations by Program

	Actual FY 2018-19	Amended Budget FY 2019-20	Estimated Actual FY 2019-20	Adopted Budget FY 2020-21
EXPENDITURTES BY PROGRAM	11.2010.10			
Senior Bus Program - 016				
Personnel Services	\$ -	\$ -	\$ -	\$ -
Maintenance and Operations	202,869	220,300	193,100	228,800
Capital Outlay	-	-	-	-
Subtotal	202,869	220,300	193,100	228,800
Park Maintenance - 049				
Personnel Services	86,518	81,900	81,800	85,400
Maintenance and Operations	163,506	216,800	160,700	221,300
Capital Outlay	-	-	· -	· <u>-</u>
Subtotal	250,024	298,700	242,500	306,700
Recreation Administration - 070				
Personnel Services	183,619	198,600	173,100	211,800
Maintenance and Operations	20,822	25,200	22,600	23,700
Capital Outlay	-	-	· -	· <u>-</u>
Subtotal	204,441	223,800	195,700	235,500
Sports Leagues - 071				
Personnel Services	17,130	20,800	13,900	22,700
Maintenance and Operations	5,420	7,200	5,400	7,000
Capital Outlay	-	-	-	-
Subtotal	22,550	28,000	19,300	29,700
Leisure Classes - 072				
Personnel Services	-	-	-	-
Maintenance and Operations	301,000	323,700	257,200	267,100
Capital Outlay	-	-	-	-
Subtotal	301,000	323,700	257,200	267,100
Tennis Center - 074				
Personnel Services	119,271	127,900	86,000	138,100
Maintenance and Operations	108,271	166,200	98,300	122,400
Capital Outlay	-	-	-	-
Subtotal	227,542	294,100	184,300	260,500
Special Projects - 249				
Personnel Services	-	-	-	-
Maintenance and Operations	81,840	89,500	25,000	_
Capital Outlay	, -	-	-	-
Subtotal	81,840	89,500	25,000	_
	·		· · · · · · · · · · · · · · · · · · ·	

Summary of Appropriations by Program

	F	Actual Y 2018-19	Amended Budget FY 2019-20	Estimated Actual FY 2019-20			Adopted Budget FY 2020-21
TOTAL							
Personnel Services		406,538	429,200		354,800		458,000
Maintenance and Operations		883,728	1,048,900		762,300		870,300
Capital Outlay		-	_		-		
TOTAL	\$	1,290,266	\$ 1,478,100	\$	1,117,100	\$	1,328,300
EXPENDITURES BY FUND							
General Fund - 001	\$	1,132,475	\$ 1,331,600	\$	1,029,100	\$	1,256,300
Special Projects - 004		81,840	89,500		25,000		-
Tidelands - 034		75,951	57,000		63,000		72,000
TOTAL	\$	1,290,266	\$ 1,478,100	\$	1,117,100	\$	1,328,300

COMMUNITY SERVICES

PROGRAM: FUND:	016 Senior Bus 001 General Fu		gram						
Description	Account Number	Actual FY 2018-19		Amended Budget FY 2019-20		Estimated Actual FY 2019-20		Adopted Budget FY 2020-21	
MAINTENANCE AND OPERA	TIONS								
Contract Professional	001-016-44000	\$	202,869	\$	220,300	\$	193,100	\$	228,800
TOTAL MAINTENANCE AND OPERATIONS		\$	202,869	\$	220,300	\$	193,100	\$	228,800
TOTAL EXPENDITURES		\$	202,869	\$	220,300	\$	193,100	\$	228,800
					·		·		·

Explanation of Significant Accounts:

Contact Professional 001-016-44000 Senior transportation contractor and Senior meals

PROGRAM: FUND:	049 Park Mainte 001 General Fu				
Description	Account Number	ctual 2018-19	mended Budget / 2019-20	stimated Actual ′ 2019-20	Adopted Budget / 2020-21
PERSONNEL SERVICES					
Full-time Salaries	001-049-40001	\$ 56,877	\$ 54,800	\$ 55,000	\$ 57,300
Over-time PT	001-049-40002	226	500	-	500
Over-time	001-049-40003	907	2,000	-	500
Cell Phone Allowance	001-049-40009	45	100	100	100
Deferred Compensation-Cafeteria	001-049-40010	610	-	-	-
Deferred Compensation	001-049-40011	1,269	1,100	1,100	1,200
PERS Retirement	001-049-40012	15,199	14,900	14,900	17,000
Medical Insurance	001-049-40014	5,796	5,300	5,000	5,400
Medicare Insurance	001-049-40017	862	900	800	900
Life and Disability	001-049-40018	507	500	500	500
Cafeteria Taxable	001-049-40023	915	1,700	1,800	1,800
Comptime Buy/Payout	001-049-40026	-	-	400	-
Vacation Buy/Payout	001-049-40027	2,239	-	2,000	-
Sick Payout	001-049-40028	1,047	-	-	-
Health and Wellness Program	001-049-40032	19	100	200	200
TOTAL PERSONNEL SERVICE	S	\$ 86,518	\$ 81,900	\$ 81,800	\$ 85,400
MAINTENANCE AND OPERATION	IS				
Memberships and Dues	001-049-40300	\$ 250	\$ 400	\$ 300	\$ 400
Training and Meetings	001-049-40400	314	1,400	400	900
Equipment and Materials	001-049-40700	20,236	30,000	15,000	20,000
Electricity	001-049-41020	8,508	10,000	6,600	10,000
Contract Professional	001-049-44000	134,198	175,000	138,400	190,000
TOTAL MAINTENANCE AND O	PERATIONS	\$ 163,506	\$ 216,800	\$ 160,700	\$ 221,300
TOTAL EXPENDITURES		\$ 250,024	\$ 298,700	\$ 242,500	\$ 306,700

Explanation of Significant Accounts:

Membership	001-049-40300	International Society of Arboriculture, Department of Pesticides Regulation, and Pesticides Applicators Professional
Training and Meetings	001-049-40400	International Society of Arboriculture, Department of Pesticides Regulation, and Certified Playground Safety Inspector
Equipment/Materials Contract Professional	001-049-40700 001-049-44000	Park supplies and playground equipment Landscape, portable restrooms, gopher management, irrigation repairs, lighting repairs, fence repairs, playground inspection, SCE license Edison property, irrigation repairs, and replanting

Description	PROGRAM:	070 Recreation	Administration									
Description Account Number Actual FY 2018-19 Budget FY 2019-20 Actual FY 2019-20 Budget FY 2020-21 PERSONNEL SERVICES Full-time Salaries 001-070-40002 370 108,400 \$89,800 109,900 Over-time PT 001-070-40003 2,901 3,000 1,100 2,000 Part-time 001-070-40001 633 3,970 27,000 43,600 Deferred Compensation-Cafeteria 001-070-40011 633 2,300 2,100 2,300 Deferred Compensation 001-070-40011 633 2,300 2,100 2,300 Deferred Compensation 001-070-40011 12,663 2,300 2,100 2,300 Deferred Compensation 001-070-40011 14,954 17,100 15,800 19,200 PERS Retirement 001-070-40013 408 800 400 800 Medical Insurance 001-070-40014 19,235 17,200 22,800 2,800 AFLAC Insurance-Cafeteria 001-070-40014 19,235 1,200 1,800 <th>FUND:</th> <th>001 General Fu</th> <th>nd</th> <th></th> <th></th> <th></th>	FUND:	001 General Fu	nd									
Full-time Salaries 001-070-40001 \$ 101,917 \$ 108,400 \$ 89,800 \$ 109,900 Over-time PT 001-070-40002 370 - 1,500 - Over-time 001-070-40003 2,901 3,000 1,100 2,000 Part-time 001-070-40010 633 - 27,000 43,600 Deferred Compensation 001-070-40011 2,263 2,300 2,100 2,300 PERS Retirement 001-070-40012 14,954 17,100 15,800 19,200 PARS Retirement 001-070-40013 408 800 400 800 Medical Insurance 001-070-40014 19,235 17,200 22,800 25,600 AFLAC Insurance-Cafeteria 001-070-40015 64 100 100 100 Medicare Insurance 001-070-40017 2,089 2,600 1,800 2,600 Life and Disability 001-070-40018 1,030 1,000 1,000 1,000 Cafeteria Taxable 001-070-40020 1,611 1,800 2,700	Description			Budget	Actual	Budget						
Full-time Salaries 001-070-40001 \$ 101,917 \$ 108,400 \$ 89,800 \$ 109,900 Over-time PT 001-070-40002 370 - 1,500 - Over-time 001-070-40003 2,901 3,000 1,100 2,000 Part-time 001-070-40010 633 - 27,000 43,600 Deferred Compensation 001-070-40011 2,263 2,300 2,100 2,300 PERS Retirement 001-070-40012 14,954 17,100 15,800 19,200 PARS Retirement 001-070-40013 408 800 400 800 Medical Insurance 001-070-40014 19,235 17,200 22,800 25,600 AFLAC Insurance-Cafeteria 001-070-40015 64 100 100 100 Medicare Insurance 001-070-40017 2,089 2,600 1,800 2,600 Life and Disability 001-070-40018 1,030 1,000 1,000 1,000 Cafeteria Taxable 001-070-40020 1,611 1,800 2,700	PERSONNEL SERVICES											
Over-time PT Over-time PT Over-time 001-070-40003 370 - 1,500 - 1,500 - 2,000 Over-time 001-070-40004 2,901 3,000 1,100 2,000 Part-time 001-070-40001 633		001-070-40001	\$ 101,917	\$ 108,400	\$ 89,800	\$ 109,900						
Part-time				-		-						
Part-time	Over-time	001-070-40003	2,901	3,000	1,100	2,000						
Deferred Compensation O01-070-40011 2,263 2,300 2,100 2,300 PERS Retirement O01-070-40012 14,954 17,100 15,800 19,200 PARS Retirement O01-070-40013 408 800 400 800 Medical Insurance O01-070-40014 19,235 17,200 22,800 25,600 AFLAC Insurance-Cafeteria O01-070-40015 64 100 100 100 100 Medicare Insurance O01-070-40017 2,089 2,600 1,800 2,600 Life and Disability O01-070-40018 1,030 1,000 1,000 1,000 1,000 Cafeteria Taxable O01-070-40023 2,128 4,000 4,000 4,200 Comptime Buy/Payout O01-070-40026 1,611 1,800 2,700 - Vacation Buy/Payout O01-070-40027 2,314 600 2,500 500 TOTAL PERSONNEL SERVICES \$ 183,619 \$ 198,600 \$ 173,100 \$ 211,800 MAINTENANCE AND OPERATIONS Total Personnel O01-070-40200 115 -	Part-time	001-070-40004	31,702	39,700		43,600						
PERS Retirement 001-070-40012 14,954 17,100 15,800 19,200 PARS Retirement 001-070-40013 408 800 400 800 Medical Insurance 001-070-40014 19,235 17,200 22,800 25,600 AFLAC Insurance-Cafeteria 001-070-40015 64 100 100 100 Medicare Insurance 001-070-40017 2,089 2,600 1,800 2,600 Life and Disability 001-070-40018 1,030 1,000 1,000 1,000 Cafeteria Taxable 001-070-40023 2,128 4,000 4,000 4,200 Comptime Buy/Payout 001-070-40026 1,611 1,800 2,700 - Vacation Buy/Payout 001-070-40027 2,314 600 2,500 - Wellness Health Program 001-070-40032 - - 500 500 TOTAL PERSONNEL SERVICES \$ 183,619 \$ 198,600 \$ 173,100 \$ 211,800 MAINTENANCE AND OPERATIONS <td <="" colspan="6" td=""><td>Deferred Compensation-Cafeteria</td><td>001-070-40010</td><td>633</td><td>-</td><td>-</td><td>-</td></td>	<td>Deferred Compensation-Cafeteria</td> <td>001-070-40010</td> <td>633</td> <td>-</td> <td>-</td> <td>-</td>						Deferred Compensation-Cafeteria	001-070-40010	633	-	-	-
PARS Retirement 001-070-40013 408 800 400 800 Medical Insurance 001-070-40014 19,235 17,200 22,800 25,600 AFLAC Insurance-Cafeteria 001-070-40015 64 100 100 100 Medicare Insurance 001-070-40017 2,089 2,600 1,800 2,600 Life and Disability 001-070-40018 1,030 1,000 1,000 1,000 Cafeteria Taxable 001-070-40023 2,128 4,000 4,000 4,200 Comptime Buy/Payout 001-070-40026 1,611 1,800 2,700 - Vacation Buy/Payout 001-070-40027 2,314 600 2,500 - Wellness Health Program 001-070-40022 314 600 2,500 - TOTAL PERSONNEL SERVICES \$ 183,619 \$ 198,600 \$ 173,100 \$ 211,800 MAINTENANCE AND OPERATIONS Office Supplies 001-070-40200 115 - - - - Public	Deferred Compensation	001-070-40011	2,263	2,300	2,100	2,300						
Medical Insurance 001-070-40014 19,235 17,200 22,800 25,600 AFLAC Insurance-Cafeteria 001-070-40015 64 100 100 100 Medicare Insurance 001-070-40017 2,089 2,600 1,800 2,600 Life and Disability 001-070-40018 1,030 1,000 1,000 1,000 Cafeteria Taxable 001-070-40023 2,128 4,000 4,000 4,200 Comptime Buy/Payout 001-070-40026 1,611 1,800 2,700 - Vacation Buy/Payout 001-070-40027 2,314 600 2,500 - Wellness Health Program 001-070-40032 - - - 500 500 TOTAL PERSONNEL SERVICES \$ 183,619 \$ 198,600 \$ 173,100 \$ 211,800 MAINTENANCE AND OPERATIONS Office Supplies 001-070-40100 \$ 1,097 \$ 1,200 \$ 1,200 \$ 1,000 Public/Legal Notices 001-070-40200 115 - - - -	PERS Retirement	001-070-40012	14,954	17,100	15,800	19,200						
AFLAC Insurance-Cafeteria 001-070-40015 64 100 100 100 Medicare Insurance 001-070-40017 2,089 2,600 1,800 2,600 Life and Disability 001-070-40018 1,030 1,000 1,000 1,000 Cafeteria Taxable 001-070-40023 2,128 4,000 4,000 4,200 Comptime Buy/Payout 001-070-40026 1,611 1,800 2,700 - Vacation Buy/Payout 001-070-40027 2,314 600 2,500 - Wellness Health Program 001-070-40032 - 500 500 500 TOTAL PERSONNEL SERVICES \$ 183,619 \$ 198,600 \$ 173,100 \$ 211,800 MAINTENANCE AND OPERATIONS Office Supplies 001-070-40100 \$ 1,097 \$ 1,200 \$ 1,200 \$ 1,000 Public/Legal Notices 001-070-40200 115 Memberships and Dues 001-070-40300 - 800 800 800 Training and Meetings 001-070-40400 790 800 600 900 Special Departmental 001-070-40800 5,206 8,800 5,000 6,900 Telephone 001-070-41000 331 - 1,400 - Cable Television 001-070-41009 2,026 2,100 2,100 2,100 Contract Professional 001-070-44000 11,257 11,500 \$ 12,000 \$ 1000 TOTAL MAINTENANCE AND OPERATIONS \$ 20,822 \$ 25,200 \$ 22,600 \$ 23,700	PARS Retirement	001-070-40013	408	800	400	800						
Medicare Insurance 001-070-40017 2,089 2,600 1,800 2,600 Life and Disability 001-070-40018 1,030 1,000 1,000 1,000 Cafeteria Taxable 001-070-40023 2,128 4,000 4,000 4,200 Comptime Buy/Payout 001-070-40026 1,611 1,800 2,700 - Vacation Buy/Payout 001-070-40027 2,314 600 2,500 - Wellness Health Program 001-070-40032 - - - 500 500 TOTAL PERSONNEL SERVICES \$ 183,619 \$ 198,600 \$ 173,100 \$ 211,800 MAINTENANCE AND OPERATIONS Office Supplies 001-070-40100 \$ 1,097 \$ 1,200 \$ 1,200 \$ 1,000 Public/Legal Notices 001-070-40200 115 - - - - Memberships and Dues 001-070-40300 - 800 800 800 Torianing and Meetings 001-070-40400 790 800 600 900	Medical Insurance	001-070-40014	19,235	17,200	22,800	25,600						
Life and Disability 001-070-40018 1,030 1,000 1,000 1,000 Cafeteria Taxable 001-070-40023 2,128 4,000 4,000 4,200 Comptime Buy/Payout 001-070-40026 1,611 1,800 2,700 - Vacation Buy/Payout 001-070-40027 2,314 600 2,500 - Wellness Health Program 001-070-40032 - - - 500 500 TOTAL PERSONNEL SERVICES \$ 183,619 \$ 198,600 \$ 173,100 \$ 211,800 MAINTENANCE AND OPERATIONS Office Supplies 001-070-40100 \$ 1,097 \$ 1,200 \$ 1,000 \$ 1,000 Public/Legal Notices 001-070-40200 115 - - - - - Memberships and Dues 001-070-40300 - 800 800 800 800 Training and Meetings 001-070-40400 790 800 600 900 Special Departmental 001-070-41000 331 - 1	AFLAC Insurance-Cafeteria	001-070-40015	64	100	100	100						
Cafeteria Taxable 001-070-40023 2,128 4,000 4,000 4,200 Comptime Buy/Payout 001-070-40026 1,611 1,800 2,700 - Vacation Buy/Payout 001-070-40027 2,314 600 2,500 - Wellness Health Program 001-070-40032 - - 500 500 TOTAL PERSONNEL SERVICES \$ 183,619 \$ 198,600 \$ 173,100 \$ 211,800 MAINTENANCE AND OPERATIONS Office Supplies 001-070-40100 \$ 1,097 \$ 1,200 \$ 1,200 \$ 1,000 Public/Legal Notices 001-070-40200 115 - - - - Memberships and Dues 001-070-40300 - 800 800 800 Training and Meetings 001-070-40400 790 800 600 900 Special Departmental 001-070-40800 5,206 8,800 5,000 6,900 Telephone 001-070-41009 2,026 2,100 2,100 2,100 <td< td=""><td>Medicare Insurance</td><td>001-070-40017</td><td>2,089</td><td>2,600</td><td>1,800</td><td>2,600</td></td<>	Medicare Insurance	001-070-40017	2,089	2,600	1,800	2,600						
Comptime Buy/Payout 001-070-40026 1,611 1,800 2,700 - Vacation Buy/Payout 001-070-40027 2,314 600 2,500 - Wellness Health Program 001-070-40032 - - - 500 500 TOTAL PERSONNEL SERVICES \$ 183,619 \$ 198,600 \$ 173,100 \$ 211,800 MAINTENANCE AND OPERATIONS Office Supplies 001-070-40100 \$ 1,097 \$ 1,200 \$ 1,200 \$ 1,000 Public/Legal Notices 001-070-40200 115 - - - - Memberships and Dues 001-070-40300 - 800 800 800 Training and Meetings 001-070-40400 790 800 600 900 Special Departmental 001-070-40800 5,206 8,800 5,000 6,900 Telephone 001-070-41000 331 - 1,400 - Cable Television 001-070-44000 11,257 11,500 11,500 12,000 <td< td=""><td>Life and Disability</td><td>001-070-40018</td><td>1,030</td><td>1,000</td><td>1,000</td><td>1,000</td></td<>	Life and Disability	001-070-40018	1,030	1,000	1,000	1,000						
Vacation Buy/Payout 001-070-40027 2,314 600 2,500 - Wellness Health Program 001-070-40032 - - 500 500 TOTAL PERSONNEL SERVICES \$ 183,619 \$ 198,600 \$ 173,100 \$ 211,800 MAINTENANCE AND OPERATIONS Office Supplies 001-070-40100 \$ 1,097 \$ 1,200 \$ 1,000 \$ 1,000 Public/Legal Notices 001-070-40200 115 - - - - Memberships and Dues 001-070-40300 - 800 800 800 800 Training and Meetings 001-070-40400 790 800 600 900 Special Departmental 001-070-40800 5,206 8,800 5,000 6,900 Telephone 001-070-41000 331 - 1,400 - Cable Television 001-070-44000 11,257 11,500 11,500 12,000 TOTAL MAINTENANCE AND OPERATIONS \$ 20,822 \$ 25,200 \$ 22,600 \$ 23,700						4,200						
Wellness Health Program 001-070-40032 - - 500 500 TOTAL PERSONNEL SERVICES \$ 183,619 \$ 198,600 \$ 173,100 \$ 211,800 MAINTENANCE AND OPERATIONS Office Supplies 001-070-40100 \$ 1,097 \$ 1,200 \$ 1,200 \$ 1,000 Public/Legal Notices 001-070-40200 115 - - - - Memberships and Dues 001-070-40300 - 800 800 800 800 Training and Meetings 001-070-40400 790 800 600 900 Special Departmental 001-070-40800 5,206 8,800 5,000 6,900 Telephone 001-070-41000 331 - 1,400 - Cable Television 001-070-44000 11,257 11,500 11,500 12,000 TOTAL MAINTENANCE AND OPERATIONS \$ 20,822 \$ 25,200 \$ 22,600 \$ 23,700				•	,	-						
MAINTENANCE AND OPERATIONS \$ 183,619 \$ 198,600 \$ 173,100 \$ 211,800 Office Supplies 001-070-40100 \$ 1,097 \$ 1,200 \$ 1,200 \$ 1,000 Public/Legal Notices 001-070-40200 115	• •		2,314	600	,	-						
MAINTENANCE AND OPERATIONS Office Supplies 001-070-40100 \$ 1,097 \$ 1,200 \$ 1,000 Public/Legal Notices 001-070-40200 115 - - - Memberships and Dues 001-070-40300 - 800 800 800 Training and Meetings 001-070-40400 790 800 600 900 Special Departmental 001-070-40800 5,206 8,800 5,000 6,900 Telephone 001-070-41000 331 - 1,400 - Cable Television 001-070-41009 2,026 2,100 2,100 2,100 Contract Professional 001-070-44000 11,257 11,500 11,500 12,000 TOTAL MAINTENANCE AND OPERATIONS \$ 20,822 \$ 25,200 \$ 22,600 \$ 23,700	Wellness Health Program	001-070-40032	-	-	500	500						
Office Supplies 001-070-40100 \$ 1,097 \$ 1,200 \$ 1,200 \$ 1,000 Public/Legal Notices 001-070-40200 115 -<	TOTAL PERSONNEL SERVICE	S	\$ 183,619	\$ 198,600	\$ 173,100	\$ 211,800						
Office Supplies 001-070-40100 \$ 1,097 \$ 1,200 \$ 1,200 \$ 1,000 Public/Legal Notices 001-070-40200 115 -<	MAINTENANCE AND OPERATION	IS										
Public/Legal Notices 001-070-40200 115 -		_	\$ 1.097	\$ 1,200	\$ 1,200	\$ 1,000						
Memberships and Dues 001-070-40300 - 800 800 800 Training and Meetings 001-070-40400 790 800 600 900 Special Departmental 001-070-40800 5,206 8,800 5,000 6,900 Telephone 001-070-41000 331 - 1,400 - Cable Television 001-070-41009 2,026 2,100 2,100 2,100 Contract Professional 001-070-44000 11,257 11,500 11,500 12,000 TOTAL MAINTENANCE AND OPERATIONS \$ 20,822 \$ 25,200 \$ 22,600 \$ 23,700	• •	001-070-40200		-	-	· ,						
Special Departmental 001-070-40800 5,206 8,800 5,000 6,900 Telephone 001-070-41000 331 - 1,400 - Cable Television 001-070-41009 2,026 2,100 2,100 2,100 Contract Professional 001-070-44000 11,257 11,500 11,500 12,000 TOTAL MAINTENANCE AND OPERATIONS \$ 20,822 \$ 25,200 \$ 22,600 \$ 23,700	•	001-070-40300	-	800	800	800						
Telephone 001-070-41000 331 - 1,400 - Cable Television 001-070-41009 2,026 2,100 2,100 2,100 Contract Professional 001-070-44000 11,257 11,500 11,500 12,000 TOTAL MAINTENANCE AND OPERATIONS \$ 20,822 \$ 25,200 \$ 22,600 \$ 23,700	Training and Meetings	001-070-40400	790	800	600	900						
Cable Television 001-070-41009 2,026 2,100 2,100 2,100 Contract Professional 001-070-44000 11,257 11,500 11,500 12,000 TOTAL MAINTENANCE AND OPERATIONS \$ 20,822 \$ 25,200 \$ 22,600 \$ 23,700	Special Departmental	001-070-40800	5,206	8,800	5,000	6,900						
Contract Professional 001-070-44000 11,257 11,500 11,500 12,000 TOTAL MAINTENANCE AND OPERATIONS \$ 20,822 \$ 25,200 \$ 22,600 \$ 23,700	Telephone	001-070-41000	331	-	1,400	-						
TOTAL MAINTENANCE AND OPERATIONS \$ 20,822 \$ 25,200 \$ 22,600 \$ 23,700	Cable Television	001-070-41009	2,026	2,100	2,100	2,100						
	Contract Professional	001-070-44000	11,257	11,500	11,500	12,000						
TOTAL EXPENDITURES \$ 204,441 \$ 223,800 \$ 195,700 \$ 235,500	TOTAL MAINTENANCE AND O	PERATIONS	\$ 20,822	\$ 25,200	\$ 22,600	\$ 23,700						
	TOTAL EXPENDITURES		\$ 204,441	\$ 223,800	\$ 195,700	\$ 235,500						

Explanation of Significant Accounts:

Memberships and Dues	001-070-40300	Cal Parks Rec Society
Training and Meetings	001-070-40400	Brochure Exchanges and CPRS conference
Special Departmental	001-070-40800	Edison Park use, Plug and Play, music licenses, and
		recreation program/events
Cable Television	001-070-41009	NSBC TV
Contract Professional	001-070-44000	Parking North Seal Beach Comm. Center

PROGRAM: FUND:	071 Sports Lea 001 General Fu	_				
Description	Account Number		Actual ´ 2018-19	Amended Budget Y 2019-20	stimated Actual Y 2019-20	Adopted Budget / 2020-21
PERSONNEL SERVICES						
Over-time PT	001-071-40002	\$	-	\$ -	\$ 600	\$ _
Part-time	001-071-40004		16,127	18,000	12,000	19,800
PARS Retirement	001-071-40013		207	200	200	300
Medical Insurance	001-071-40014		571	2,300	900	2,300
Medicare Insurance	001-071-40017		225	300	200	300
TOTAL PERSONNEL SERVICE	ES	\$	17,130	\$ 20,800	\$ 13,900	\$ 22,700
MAINTENANCE AND OPERATIO	NS					
Equipment and Materials	001-071-40700	\$	5,420	\$ 7,200	\$ 5,400	\$ 7,000
TOTAL MAINTENANCE AND	OPERATIONS	\$	5,420	\$ 7,200	\$ 5,400	\$ 7,000
TOTAL EXPENDITURES		\$	22,550	\$ 28,000	\$ 19,300	\$ 29,700
						,

Explanation of Significant Accounts:

Equipment/Materials 001-071-40700 Equipment for field, softball, basketball, and gym

PROGRAM: FUND:	072 Leisure Cla 001 General Fui							
Description	Account Number				Amended Budget Y 2019-20	stimated Actual / 2019-20	I	Adopted Budget ′ 2020-21
MAINTENANCE AND OPERATION	NS							
Office Supplies	001-072-40100	\$	101	\$	600	\$ 200	\$	600
Public/Legal Notices	001-072-40200		107		-	-		-
Printing	001-072-40201		47,768		50,000	48,000		10,000
Equipment and Materials	001-072-40700		60		2,800	1,500		1,000
Special Departmental	001-072-40800		7,362		19,700	13,900		13,700
Telephone	001-072-41000		2,577		2,600	900		2,800
Electricity	001-072-41020		12,998		15,000	13,300		15,000
Contract Professional	001-072-44000		151,254		175,000	115,000		150,000
Intergovernmental	001-072-45000		2,822		1,000	1,400		2,000
TOTAL MAINTENANCE AND C	PERATIONS	\$	225,049	\$	266,700	\$ 194,200	\$	195,100
TOTAL EXPENDITURES	:	\$	225,049	\$	266,700	\$ 194,200	\$	195,100

Explanation of Significant Accounts:

Printing 001-072-40201 Recreation guide Equipment/Materials 001-072-40700 Building supplies

Special Departmental 001-072-40800 Software maintenance, remote access, and credit card fees

PROGRAM: FUND:	074 Tennis Cen 001 General Fu						
Description	Account Number	Actual Y 2018-19	-	Amended Budget Y 2019-20	stimated Actual / 2019-20		Adopted Budget 7 2020-21
PERSONNEL SERVICES							
Over-time PT Part-time PARS Retirement Medical Insurance Medicare Insurance	001-074-40002 001-074-40004 001-074-40013 001-074-40014 001-074-40017	\$ 113,435 1,453 2,783 1,600	\$	118,200 1,300 6,900 1,500	\$ 1,000 80,100 1,000 2,800 1,100	\$	130,500 1,400 4,600 1,600
TOTAL PERSONNEL SERVICES		\$ 119,271	\$	127,900	\$ 86,000	\$	138,100
MAINTENANCE AND OPERATION Bldg/Material/Supplies Special Departmental Bldg/Ground Materials Telephone Cable Television Gas Electricity Contract Professional Intergovernmental	001-074-40550 001-074-40800 001-074-40950 001-074-41000 001-074-41010 001-074-41020 001-074-44000 001-074-45000	\$ 8,850 439 13,454 642 1,557 575 35,854 46,036 864	\$	18,000 5,700 23,300 600 1,700 800 34,000 82,100	\$ 10,000 1,500 13,500 600 1,700 500 30,500 40,000	\$	13,000 1,700 19,400 600 1,800 800 34,000 51,100
TOTAL MAINTENANCE AND O	PERATIONS	\$ 108,271	\$	166,200	\$ 98,300	\$	122,400
TOTAL EXPENDITURES		\$ 227,542	\$	294,100	\$ 184,300	\$	260,500

Explanation of Significant Accounts:

Bldg/Material/Supplies	001-074-40550	Building supplies, tennis equipment, and office supplies
Special Departmental	001-074-40800	Credit card services, facility website Maintenance, and
		newspaper
Bldg/Ground Materials	001-074-40950	Landscape maintenance
Contract Professional	001-074-45000	Windscreen replacement, pest control, security maintenance, equipment maintenance, tennis professional services, termite treatment tenting, and renovate activity room

COMMUNITY SERVICES

PROGRAM:	249 Special Projects								
FUND:	004 Special Pro	jects							
Description	Account Number	=	Actual 2018-19	ı	mended Budget ′ 2019-20	_	stimated Actual / 2019-20		Adopted Budget Y 2020-21
MAINTENANCE AND OPERATION	S								
Tree Replacement - PW Yard Smart Controller	004-249-41500 004-249-41501	\$	- 81,840	\$	89,500 -	\$	25,000 -	\$	-
TOTAL MAINTENANCE AND O	PERATIONS	\$	81,840	\$	89,500	\$	25,000	\$	-
TOTAL EXPENDITURES		\$	81,840	\$	89,500	\$	25,000	\$	-

PROGRAM:	072 Leisure Classes								
FUND:	034 Tidelands B	034 Tidelands Beach							
Description	Account Number	Amended Actual Budget FY 2018-19 FY 2019-20		Budget	Estimated Actual FY 2019-20			Adopted Budget 7 2020-21	
· · ·									
MAINTENANCE AND OPERATIONS									
Contract Professional	034-072-44000	\$	75,951	\$	57,000	\$	63,000	\$	72,000
TOTAL MAINTENANCE AND O	PERATIONS	\$	75,951	\$	57,000	\$	63,000	\$	72,000
TOTAL EXPENDITURES		\$	75,951	\$	57,000	\$	63,000	\$	72,000

Explanation of Significant Accounts:

Contract Professional 034-072-44000 Recreation programs at the beach water watcher tag

Summary of Appropriations by Account

Description	Account Number	F	Actual Y 2018-19	Amended Budget FY 2019-20		Estimated Actual FY 2019-20		Adopted Budget FY 2020-21	
PERSONNEL SERVICES									
Full-time Salaries	40001	\$	158,794	\$ 163,200	\$	144,800	\$	167,200	
Over-Time PT	40002	·	596	500		3,100		500	
Over-Time	40003		3,808	5,000		1,100		2,500	
Part-time	40004		161,264	175,900		119,100		193,900	
Cell Phone Allowance	40009		45	100		100		100	
Deferred Compensation-Cafeteria	40010		1,243	_		_		-	
Deferred Compensation	40011		3,532	3,400		3,200		3,500	
PERS Retirement	40012		30,153	32,000		30,700		36,200	
PARS Retirement	40013		2,068	2,300		1,600		2,500	
Medical Insurance	40014		28,385	31,700		31,500		37,900	
AFLAC Insurance-Cafeteria	40015		64	100		100		100	
Medicare Insurance	40017		4,776	5,300		3,900		5,400	
Life and Disability	40018		1,537	1,500		1,500		1,500	
Cafeteria Taxable	40023		3,043	5,700		5,800		6,000	
Comptime Buy/payout	40026		1,611	1,800		3,100		-	
Vacation Buy/Payout	40027		4,553	600		4,500		-	
Sick Payout	40028		1,047	-		-		-	
Health and Wellness Program	40032		19	100		700		700	
TOTAL PERSONNEL SERVICES			406,538	429,200		354,800		458,000	
MAINTENANCE AND OPERATIONS									
Office Supplies	40100		1,198	1,800		1,400		1,600	
Public/Legal Notices	40200		222	-		-		-	
Printing	40201		47,768	50,000		48,000		10,000	
Memberships and Dues	40300		250	1,200		1,100		1,200	
Training and Meetings	40400		1,104	2,200		1,000		1,800	
Bldg/Material/Supplies	40550		8,850	18,000		10,000		13,000	
Equipment and Materials	40700		25,716	40,000		21,900		28,000	
Special Departmental	40800		13,007	34,200		20,400		22,300	
Bldg/Ground Materials	40950		13,454	23,300		13,500		19,400	
Telephone	41000		3,550	3,200		2,900		3,400	
Cable Television	41009		3,583	3,800		3,800		3,900	
Gas	41010		575	800		500		800	
Electricity	41020		57,360	59,000		50,400		59,000	
Citywide Special Projects	41500		81,840	89,500		25,000		-	
Contract Professional	44000		621,565	720,900		561,000		703,900	
Intergovernmental	45000		3,686	1,000		1,400		2,000	
TOTAL MAINTENANCE AND OPE	RATIONS		883,728	1,048,900		762,300		870,300	
TOTAL EXPENDITURES		\$	1,290,266	\$ 1,478,100	\$	1,117,100	\$	1,328,300	



THIS PAGE INTENTIONALLY LEFT BLANK

MARINE SAFETY DEPARTMENT

MANAGING DEPARTMENT HEAD: Chief of Marine Safety

MISSION STATEMENT

The Marine Safety Department provides the highest quality safety services in the coastal and aquatic environment for the public through prevention, education, rescue, medical aid, outreach, beach management, and enforcement.

PRIMARY ACTIVITIES

Lifeguard Training Academy

All new and recurrent lifeguards receive training from Seal Beach Marine Safety staff. New beach lifeguard training consists of 120 hours of rescue and medical training. The staff is trained to a level that is certified as "Advanced Agency" from the United States Lifesaving Association.

City-wide AED Program

Seal Beach Marine Safety manages the City of Seal Beach AED (Automated External Defibrillator) Program consisting of 25 AED's located in Police Department vehicles, Lifeguard department vehicles, and in municipal buildings. Marine Safety staff maintains the contract for medical oversight, trains city staff in AED use, and services the AED inventory.

Beach Safety Education

The Marine Safety Department works with the community to spread the message of beach safety through such programs as Project Wipeout, introduced over 25 years ago to prevent spinal cord injuries in Orange County. Through Project Wipeout, Seal Beach Lifeguards participate in the Orange County Fair, the Orange County Youth Expo, and the Project Wipeout Lifeguard Seminar. In addition to this program, Lifeguards actively educate visiting schools, Boy and Girl Scouts and various other groups.

Aquatics - 073

The Pool Lifeguard's primary activities involve pool safety and water safety instruction. Pool lifeguards are stationed around the pool to provide maximum pool surveillance, warn pool users of dangerous activities, rescue people in distress or in danger of drowning, and provide first aid to those in need. Pool Lifeguards check swimmers in for adult lap swim and act as swim lesson instructors during the summer. Swim lessons participants range in age from infants to high school with all levels of abilities. Provide training of full and part-time personnel in basic lifeguard, first aid and defibrillator to fully support year-round pool aquatic program.

Special Projects – 228

Special projects for the Lifeguard program.

Lifeguards - 828

The Beach Lifeguard's primary activities involve safety of the beach going public. Ocean Lifeguards protect an assigned area of beach from a station, or in some instances, patrol a section of beach in a mobile unit, warn of hazardous conditions, rescue people in distress or in danger of drowning, answer questions and give information pertaining to the beach and ocean environment, apply first aid to those in need, remove hazardous obstacles from sand and water, take charge of lost children, advise the public regarding local beach and ocean related ordinances, regulations, safety and conduct, perform other related work as required and maintain a professional and courteous relationship with the public. The Marine Safety Department also administers a Junior Lifeguard Program serving children ages 9-17. Junior Lifeguards are taught ocean and beach safety, lifesaving techniques including CPR and First-Aid, as well as lifesaving competition skills. This program begins at the end of June and ends in mid-August.

PERFORMACE MEASURES

	Actuals 2018	Actuals 2019
Lifeguard rescues	597	477
Number of total medical aids needed	347	282
Number of stingray medical aids needed	509	515
Number of major medical aids needed	41	36
City ordinance violations	34,420	37,678
Public contacts	158,315	209,682
Number of Junior Lifeguards	325	320

The Marine Safety Department's performance measures are presented on a calendar year basis.

Summary of Appropriations by Program

	F	Actual Y 2018-19	•			Estimated Actual FY 2019-20		Adopted Budget Y 2020-21
EXPENDITURTES BY PROGRAM								_
Aquatics - 073								
Personnel Services	\$	95,065	\$	96,000	\$	70,300	\$	100,700
Maintenance and Operations		92,206		113,600		82,100		89,800
Capital Outlay		-		-		-		-
Subtotal		187,271		209,600		152,400		190,500
Special Projects - 228								
Personnel Services		-		-		-		-
Maintenance and Operations		-		-		500		500
Capital Outlay		-		-		-		-
Subtotal		-		-		500		500
Lifeguard - 828								
Personnel Services		1,302,331		1,378,000		1,318,500		1,454,200
Maintenance and Operations		151,726		195,200		165,200		115,900
Capital Outlay		346,799		57,000		57,000		-
Subtotal		1,800,856		1,630,200		1,540,700		1,570,100
TOTAL								
Personnel Services		1,397,396		1,474,000		1,388,800		1,554,900
Maintenance and Operations		243,932		308,800		247,800		206,200
Capital Outlay		346,799		57,000		57,000		
TOTAL	\$	1,988,127	\$	1,839,800	\$	1,693,600	\$	1,761,100
EXPENDITURES BY FUND								
General Fund - 001	\$	187,271	\$	209,600	\$	152,400	\$	190,500
Special Projects - 004		-		-		500		500
Tidelands - 034		1,800,856		1,630,200		1,540,700		1,570,100
TOTAL	\$	1,988,127	\$	1,839,800	\$	1,693,600	\$	1,761,100

MARINE SAFETY

PROGRAM: 073 Aquatics
FUND: 001 General Fund

Description	Account Number	F`	Actual Y 2018-19	-	Amended Budget Y 2019-20	stimated Actual Y 2019-20	Adopted Budget Y 2020-21
PERSONNEL SERVICES							
Over-time PT	001-073-40002	\$	-	\$	-	\$ 100	\$ -
Part-time	001-073-40004		92,556		93,400	68,300	98,000
PARS Retirement	001-073-40013		1,203		1,200	900	1,300
Medicare Insurance	001-073-40017		1,306		1,400	1,000	1,400
Unemployment	001-073-40030		-		-	-	-
TOTAL PERSONNEL SERVICES	S	\$	95,065	\$	96,000	\$ 70,300	\$ 100,700
MAINTENANCE AND OPERATION	S						
Office Supplies	001-073-40100	\$	-	\$	-	\$ -	\$ _
Training and Meetings	001-073-40400		891		2,700	-	2,000
Equipment and Materials	001-073-40700		13,453		29,100	5,000	8,800
Telephone	001-073-41000		2,825		3,000	2,200	3,000
Gas	001-073-41010		15,991		18,900	15,000	16,000
Electricity	001-073-41020		22,533		24,900	24,900	25,000
Contract Professional	001-073-44000		36,513		35,000	35,000	35,000
TOTAL MAINTENANCE AND O	PERATIONS	\$	92,206	\$	113,600	\$ 82,100	\$ 89,800
TOTAL EXPENDITURES		\$	187,271	\$	209,600	\$ 152,400	\$ 190,500

Explanation of Significant Accounts:

Training and Meetings 001-073-40400 CPO Class

Equipment and Materials 001-073-40700 Uniform, pool supplies, pace clocks, chairs, picnic table, and

rescue tubs

Contract Professional 001-073-44000 Pool maintenance

MARINE SAFETY

PROGRAM:	228 Special Projects									
FUND:	004 Special Projects									
Description	Account Number	Actua FY 2018-		В	nended Sudget 2019-20		stimated Actual ' 2019-20		Adopted Budget 7 2020-21	
MAINTENANCE AND OPERATIONS	Φ		ф		Ф	500	Ф	500		
5K/10K - Marine Safety	004-228-41500	\$	-	\$		\$	500	\$	500	
TOTAL MAINTENANCE AND OF	TOTAL MAINTENANCE AND OPERATIONS		-	\$	-	\$	500	\$	500	
TOTAL EXPENDITURES		\$	-	\$	-	\$	500	\$	500	

MARINE SAFETY

PROGRAM: 828 Lifeguard FUND: 034 Tidelands Beach

Description	Account Number	F	Actual Y 2018-19		Amended Budget Y 2019-20		Estimated Actual Y 2019-20	Adopted Budget FY 2020-21	
PERSONNEL SERVICES									
Full-time Salaries	034-828-40001	\$	451,268	\$	468,500	\$	468,900	\$	482,300
Overtime PT	034-828-40002	Ψ	4,251	Ψ	9,000	Ψ	9,000	Ψ	9,000
Over-time	034-828-40003		20,578		18,000		30,000		18,000
Part-time	034-828-40004		438,708		447,300		385,500		474,200
Junior Lifeguard Sal	034-828-40006		72,411		93,000		93,000		98,600
Tuition Reimbursement	034-828-40007		4,760		2,000		4,000		4,000
Auto Allowance	034-828-40008		-,. 55		_,000		-,,,,,		
Cell Phone Allowance	034-828-40009		3,610		3,600		3,600		3,600
Deferred Compensation-Cafeteria	034-828-40010		811		-		-		-
Deferred Compensation	034-828-40011		11,977		11,500		8,700		8,700
PERS Retirement	034-828-40012		172,320		195,400		195,300		221,800
PARS Retirement	034-828-40013		6,602		7,000		7,000		7,400
Medical Insurance	034-828-40014		71,130		75,200		67,000		74,600
Medicare Insurance	034-828-40017		14,784		15,800		15,800		16,400
Life and Disability	034-828-40018		4,125		3,900		3,800		3,900
Cafeteria Taxable	034-828-40023		5,917		10,900		10,400		9,900
Comptime Buy/Payout	034-828-40026		2,727		-		-		2,300
Vacation Buy/Payout	034-828-40027		15,461		15,900		13,900		17,200
Unemployment	034-828-40030		12		-		200		-
Health and Wellness Program	034-828-40032		859		900		2,300		2,300
Medical Waiver	034-828-40033		20		100		100		, -
TOTAL PERSONNEL SERVICE	S	\$	1,302,331	\$	1,378,000	\$	1,318,500	\$	1,454,200
Contract Duefil sieves Tidelend	004 070 44000	Φ		Φ		Φ		Φ	
Contract Prof Leisure Tideland	034-072-44000	\$	- 7 407	\$	- 0.000	\$	7 200	\$	-
Office Supplies	034-828-40100		7,137		9,800		7,200		11,800
Memberships and Dues	034-828-40300		300		1,100		500		1,100
Training and Meetings	034-828-40400		8,080		7,700		3,700		6,700
Marine Maint/Fuel Lifeguard	034-828-40600		13,761		16,000		16,000		16,000
Equipment and Materials	034-828-40700		29,262		29,300		15,000		28,800
Materials & Supplies Jr Lifeguard	034-828-40701		37,159		43,800		41,000		20,000
Special Departmental Special Dept - Jr Lifeguard	034-828-40800 034-828-40806		6,765		14,000		11,000		13,500
Telephone	034-828-41000		39,227 4,698		50,600 4,800		45,000 4,500		4,800
Electricity	034-828-41020		5,287		8,300		13,600		8,300
Contract Professional	034-828-44000		50		400		2,000		400
Intergovernmental	034-828-45000		30		9,400		5,700		
•			<u> </u>				·		4,500
TOTAL MAINTENANCE AND O	PERATIONS	\$	151,726	\$	195,200	\$	165,200	\$	115,900
CAPITAL OUTLAY									
Vehicle	034-828-48075	\$	346,799	\$	57,000	\$	57,000	\$	
TOTAL CAPITAL OUTLAY		\$	346,799	\$	57,000	\$	57,000	\$	
TOTAL EXPENDITURES		\$	1,800,856	\$	1,630,200	\$	1,540,700	\$	1,570,100

MARINE SAFETY

PROGRAM:	828 Lifeguard
FUND:	034 Tidelands Beach

Explanation of Significant Accounts:

Office Supplies	034-828-40100	Tide books, sunscreen, office supplies, logs/EMR forms, awards, and warning signs
Memberships and Dues	034-828-40300	OC training, OC Chief Association, CA Marine Safety Chiefs Association, and SB Lifeguard Association
Training and Meetings	034-828-40400	CPR cards, EMT, USLA, CSLSA, drowning prevention, SCUBA, PC 832, EVOC, and State of the City
Marine Maint/Fuel Lifeguard Equipment and Materials	034-828-40600 034-828-40700	Fuel and maintenance for boat, ATV, and PWC First aid supplies, oxygen maintenance, towers supplies, uniforms, tower phone install, cleaning supplies, EZ up, sun protection, tower maintenance, switchboard repair, tower glass, and rescue paddle boards
Materials & Supplies Jr Lifeguard	034-828-40701	Uniforms, certificates, office supplies, EZX ups, Banquet, Catalina pizza, Express, equipment, paddle boards, video productions, and fins
Special Departmental	034-828-40800	Training room A/V, uniforms, gym equipment and maintenance, dive maintenance, lifeguard jackets, Hot Schedule, and training mannequin
Special Dept - Jr Lifeguard	034-828-40806	Raging Waters, USLA membership, Catalina transportation, mobile, storage, banquet rentals, aquarium distance learning fee, and buses
Contract Professional Intergovernmental	034-828-44000 034-828-45000	Recreation programs at the beach water watcher tag Rescue boat slip fees and OC Task Force drowning prevention

Summary of Appropriations by Account

Description	Account Number	Actual FY 2018-19	Amended Budget FY 2019-20	Estimated Actual FY 2019-20	Adopted Budget FY 2020-21
PERSONNEL SERVICES					
Full-time Salaries	40001	\$ 451,268	\$ 468,500	\$ 468,900	\$ 482,300
Over-Time PT	40002	4,251	9,000	9,100	9,000
Over-Time	40003	20,578	18,000	30,000	18,000
Part-time	40004	531,264	540,700	453,800	572,200
Junior Lifeguard Salaries	40006	72,411	93,000	93,000	98,600
Tuition Reimbursement	40007	4,760	2,000	4,000	4,000
Cell Phone Allowance	40009	3,610	3,600	3,600	3,600
Deferred Compensation-Cafeteria	40010	811	-	-	-
Deferred Compensation	40011	11,977	11,500	8,700	8,700
PERS Retirement	40012	172,320	195,400	195,300	221,800
PARS Retirement	40013	7,805	8,200	7,900	8,700
Medical Insurance	40014	71,130	75,200	67,000	74,600
Medicare Insurance	40017	16,090	17,200	16,800	17,800
Life and Disability	40018	4,125	3,900	3,800	3,900
Cafeteria Taxable	40023	5,917	10,900	10,400	9,900
Comptime Buy/payout	40026	2,727	-	-	2,300
Vacation Buy/Payout	40027	15,461	15,900	13,900	17,200
Unemployment	40030	12	-	200	-
Health and Wellness Program	40032	859	900	2,300	2,300
Medical Waiver	40033	20	100	100	-
TOTAL PERSONNEL SERVICES		1,397,396	1,474,000	1,388,800	1,554,900
MAINTENANCE AND OPERATIONS					
Office Supplies	40100	7,137	9,800	7,200	11,800
Memberships and Dues	40300	300	1,100	500	1,100
Training and Meetings	40400	8,971	10,400	3,700	8,700
Marine Maintenance/Fuel Lifeguard	40600	13,761	16,000	16,000	16,000
Equipment and Materials	40700	42,715	58,400	20,000	37,600
Materials & Supplies Jr Lifeguard	40701	37,159	43,800	41,000	20,000
Special Departmental	40800	6,765	14,000	11,000	13,500
Special Departmental - Jr Lifeguard	40806	39,227	50,600	45,000	· -
Telephone	41000	7,523	7,800	6,700	7,800
Gas	41010	15,991	18,900	15,000	16,000
Electricity	41020	27,820	33,200	38,500	33,300
Citywide Special Projects	41500	-	-	500	500
Contract Professional	44000	36,563	35,400	37,000	35,400
Intergovernmental	45000	-	9,400	5,700	4,500
TOTAL MAINTENANCE AND OPE	RATIONS	243,932	308,800	247,800	206,200

MARINE SAFETY

Summary of Appropriations by Account

Description	Account Number	F	Actual Y 2018-19	Amended Budget Y 2019-20	_	Estimated Actual Y 2019-20	Adopted Budget FY 2020-21	
CAPITAL OUTLAY Vehicles	48075		346,799	57,000		57,000	-	
TOTAL CAPITAL OUTLAY			346,799	57,000		57,000	-	
TOTAL EXPENDITURES		\$	1,988,127	\$ 1,839,800	\$	1,693,600	\$ 1,761,100	



THIS PAGE INTENTIONALLY LEFT BLANK

CAPITAL IMPROVEMENT PROGRAM

MANAGING DEPARTMENT HEAD: Director of Public Works

PRIMARY ACTIVITIES

The Capital Improvement Program (CIP) is comprised of construction projects and equipment purchases (excluding vehicles) which cost \$10,000 or more. The CIP also includes activities that can be planned for or occur on an irregular or one-time basis. Minor capital outlays of less than \$10,000 and reoccurring maintenance activities will be included with the operation and maintenance budget.

The Capital Improvement Program is a plan that identifies the capital projects to be funded during a five-year planning horizon. The CIP is updated annually, and the first year of the plan serves as the current year capital budget. The CIP is a planning document to help City Council systematically schedule and finance capital projects to ensure cost-effectiveness as well as conformance with established policies. The CIP is organized into the same functional groups used for the operating programs. The CIP reflects a balance between capital replacement projects that repair, replace, or enhance existing facilities, equipment or infrastructure, and capital facility projects that significantly expand or add to the City's existing fixed assets.

CIP BUDGET DEVELOPMENT PROCESS

Improvements within the Capital Improvement Plan are generated or identified as follows:

- 1. Advanced planning: Most of the improvements are identified within a Planning document or Master Plan. Many master plans are required by funding agencies. All master plans are adopted by the City Council. Currently the City has master plans adopted as follows:
 - 2008 Master Plan of Drainage
 - 2012 Water Master Plan
 - 2011 Street Tree Master Plan
 - 2011 Facility Master Plan
 - 2012 Fleet Management Plan
 - 2013 Concrete Rehabilitation Master Plan
 - 2013 Park and Community Services Master Plan
 - 2018 Pavement Management Plan
 - 2015 Pier Condition Assessment
 - 2016 Urban Water Management Plan
 - 2018 Sewer Master Plan
- 2. Reaction to need or opportunity: Projects may originate through a need or opportunity, such as a project delivered for the 2019 Winter Storms Preparation.
- 3. Desire from the community: Projects may originate through a desire from the community. One example in the Adopted CIP is the Edison Park Shade Structure Project.

Finally, before a project can be identified for inclusion in the CIP, funding for the project must be secured, or it will remain on a list for future consideration when funding is available.

PHASES OF A CIP PROJECT

The CIP will emphasize project planning with projects typically progressing through the following phases:

1. Permitting and Environmental Analysis. Environmental Analysis is performed on every CIP project to comply with the California Environmental Quality Act (CEQA) and in some cases with the National Environmental Quality Act (NEPA). Permitting is required from a variety of agencies and is assessed for every project. Permits may be necessary from agencies such as the California Coastal Commission, Caltrans, Department of Fish and Wildlife, Army Corps of Engineers, State Lands Commission, County of Orange, etc.

CAPITAL IMPROVEMENT PROGRAM

- 2. Design. Projects are designed in-house with Public Works staff wherever possible. The City's engineering staff in many cases does not have the available time or resources to perform the design, or the expertise to perform the design. In these cases, the City will locate and secure the service of an appropriately qualified consultant. Construction documents including plans and specifications are prepared and approved by the City Council prior to beginning construction.
- 3. Construction. Improvements will be constructed in a manner that will minimize impacts to the residents. The City employs a construction manager and/or inspector (with materials testing) to ensure that all construction projects are carried out safely, and constructed to meet the construction documents.
- 4. Incorporate Into Maintenance Activities. All CIP projects are incorporated into the maintenance activities of the City. The maintenance staff will incorporate any new facilities into all routine inspections and ongoing maintenance programs. Staff will include new facilities into future maintenance budgets.
- 5. Equipment Acquisitions. Equipment acquisitions such as vehicles, heavy machinery, computers, office furnishings, and other equipment items are included in the Capital Improvement Program and are acquired and installed independently from construction contracts.

CATEGORIES OF CIP

The City's CIP is categorized into the following seven major areas:

Water Beach and Pier. The City's Beach and Pier are landmark tourist attractions that draw approximately 2 million visitors per year. The Pier is made up of a wooden deck with lighting, and utility infrastructure. The beach includes 3 parking lots, approximately 2 miles of dry sand beach, 2 sets of public restrooms, 2 parks, and landscaping.

Building and Facilities. The City's Building and Facilities house employees, visitors, tenants, and business owners citywide in 22 structures. Structures include City Hall, Police Station, 2 Fire Stations, a Tennis Center, City maintenance yard facilities, and recreation and community centers. A facility master plan was adopted in FY 2011/12. Projects within this CIP were identified within that Facility Master Plan. Others are included in the unfunded needs. In 2017, the cost was updated to reflect current construction cost.

Parks. The City's Park infrastructure provides landscaping and the City's Urban Forest. Seal Beach has 70 park and landscape sites citywide. The forestry has over 150 species to maintain and nourish. Six projects are included within this year's CIP.

Sewer. The City provides sewer collection for the residents of Seal Beach and passes the raw sewage to the Orange County Sanitation District for treatment. The City's Sewer System has more than 160,000 feet of pipe, 700 manholes, and 7 pump stations.

Storm Drain. The City's Storm Drain System collects surface runoff in 11 drainage areas throughout the City with one Storm Drain pump station.

Streets and Transportation. The City's Streets and Transportation System is responsible for more than 101 lane miles, continuous traffic flow, landscaped medians, traffic signals and utility work within the streets.

Water. The Water Division conveys potable water to all residents, business owners, tenants and the Naval Base. The infrastructure includes two booster stations, two reservoirs, four wells, telemetry, valves, pressure regulation stations, fire hydrants, meters and control center.

ONGOING CAPITAL PROJECTS

The list of ongoing projects includes capital projects that are anticipated to continue in Fiscal Year 2020-21 which the City Council has authorized in prior years and represents the remaining unspent balance of the prior years' appropriations that are needed in Fiscal Year 2020-21 to complete the projects. The City Council has authorized the carryover of unspent appropriations for continuing capital improvement projects through the budget resolution, therefore these amount are not included in the other schedules throughout the Capital Improvement Program Section of this budget. This list is based on the progress of projects during the budget process and may not include all projects that continue in Fiscal Year 2020-21.

Proj#	Project Name	Estimated Remaining Balance
BG0904	Community Swimming Pool	\$ 200,000
BG1504	Citywide Financial Information System	160,000
BG1802	Audio/Visual Council Chambers Upgrade	24,400
BG1808	15 1st Street Building Renovation Project	6,100
BG2001	HVAC Replacements - City Facilities	250,000
BG2002	Citywide Technology - City Facilities	80,000
BG2003	Lifeguard Headquarters	5,500
BG2004	Adolfo Lopez Slope Repair	50,000
BG2005	Citywide Technology - PD	816,800
BP1102	Local Coastal Plan	77,900
BP2002	Beach Yard Perimeter Wall Improvements	75,000
PR2005	Edison Park Improvements	29,800
PR2102	Annual Playground Replacement Program	50,000
SD1901	2018 Enviromental Cleanup Program	51,000
SD2001	2019 Environmental Cleanup Program (City Match)	166,000
SS1401	Sewer Rate Study	50,000
SS1902	6th St. Alley Water/Sewer Repair	100,000
SS1903	Pump Station 35 Upgrades	620,000
SS2001	Annual Manhole Rehabilitation	5,000
ST1809	405 Widening COOP	4,500
ST1811	Lampson Bike Trail Gap Project-Design	222,000
ST2001	Annual Slurry Seal Program	150,000
ST2002	Annual Local Paving Program	224,700
ST2003	Arterial Street Resurfacing Program (ST1903)	250,000
ST2004	Annual Concrete Repair	37,300
ST2006	Citywide Traffic Signal Improvement Program	150,000
ST2007	Annual Street Tree Planting Program	5,000
ST2008	Annual Main Street Paver Repairs	5,000
ST2009	Main Street Improvements Program	386,900
WT0904	Water Pump Station Rehab. Beverly Manor (Analysis & Imp.)	100,000
WT1301	Hellman Ranch Permit	73,800
WT1501	Water Rate Study Update	55,000
WT1603	Water Well Rehab Bolsa Chica	50,000
WT1605	Navy Reservoir Chlorination System Upgrades	140,000
WT1801	SCADA Improvement Upgrade Project	150,000
WT1902	Lampson Well Head Treatment (Preliminary Analysis)	60,000
WT1904	Annual Citywide Water Meter Replacement	50,000
WT1906	Annual Water Valve Replacement Program	50,000
WT2001	Advanced Metering Infrastructure	70,000
	Total Ongoing Capital Improvement Projects	\$ 5,051,700

CAPITAL IMPROVEMENT PROJECTS BY FUNDING SOURCE

No.	Project #	Project Name	Capital Improvement Projects** 045	Water Capital 019
BEACH	I AND PIER*			
1	BP1102	Local Coastal Plan - Phase II	\$ 55,000	\$ -
		Subtotal Beach & Pier	55,000	
BUILD	ING AND FA	CILITIES		
2	BG1504	Citywide Financial Information System	20,000	_
3	BG1808	15 1st Street Building Renovation Project	10,000	-
4	BG2001	HVAC Replacements - City Hall	135,000	-
5	BG2002	Citywide Technology - City Facilities	100,000	-
6	BG2003	Lifeguard Headquarters/PD Substation Replacement	250,000	-
7	BG2005	Citywide Technology - Police Department	80,000	-
8	BG2101	Fire Station #44 Generator	30,000	-
9	BG2102	City Hall Building Staircase Repair/Replacement	200,000	-
10	BG2103	Police Department HQ Building/Site Upgrades	100,000	-
11	BG2104	Lifeguard Headquarters/PD Substation Building Repairs	60,000	-
12	BG2105	Tennis Center Locker Room	60,000	-
		Subtotal Building and Facilities	1,045,000	
PARKS	3			
13	PR2101	Annual Citywide Court Rehabilitation	30,000	_
14	PR2203	Park Playground Equipment Replacement	-	_
		Subtotal Parks	30,000	
	_			
SEWEI		Association of the Bellin British of the control of		
15	SS2101	Annual Manhole Rehabilitation (w/ SmartCover)	-	-
16	SS2102	Sewer Mainline Improvement Program		
		Subtotal Sewer		<u>-</u>
STREE	T AND TRAN	NSPORTATION		
17		Lampson Bike Trail Gap Closure Project	528,000	-
18	ST2003	Arterial Street Resurfacing Program	-	-
19	ST2101	Annual Slurry Seal Program	-	-
20	ST2102	Annual Local Paving Program	-	-
21	ST2103	Arterial Street Resurfacing Program	-	-
22	ST2104	Annual ADA Improvements - Public R/W	-	-
23	ST2105	Annual Striping Program	-	-
24	ST2106	Citywide Traffic Signal Improvement Program	-	-
25	ST2107	Annual Street Tree Planting Program	20,000	-
26	ST2108	Annual Main Street Paver Repairs	-	-
27	ST2109	Seal Beach Traffic Signal Synchronization	250,000	-
28	ST2110	Westminster at Seal Beach Blvd RT Feasibility Study		<u> </u>
		Subtotal Street and Transportation	798,000	<u>-</u>

SB1 RMR/ 039	Α	Gas Tax 040	Measure M2 042		r Capital 044	Gi	ywide rants 080		Total
Ф	c		Φ	c		c	F0 000	¢.	405.000
\$	- \$	-	\$ -	\$	-	Φ	50,000	\$	105,000
	-	-	-		-		50,000		105,000
	_	_	_		_		_		20,000
	_	_	_		_		_		10,000
	_	_	_		_		_		135,000
	_	_	_		_		_		100,000
	_	_	_		_		_		250,000
	_	_	_		_		_		80,000
	_	_	_		_		_		30,000
	_	_	_		_		_		200,000
	_	_	_		_		_		100,000
	_	_	_		_		_		60,000
	_	_	_		_		_		60,000
	-	-			_		-		1,045,000
	_	_	_		_		_		30,000
	_	_	_		_		200,000		200,000
	-		<u> </u>				200,000		230,000
	-	-	-		50,000		-		50,000
	-	-	-		500,000		-		500,000
	-	-	-		550,000		-		550,000
							505,000		1,033,000
	-	150,000	-		-		505,000		
	-	150,000	250,000		-		-		150,000 250,000
400,	-	-	250,000		-		-		400,000
400,	000	400,000	-		-		-		400,000
	-	50,000 50,000	-		-		-		50,000
	-		-		-		-		50,000
	-	50,000	200,000		-		-		200,000
	-	-	200,000		-		-		20,000
	-	- 20.000	-		-		-		
	-	20,000	-		-		- 550 000		20,000
	-	<u>-</u>	- 50,000		- -		550,000		800,000 50,000
400	000	670.000					4 055 000		
400,	UUU	670,000	500,000		-		1,055,000		3,423,000

CAPITAL IMPROVEMENT PROJECTS BY FUNDING SOURCE

No.	Project #	Project Name		Capital provement Projects** 045	Water Capital 019
WATER	₹				
29	WT1301	Hellman Ranch Permit		-	50,000
30	WT1603	Bolsa Chica Well Rehabilitation		-	1,950,000
31	WT1605	Navy Reservoir Chlorination System Upgrades		-	200,000
32	WT1801	SCADA Improvement Upgrade Project		-	30,000
33	WT1902 Lampson Well Head Treatment Study -			100,000	
34	WT2103	LCWA Watermain Lining		-	280,000
35	WT2105	Water System Vulnerability Assessment		-	100,000
		Subtotal Water		-	2,710,000
Total C	apital Impro	vement Projects	\$	1,928,000	\$ 2,710,000

^{*}The Beach and Pier Capital Improvement Projects are paid for by the General Fund as the Tidelands Fund does not generate sufficient revenue to pay for operating and capital costs in full.

^{**}The Capital Improvement Projects 045 fund is funded through transfers from the General Fund 001.

 SB1 RMRA 039	Gas Tax 040	ľ	Measure M2 042	s	ewer Capital 044	Citywide Grants 080	Total
_	_		_		_	_	50,000
_	_		-		_	-	1,950,000
_	_		_		_	-	200,000
-	-		-		-	-	30,000
-	-		-		-	-	100,000
-	-		-		-	-	280,000
-	-		-		-	-	100,000
-	-		-		-	-	2,710,000
\$ 400,000	\$ 670,000	\$	500,000	\$	550,000	\$ 1,305,000 \$	8,063,000

5-YEAR CAPITAL IMPROVEMENT PROGRAM

Funding Source	Adopted Budget FY 2020-21	Proposed Budget FY 2021-22	Proposed Budget FY 2022-23
Capital Improvement Projects - 045*			
BP1102 Local Coastal Plan - Phase II	\$ 55,000	\$ -	\$ -
2 BG1504 Citywide Financial Information System	20,000	Ψ -	Ψ -
3 BG1808 15 First Street Building Renovation Project	10,000	_	_
4 BG2001 HVAC Replacements - City Hall	135,000	_	_
	100,000	-	-
		- 	2 700 000
· · · · · · · · · · · · · · · · · · ·	250,000	550,000	3,700,000
7 BG2005 Citywide Technology - Police Department	80,000	-	-
8 BG2101 Fire Station #44 Generator	30,000	-	-
9 BG2102 City Hall Building Staircase Repairs/Replacement	200,000	25.000	-
10 BG2103 PDHQ Building/Site Upgrades	100,000	35,000	-
11 BG2104 Lifeguard Headquarters/PD Substation Building Repairs	60,000	-	-
12 BG2105 Tennis Center Locker Room	60,000	600,000	-
13 PR2101 Annual Citywide Court Rehabilitation	30,000	30,000	30,000
17 ST1811 Lampson Bike Trail Gap Project (City Match)	528,000	-	-
25 ST2107 Annual Street Tree Planting Program	20,000	20,000	20,000
27 ST2109 Seal Beach Blvd Traffic Signal Synchronization (City Match)	250,000	-	-
36 BG2004 Adolfo Lopez Slope Repair	-	485,000	-
38 PR2102 Annual Playground Replacement Program	-	50,000	250,000
39 PR2204 Zoeter Dog Park	-	15,000	-
40 SD1803 Seal Way Storm Drain Improvements	-	-	750,000
41 ST2009 Main Street Improvements Program		500,000	500,000
Total Capital Improvement Projects - 045	1,928,000	2,285,000	5,250,000
Tidelands - 034			
37 BP2101 8th/10th Street Parking Lot Rehabilitation	_	350,000	_
42 BP2201 Seal Beach Pier Concrete Abutment Restoration	_	400,000	_
43 BP2202 Pier Restroom Restoration	-	180,000	-
	-		300 000
44 BP2203 Beach Planter Rings Replacement	-	300,000	300,000
45 BP2301 Rivers End Restroom Restoration	-	-	300,000
46 BP2401 ADA Ramp from Beach Parking Lot to Eisenhower Park		-	<u> </u>
Total Tidelands - 034		1,230,000	600,000
SB1 RMRA - 039			
20 ST2102 Annual Local Paving Program	400,000	400,000	400,000
Total SB1 RMRA - 039	400,000	400,000	400,000
Gas Tax - 040			
	150,000		
18 ST2003 Arterial Street Resurfacing Program	150,000	-	100 000
21 ST2103 Arterial Street Resurfacing Program	400,000	FO 000	100,000
22 ST2104 Annual ADA Improvements - Public R/W	50,000	50,000	50,000
23 ST2105 Annual Striping Program	50,000	50,000	50,000
26 ST2108 Annual Main Street Paver Repairs	20,000	20,000	20,000
Total Gas Tax - 040	670,000	120,000	220,000

FY 2020-2021

Proposed Budget FY 2023-24	Proposed Budget FY 2024-25	Total	Previously Approved Carryover
•	•	# 55.000	
\$ -	\$ -	\$ 55,000	
-	-	20,000	Yes
-	-	10,000	Yes
-	-	135,000	Yes
-	-	100,000	Yes
5,000,000	-	9,500,000	Yes
-	-	80,000	Yes
-	-	30,000	
-	-	200,000	
-	-	135,000	
-	-	60,000	
-	-	660,000	.,
30,000	30,000	150,000	Yes
-	-	528,000	Yes
20,000	20,000	100,000	Yes
-	-	250,000	
-	-	485,000	Yes
50,000	250,000	600,000	Yes
-	-	15,000	
-	-	750,000	Yes
		1,000,000	Yes
5,100,000	300,000	14,863,000	
•			
-	-	350,000	
-	-	400,000	
-	-	180,000	
-	-	600,000	
-	-	300,000	
300,000	-	300,000	
300,000	-	2,130,000	
400,000	400,000	2,000,000	
400,000	400,000	2,000,000	
· · · · · · · · · · · · · · · · · · ·	•	•	
-	-	150,000	Yes
1,100,000	-	1,600,000	
50,000	50,000	250,000	Yes
50,000	50,000	250,000	
20,000	20,000	100,000	Yes
1,220,000	120,000	2,350,000	
,,		, ,	

5-YEAR CAPITAL IMPROVEMENT PROGRAM

Funding Source	Adopted Budget FY 2020-21	Proposed Budget FY 2021-22	Proposed Budget FY 2022-23
Measure M2 - 042	050.000	050.000	050.000
19 ST2101 Annual Slurry Seal Program	250,000	250,000	250,000
24 ST2106 Citywide Traffic Signal Improvement Program 28 ST2110 Westminster @ Seal Beach Blvd RT Feasibility Study	200,000 50,000	150,000	150,000
, ,	-	400.000	400,000
Total Measure M2 - 042	500,000	400,000	400,000
Citywide Grants - 080			
BP1102 Local Coastal Plan - Phase II	50,000	_	_
14 PR2203 Park Playground Equipment Replacement	200,000	_	_
17 ST1811 Lampson Ave Bicycle Lane Improvements	505,000	_	_
27 ST2109 Seal Beach Blvd Traffic Signal Synchronization	550,000	-	_
Total Citywide Grants - 080	1,305,000	_	
•			
Sewer Capital Improvement - 044			
15 SS2101 Annual Manhole Rehabilitation (w/SmartCover)	50,000	20,000	20,000
16 SS2102 Sewer Mainline Improvement Program	500,000	600,000	600,000
32 WT1801 SCADA Improvement Upgrade Project	-	50,000	50,000
47 SS1902 6th Street Alley Waterline/Sewerline Replacement	-	2,050,000	-
48 SS2303 Sunset Aquatic Park and Adolfo Lopez Pump Station Improv	-	400,000	
Total Sewer Capital Improvement - 044	550,000	3,120,000	670,000
Water Capital Improvement - 019			
29 WT1301 Hellman Ranch Permit	50,000	_	_
30 WT1603 Bolsa Chica Water Well Rehabilitation	1,950,000	100,000	_
31 WT1605 Navy Reservoir Chlorination System Upgrades	200,000	, -	_
32 WT1801 SCADA Improvement Upgrade Project	30,000	100,000	100,000
33 WT1902 Lampson Well Head Treatment	100,000	500,000	1,500,000
34 WT2103 LCWA Watermain Lining	280,000	2,000,000	-
35 WT2105 Water System Vulnerability Assessment	100,000	-	-
47 SS1902 6th Street Alley Waterline/Sewerline Replacement	-	1,165,000	-
49 WT0904 Beverly Manor Water Pump Station Rehabilitation	-	100,000	400,000
50 WT1103 Lampson Avenue East Transmission Main Improvement	-	-	-
51 WT1704 Lampson Ave Transmission Main Repl. (to Seal Beach Blvd)	-	-	-
52 WT2001 Advanced Metering Infrastructure	-	650,000	900,000
53 WT2102 College Park East Waterline Improvements	-	- - -	- -
54 WT2104 Annual Citywide Water Meter Replacement 55 WT2106 Annual Water Valve Replacement Program	-	50,000 50,000	50,000 50,000
56 WT2305 Waterline Improvement Program	-	50,000	250,000
57 WT2301 College Park West Water System Improvements	- -	<u>-</u>	200,000
Total Water Capital Improvement - 019	2,710,000	4,715,000	3,250,000
·			
Total 5-Year Capital Improvement Program	\$ 8,063,000	\$12,270,000	\$10,790,000

^{*}The Capital Improvement Projects 045 fund is funded through transfers from the General Fund 001.

FY 2020-2021

Proposed Budget FY 2023-24	Proposed Budget FY 2024-25	Total	Previously Approved Carryover
250,000	250,000	1 250 000	
250,000 150,000	250,000 150,000	1,250,000 800,000	Yes
130,000	130,000	50,000	162
400,000	400.000		
400,000	400,000	2,100,000	
_	_	50,000	Yes
_	_	200,000	
_	_	505,000	Yes
	-	550,000	
_	-	1,305,000	
-		· · · · ·	
25,000	25,000	140,000	Yes
600,000	600,000	2,900,000	
-	-	100,000	Yes
-	-	2,050,000	Yes
	_	400,000	
625,000	625,000	5,590,000	
		50,000	Yes
_	_	2,050,000	Yes
		200,000	Yes
_	_	230,000	Yes
-	-	2,100,000	Yes
_	_	2,280,000	
-	-	100,000	
-	-	1,165,000	Yes
2,700,000	2,500,000	5,700,000	Yes
-	200,000	200,000	
	300,000	300,000	Yes
900,000	900,000	3,350,000	
-	200,000	200,000	V
50,000	50,000	200,000	Yes
50,000	50,000	200,000	Yes
250,000	250,000 200,000	750,000 200,000	
3 050 000			
3,950,000	4,650,000	19,275,000	
\$11,995,000	\$ 6,495,000	\$ 49,613,000	

Local Coastal Plan - Phase II

No. 1

Project Category	Beach & Pier
Project Name	Local Coastal Plan - Phase II
Project Manager	Les Johnson, Community Development Director
Location	Seal Beach Coastal Zone
Priority	High

Project No.	BP1102
Total Project Cost	\$182,900
Work Performed By	Contract
Project Status	On-going
Alternate Funding Source	None

DESCRIPTION	JUSTIFICATION
The City staff and consultant team will be working with the	A certified Local Coastal Plan (LCP) will allow the City to process certain
California Coastal Commission to prepare and obtain	Coastal Development Permits (CDP) on behalf of the California Coastal
1	Commission. This will translate to shorter processing time, lower permitting costs, and more local control.

On-going Operating & Maintenance Impact:

This LCP will facilitate Coastal Development Permit application process for the City and its residents.



Funding Source	20	Adopted 020-2021 Budget	20	timated 21-2022 Budget	20	stimated 022-2023 Budget	20	stimated 023-2024 Budget	20	stimated 024-2025 Budget	stimated year Total
CIP - 045	\$	55,000	\$	-	\$	-	\$	-	\$	-	\$ 55,000
Grants - 080		50,000		-		-		-		-	50,000
TOTAL	\$	105,000	\$	-	\$	-	\$	-	\$	-	\$ 105,000
Expenditures											
Study	\$	105,000	\$	-	\$	-	\$	-	\$	-	\$ 105,000
TOTAL	\$	105,000	\$	-	\$	-	\$	-	\$	-	\$ 105,000

Citywide Financial Information System No. 2 Project Category Buildings & Facilities Project No. BG1504 Project Name Citywide Financial Information System **Total Project Cost** \$180,000 Project Manager Kelly Telford, Director of Finance Work Performed By Contract Location Citywide **Project Status** On-going Priority High Alternate Funding Source None

DESCRIPTION	JUSTIFICATION
financial management system. A consultant will assist with analysis of city needs and vendor selection. Once the analysis is complete, a software solution will be recommended and a	The City's financial management system is more than 20 years old, and does not provide effective reporting tools to comply with current citywide needs. It operates on an outdated version of Windows which is no longer supported by Microsoft. In order to ensure continuity of business operations, the software needs to be replaced as soon as possible.

On-going Operating & Maintenance Impact:

Upgrading the City's financial system will increase the annual license and maintenance costs for the software, however the amount is unknown at this time.



Funding Source	20	dopted 20-2021 Budget	20	stimated 021-2022 Budget	2	stimated 022-2023 Budget	2	stimated 023-2024 Budget	2	stimated 024-2025 Budget	_	stimated year Total
CIP - 045	\$	20,000	\$	-	\$	-	\$	-	\$	-	\$	20,000
TOTAL	\$	20,000	\$	-	\$	-	\$	-	\$	-	\$	20,000
Expenditures												
Study	\$	20,000	\$	-	\$	-	\$	-	\$	-	\$	20,000
TOTAL	\$	20,000	\$	-	\$	-	\$	-	\$	-	\$	20,000

No. 3

15 1st Street Renovation Project Category Buildings & Facilities Project No. BG1808 Project Name 15 1st Street Renovation Total Project Cost \$16,100 Project Manager Steve Myrter, Director of Public Works Work Performed By Contract Location 15 1st Street **Project Status** On-going Priority High Alternate Funding Source None

DESCRIPTION	JUSTIFICATION
Over the years, modifications were performed by the tenant at various times	The lease term with this restaurant service provider
throughout the lease term. The last comprehensive facility assessment was	expired. In February 2018 the City took possession of this
performed as part of the Citywide Facility Condition Assessment, dated	facility and is preparing it for occupation by a new tenant.
October 2011. The findings for the 15 1st Street Beach Facilities Restaurant	
Building noted that overall the structure of the building is in good conditions.	
The following recommendations were also listed: Perform Condition/Structural	
Facility Assessment, replace tile roof systems, install grease interceptor,	
replace exhaust fans, replace main electrical panel.	
. ,	

On-going Operating & Maintenance Impact:



Funding Source	20	dopted 20-2021 Budget	20	stimated 21-2022 Budget	2	stimated 022-2023 Budget	20	stimated 023-2024 Budget	2	stimated 024-2025 Budget	_	Estimated year Total
CIP - 045	\$	10,000	\$	-	\$	-	\$	-	\$	-	\$	10,000
TOTAL	\$	10,000	\$	-	\$	-	\$	-	\$	-	\$	10,000
Expenditures												
Construction	\$	10,000	\$	-	\$	-	\$	-	\$	-	\$	10,000
TOTAL	\$	10,000	\$	-	\$	-	\$	-	\$	-	\$	10,000

On-going

None

Project Status

Alternate Funding Source

HVAC Replacements - City Hall and Council Chambers Project Category Buildings & Facilities Project Name HVAC Replacements - City Hall and Council Chambers Project Manager Dave Fait, Deputy PW Director / Maintenance & Utilities Project Name HVAC Replacements - City Hall and Council Chambers Project Manager Dave Fait, Deputy PW Director / Maintenance & Utilities No. 4 Project No. BG2001 \$385,000 Work Performed By Contract

JUSTIFICATION
Existing HVAC systems are no longer reliable and are not energy
efficient.

On-going Operating & Maintenance Impact:

Location City Hall

Priority High



Funding Source	20	Adopted 020-2021 Budget	20	stimated 021-2022 Budget	2	stimated 022-2023 Budget	20	stimated 023-2024 Budget	2	stimated 024-2025 Budget	_	stimated year Total
CIP - 045	\$	135,000	\$	-	\$	-	\$	-	\$	-	\$	135,000
TOTAL	\$	135,000	\$	-	\$	-	\$	-	\$	-	\$	135,000
Expenditures												
Construction	\$	135,000	\$	-	\$	-	\$	-	\$	-	\$	135,000
TOTAL	\$	135,000	\$	-	\$	-	\$	-	\$	-	\$	135,000

Citywide Technology - City Facilities No. 5 Project Category Buildings & Facilities Project No. BG2002 Project Name Citywide Technology - City Facilities Total Project Cost \$180,000 Project Manager Patrick Gallegos, Assistant City Manager Work Performed By Contract Location Citywide **Project Status** On-going Priority High Alternate Funding Source None

DESCRIPTION	JUSTIFICATION
To modernize City services through strategic investment and	To meet the technology needs of internal and external customers, the City
management of the City's technology. Project will include City	must provide innovative technology solutions and a secure, reliable, and
website, IT Master Plan, Marine Safety Tower Phone/CAD	dependable technology infrastructure to support City programs and
System and IT infrastructure.	services.

On-going Operating & Maintenance Impact:

Unknown.



Funding Source	20	Adopted 020-2021 Budget	20	stimated 021-2022 Budget	2	stimated 022-2023 Budget	2	stimated 023-2024 Budget	2	stimated 024-2025 Budget	_	stimated year Total
CIP - 045	\$	100,000	\$	-	\$	-	\$	-	\$	-	\$	100,000
TOTAL	\$	100,000	\$	-	\$	-	\$	-	\$	-	\$	100,000
Expenditures												
Construction	\$	100,000	\$	-	\$	-	\$	-	\$	-	\$	100,000
TOTAL	\$	100,000	\$	-	\$	-	\$	-	\$	-	\$	100,000

Lifeguard Headquarters/PD Substation Replacement No. 6 **Project Category** Buildings & Facilities Project No. BG2003 Project Name Lifeguard Headquarters/PD Substation Replacement Total Project Cost \$9,500,000 Project Manager Iris Lee, Deputy PW Director / City Engineer Work Performed By Contract **Location** Lifeguard Headquarters/PD Substation **Project Status** New Priority Medium Alternate Funding Source None

DESCRIPTION	JUSTIFICATION
This project will renovate the existing Lifeguard Headquarters/	The Lifeguard Headquarters was originally built in the 1930's and
Police Department substation. Based on changes in the	modified over the years with the last major modification completed in the
building requirements, renovation may not be	late 1990's The current building will need to be substantially renovated or
feasible/desirable, therefore a new replacement facility is	rebuilt in the near future to continue to meet the needs of the Lifeguard
anticipated to cost approximately \$9.5 million.	Department/Police Department.

On-going Operating & Maintenance Impact:

Renovation/replacement of facility would reduce on-going maintenance of an aged facility.



Funding Source	20	Adopted 020-2021 Budget	Estimated 2021-2022 Budget		Estimated 2022-2023 Budget	Estimated 2023-2024 Budget	Estimated 2024-2025 Budget		Estimated 5-year Total
CIP - 045	\$	250,000	\$	550,000	\$ 3,700,000	\$ 5,000,000	\$	-	\$ 9,500,000
TOTAL	\$	250,000	\$	550,000	\$ 3,700,000	\$ 5,000,000	\$	-	\$ 9,500,000
Expenditures									
Design	\$	250,000	\$	550,000	\$ -	\$ -	\$	-	\$ 800,000
Construction		-		-	3,700,000	5,000,000		-	8,700,000
TOTAL	\$	250,000	\$	550,000	\$ 3,700,000	\$ 5,000,000	\$	-	\$ 9,500,000

No. 7

Citywide Technology - Police Department

Project Category	Buildings & Facilities
Project Name	Citywide Technology - Police Department
Project Manager	Patrick Gallegos, Assistant City Manager
Location	Police Department
Priority	High

Project No.	BG2005
Total Project Cost	\$896,800
Work Performed By	Contract
Project Status	On-going
Alternate Funding Source	None

DESCRIPTION	JUSTIFICATION
To modernize City services through strategic investment and	To meet the technology needs of internal and external customers, the City
management of the City's technology. Project will include	must provide innovative technology solutions and a secure, reliable, and
Body/Vehicle cameras, fixed license plate reader cameras, and	dependable technology infrastructure to support City programs and
other technology upgrades.	services.

On-going Operating & Maintenance Impact:

Unknown.



Funding Source	20	dopted 20-2021 Budget	20	stimated 21-2022 Budget	2	stimated 022-2023 Budget	20	stimated 023-2024 Budget	2	stimated 024-2025 Budget	_	Estimated year Total
CIP - 045	\$	80,000	\$	-	\$	-	\$	-	\$	-	\$	80,000
TOTAL	\$	80,000	\$	-	\$	-	\$	-	\$	-	\$	80,000
Expenditures												
Construction	\$	80,000	\$	-	\$	-	\$	-	\$	-	\$	80,000
TOTAL	\$	80,000	\$	-	\$	-	\$	-	\$	-	\$	80,000

New

None

Project Status

Alternate Funding Source

Fire Station #44 Generator No. 8 Project No. BG2101 Project Name Fire Station #44 Generator Total Project Cost \$30,000 Project Manager Dave Fait, Deputy PW Director / Maintenance & Utilities Work Performed By Contract

DESCRIPTION	JUSTIFICATION
This project will provide a back-up power generation to the Fire	Fire Station #44 is an essential use facility. Back-up generation is
Station #44 facility, allowing for a continuous power solution in	necessary to ensure full operations when electricity is not available
the event of a power outage.	through Southern California Edison.

On-going Operating & Maintenance Impact:

Project Category Buildings & Facilities

Priority High

Location Fire Station #44



Funding Source	20	dopted 20-2021 Budget	202	imated 21-2022 udget	20	stimated 022-2023 Budget	20	stimated 023-2024 Budget	2	stimated 024-2025 Budget	_	Estimated year Total
CIP - 045	\$	30,000	\$	-	\$	-	\$	-	\$	-	\$	30,000
TOTAL	\$	30,000	\$	-	\$	-	\$	-	\$	-	\$	30,000
Expenditures												
Construction	\$	30,000	\$	-	\$	-	\$	-	\$	-	\$	30,000
TOTAL	\$	30,000	\$	-	\$	-	\$	-	\$	-	\$	30,000

City Hall Building Staircase Repairs

No. 9

Project Category	Buildings & Facilities
Project Name	City Hall Building Staircase Repairs
Project Manager	Dave Fait, Deputy PW Director / Maintenance & Utilities
Location	City Hall
Priority	High

Project No	BG2102
Total Project Cost	\$200,000
Work Performed By	Contract
Project Status	New
Alternate Funding Source	None

DESCRIPTION	JUSTIFICATION
This project will replace the an existing staircase on the back of	An existing staircase at City Hall is beyond the point of repair and poses
City Hall.	safety risks. A new staircase will be constructed per current regulatory
	codes to provide adequate ingress/egress points.

On-going Operating & Maintenance Impact:



Funding Source	20	Adopted 020-2021 Budget	Estimated 2021-2022 Budget		Estimated 2022-2023 Budget		Estimated 2023-2024 Budget		Estimated 2024-2025 Budget		Estimated 5-year Total	
CIP - 045	\$	200,000	\$	-	\$	-	\$	-	\$	-	\$	200,000
TOTAL	\$	200,000	\$	-	\$	-	\$	-	\$	-	\$	200,000
Expenditures												
Construction	\$	200,000	\$	-	\$	-	\$	-	\$	-	\$	200,000
TOTAL	\$	200,000	\$	-	\$	-	\$	-	\$	-	\$	200,000

Police Department HQ Building/Site Upgrades

No. 10

Project Category Buildings & Facilities
Project Name Police Department HQ Building/Site Upgrades
Project Manager Dave Fait, Deputy PW Director / Maintenance & Utilities
Location Police Department HQ
Priority High

Project No	BG2103
Total Project Cost	\$135,000
Work Performed By	Contract
Project Status	New
Alternate Funding Source	None

DESCRIPTION	JUSTIFICATION
This project will construct and install various Police Department	The existing lockers and carpet have reached their useful life and are in
Building improvements including replacement of the outside	need of replacement. The new fencing modifications will improve security
lockers, additional perimeter fencing, and modification to the Jail exterior pass through fencing. Project also includes installation of new carpeting throughout the building.	at the facility.

On-going Operating & Maintenance Impact:



Funding Source	Adopted 2020-2021 Budget		Estimated 2021-2022 Budget		Estimated 2022-2023 Budget		Estimated 2023-2024 Budget		2	stimated 024-2025 Budget	Estimated 5-year Total		
CIP - 045	\$	100,000	\$	35,000	\$	-	\$	-	\$	-	\$	135,000	
TOTAL	\$	100,000	\$	35,000	\$	-	\$	-	\$	-	\$	135,000	
Expenditures													
Construction	\$	100,000	\$	35,000	\$	-	\$	-	\$	-	\$	135,000	
TOTAL	\$	100,000	\$	35,000	\$	-	\$	-	\$	-	\$	135,000	

Lifeguard Headquarters/PD Substation Repairs

No. 11

Project Category	Buildings & Facilities
Project Name	Lifeguard Headquarters/PD Substation Repairs
Project Manager	Dave Fait, Deputy PW Director / Maintenance & Utilities
Location	Lifeguard Headquarters/PD Substation
Priority	High

Project No.	BG2104
Total Project Cost	\$60,000
Work Performed By	Contract
Project Status	New
Alternate Funding Source	None

DESCRIPTION	JUSTIFICATION
This project will provide temporary measures to address	The Lifeguard Headquarters was originally built in the 1930's and
immediate needs including new weatherproofing, doors, and	modified over the years with the last major modification completed in the
limited repairs until the building can be removed/replaced.	late 1990's While the building is being assessed for a full building renovation or rebuild, maintenance is required to extend the building's serviceable life.

On-going Operating & Maintenance Impact:



Funding Source	20	dopted 20-2021 Budget	202	Estimated 2021-2022 Budget		Estimated 2022-2023 Budget		Estimated 2023-2024 Budget		Estimated 2024-2025 Budget		Estimated 5-year Total	
CIP - 045	\$	60,000	\$	-	\$	-	\$	-	\$	-	\$	60,000	
TOTAL	\$	60,000	\$	-	\$	-	\$	-	\$	-	\$	60,000	
Expenditures													
Construction	\$	60,000	\$	-	\$	-	\$	-	\$	-	\$	60,000	
TOTAL	\$	60,000	\$	-	\$	-	\$	-	\$	-	\$	60,000	

Tennis Center Locker Room

No. 12

Project Category	Buildings & Facilities
Project Name	Tennis Center Locker Room
Project Manager	Iris Lee, Deputy PW Director / City Engineer
Location	Tennis Center
Priority	Medium

Project No	BG2105
Total Project Cost	\$660,000
Work Performed By	Contract
Project Status	New
Iternate Funding Source	None

DESCRIPTION	JUSTIFICATION
renovate the facilities' aging restrooms and bring them up to	The Tennis Center Locker Room/Gym was built in the 1970's and is need of a complete renovation including replacement of the showers that are currently non-operative.

On-going Operating & Maintenance Impact:



Funding Source	20	•		2020-2021 2021		stimated 021-2022 Budget	1-2022 2022-2023		Estimated 2023-2024 Budget			Estimated 2024-2025 Budget		Estimated 5-year Total	
CIP - 045	\$	60,000	\$	600,000	\$	-	\$	-	\$	-	\$	660,000			
TOTAL	\$	60,000	\$	600,000	\$	-	\$	-	\$	-	\$	660,000			
Expenditures															
Design	\$	60,000	\$	-	\$	-	\$	-	\$	-	\$	60,000			
Construction		-		600,000		-		-		-		600,000			
TOTAL	\$	60,000	\$	600,000	\$	-	\$	-	\$	-	\$	660,000			

On-going

None

Project Status

Alternate Funding Source

Annual Citywide Court Rehabilitation No. 13 Project No. PR2101 Project Name Annual Citywide Court Rehabilitation Total Project Cost \$150,000 Project Manager Tim Kelsey, Recreation Manager Work Performed By Contract

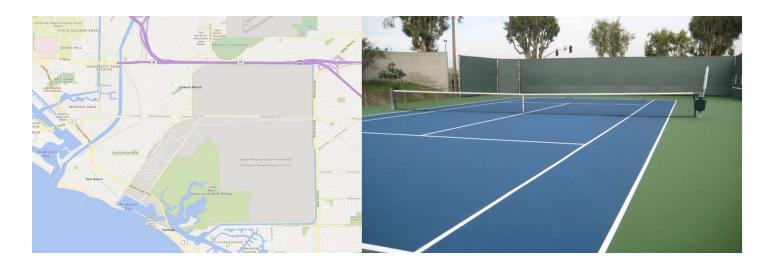
DESCRIPTION	JUSTIFICATION
This annual Citywide Court Rehabilitation program will provide	To provide on-going maintenance for the City's tennis courts to extend its
funding for continuous rehabilitation of the City's tennis courts.	useful life.

On-going Operating & Maintenance Impact:

Project Category Parks

Location Citywide

Priority Medium



Funding Source	Adopted 2020-2021 Budget		Estimated 2021-2022 Budget		Estimated 2022-2023 Budget		Estimated 2023-2024 Budget		Estimated 2024-2025 Budget		Estimated 5-year Total	
CIP - 045	\$	30,000	\$	30,000	\$	30,000	\$	30,000	\$	30,000	\$	150,000
TOTAL	\$	30,000	\$	30,000	\$	30,000	\$	30,000	\$	30,000	\$	150,000
Expenditures												
Construction	\$	30,000	\$	30,000	\$	30,000	\$	30,000	\$	30,000	\$	150,000
TOTAL	\$	30,000	\$	30,000	\$	30,000	\$	30,000	\$	30,000	\$	150,000

Park Playground Equipment Replacement No. 14 Project Category Parks Project No. PR2203 Project Name Park Playground Equipment Replacement Total Project Cost \$200,000 Project Manager Tim Kelsey, Recreation Manager Work Performed By Contract Location Citywide **Project Status** New Priority Medium Alternate Funding Source Grant

DESCRIPTION	JUSTIFICATION
equipment at City playgrounds.	Certain playground pieces are reaching their serviceable life, where localized repairs and maintenance is not desirable. This project will replace those deteriorated pieces with new ones to provide enhanced safety and play value for the community.

On-going Operating & Maintenance Impact:



Funding Source	Adopted 2020-2021 Budget		Estimated 2021-2022 Budget		Estimated 2022-2023 Budget		Estimated 2023-2024 Budget		Estimated 2024-2025 Budget		Estimated 5-year Total	
Grants - 080	\$	200,000	\$	-	\$	-	\$	-	\$	-	\$	200,000
TOTAL	\$	200,000	\$	-	\$	-	\$	-	\$	-	\$	200,000
Expenditures												
Construction	\$	200,000	\$	-	\$	-	\$	-	\$	-	\$	200,000
TOTAL	\$	200,000	\$	-	\$	-	\$	-	\$	-	\$	200,000

Annual Manhole Rehabilitation (w/ SmartCover) No. 15 Project Category Sewer System Project No. SS2101 Project Name Annual Manhole Rehabilitation (w/ SmartCover) **Total Project Cost** \$140,000 Project Manager Dave Fait, Deputy PW Director Maintenance & Utilities Work Performed By Contract Location Citywide **Project Status** On-going Priority Medium **Alternate Funding Source** None

DESCRIPTION	JUSTIFICATION
	The majority of the City's sewer manholes were constructed approximately 40 years ago and in need of maintenance due to traffic loads, water tables, and other traffic and environmental factors. The intent of this program is to extend the useful life of these aging manholes through the installation of a structural coating.

On-going Operating & Maintenance Impact:

Constructing the project will reduce maintenance activities.



Funding Source	20	dopted 20-2021 Budget	20	stimated 21-2022 Budget	Estimated 2022-2023 Budget		Estimated 2023-2024 Budget		Estimated 2024-2025 Budget		_	stimated /ear Total
Sewer Capital - 044	\$	50,000	\$	20,000	\$	20,000	\$	25,000	\$	25,000	\$	140,000
TOTAL	\$	50,000	\$	20,000	\$	20,000	\$	25,000	\$	25,000	\$	140,000
Expenditures												
Construction	\$	50,000	\$	20,000	\$	20,000	\$	25,000	\$	25,000	\$	140,000
TOTAL	\$	50,000	\$	20,000	\$	20,000	\$	25,000	\$	25,000	\$	140,000

Sewer Mainline Improvement Program No. 16 Project Category Sewer System Project No. SS2102 Project Name Sewer Mainline Improvement Program Total Project Cost \$2,900,000 Project Manager Dave Fait, Deputy PW Director / Maintenance & Utilities Work Performed By Contract Location Citywide **Project Status** New Priority Medium Alternate Funding Source None

DESCRIPTION	JUSTIFICATION
This program will program will provide on-going sewer line	The Sewer Master Plan identified several sewer lines that have
infrastructure improvements to maintain system integrity.	deflections, cracks and pipe sections that are past their useful life. These pipe sections have reached their useful life and are in need of replacement. This program will safeguard services reliability of the City's wastewater system, and extend its serviceable life.

On-going Operating & Maintenance Impact:

Constructing the project will reduce maintenance activities.



Funding Source	20	Adopted 020-2021 Budget	20	stimated 021-2022 Budget	20	stimated 022-2023 Budget	20	stimated 023-2024 Budget	23-2024 2024-2025		Estimated 5-year Total
Sewer Capital - 044	\$	500,000	\$	600,000	\$	600,000	\$	600,000	\$	600,000	\$ 2,900,000
TOTAL	\$	500,000	\$	600,000	\$	600,000	\$	600,000	\$	600,000	\$ 2,900,000
Expenditures											
Construction	\$	500,000	\$	600,000	\$	600,000	\$	600,000	\$	600,000	\$ 2,900,000
TOTAL	\$	500,000	\$	600,000	\$	600,000	\$	600,000	\$	600,000	\$ 2,900,000

No. 17

Lampson Ave Bike Trail Gap Closure Project

Project Category	Streets and Transportation
Project Name	Lampson Ave Bike Trail Gap Closure Project
Project Manager	Iris Lee, Deputy PW Director / City Engineer
Location	Lampson Ave
Priority	High

Project No.	ST1811
Total Project Cost	\$1,255,000
Work Performed By	Contract
Project Status	Design
Alternate Funding Source	Grant

DESCRIPTION	JUSTIFICATION
1 ' ' ' ' ' ' ' ' ' ' ' ' ' ' ' ' ' ' '	The segment of Lampson Avenue between Basswood Street and Seal
	Beach Boulevard does not have Class II bike lanes in either direction.
side of Lampson Avenue between Seal Beach Boulevard and Basswood Street, thus closing this gap and connecting the existing bike lanes that currently terminate at the Basswood Street intersection to the bike lanes within Seal Beach Boulevard.	Lampson Avenue does have Class II Bike Lanes from Basswood Street east to the intersection of Valley View Street. Accordingly, a bike lane "gap" exists between Basswood Street and Seal Beach Boulevard.

On-going Operating & Maintenance Impact:



Funding Source	Adopted 2020-2021 Budget	Estimated 2021-2022 Budget	Estimated 2022-2023 Budget	Estimated 2023-2024 Budget	Estimated 2024-2025 Budget	Estimated 5-year Total
CIP - 045	\$ 528,000	\$ -	\$ -	\$ -	\$ -	\$ 528,000
Grants - 080	505,000	-	-	-	-	505,000
TOTAL	\$ 1,033,000	\$ -	\$ -	\$ -	\$ -	\$ 1,033,000
Expenditures						
Construction	\$ 1,033,000	\$ -	\$ -	\$ -	\$ -	\$ 1,033,000
TOTAL	\$ 1,033,000	\$ -	\$ -	\$ -	\$ -	\$ 1,033,000

Arterial Street Resurfacing Program

No. 18

Project Category	Streets and Transportation
Project Name	Arterial Street Resurfacing Program
Project Manager	Iris Lee, Deputy PW Director/City Engineer
Location	Citywide
Priority	Medium

Project No.	ST2003
Total Project Cost	\$400,000
Work Performed By	Contract
Project Status	Design
Alternate Funding Source	None

DESCRIPTION	JUSTIFICATION
This project will resurface arterial streets per the pavement	A pavement management report was adopted that analyzed surface
	conditions and planned a cost efficient pavement maintenance schedule.
	City streets deteriorate over time and require maintenance.

On-going Operating & Maintenance Impact:



Funding Source	20	Adopted 020-2021 Budget	20	stimated 021-2022 Budget	2	stimated 022-2023 Budget	2	stimated 023-2024 Budget	2	stimated 024-2025 Budget	_	stimated year Total
Gas Tax - 040	\$	150,000	\$	-	\$	-	\$	-	\$	-	\$	150,000
TOTAL	\$	150,000	\$	-	\$	-	\$	-	\$	-	\$	150,000
Expenditures												
Construction	\$	150,000	\$	-	\$	-	\$	-	\$	-	\$	150,000
TOTAL	\$	150,000	\$	-	\$	-	\$	-	\$	-	\$	150,000

Annual Slurry Seal Program

No. 19

Project Category Streets and Transportation	Project No.	ST2101
Project Name Annual Slurry Seal Program	Total Project Cost	\$1,400,000
Project Manager Denice Bailey, Assistant Engineer	Work Performed By	Contract
Location Citywide	Project Status	On-going
Priority Medium	Alternate Funding Source	None

DESCRIPTION	JUSTIFICATION
This program applies maintenance slurry seals to streets to	Slurry Seal is a proven strategy to extend the life of asphalt pavements.
extend the life of the pavement. The Pavement Management	The program is well received by residents.
System data will be used as a guideline to select project	
streets.	

On-going Operating & Maintenance Impact:



Funding Source	20	Adopted 020-2021 Budget	Estimated 2021-2022 Budget		Estimated 2022-2023 Budget		Estimated 2023-2024 Budget		Estimated 2024-2025 Budget		Estimated 5-year Total	
Measure M2 - 042	\$	250,000	\$	250,000	\$	250,000	\$	250,000	\$	250,000	\$ 1,250,000	
TOTAL	\$	250,000	\$	250,000	\$	250,000	\$	250,000	\$	250,000	\$ 1,250,000	
Expenditures												
Construction	\$	250,000	\$	200,000	\$	200,000	\$	200,000	\$	200,000	\$ 1,050,000	
TOTAL	\$	250,000	\$	200,000	\$	200,000	\$	200,000	\$	200,000	\$ 1,050,000	

Annual Local Paving Program

No. 20

Project Category Streets and Transportation	Project No.	ST2102
Project Name Annual Local Paving Program	Total Project Cost	\$2,000,000
Project Manager Denice Bailey, Assistant Engineer	Work Performed By	Contract
Location Citywide	Project Status	On-going
Priority Medium	Alternate Funding Source	None

DESCRIPTION	JUSTIFICATION
This project will resurface local streets per the pavement	A pavement management report was adopted that analyzed surface
	conditions and planned a cost efficient pavement maintenance schedule.
	City streets deteriorate over time and require maintenance. This project will reduce future maintenance costs and add value to neighborhoods.

On-going Operating & Maintenance Impact:



Funding Source	Adopted 2020-2021 Budget			2021-2022 2022-2023 2023-2			2022-2023 2023-2024		20	stimated 024-2025 Budget	Estimated 5-year Total
SB1 RMRA - 039	\$	400,000	\$	400,000	\$	400,000	\$	400,000	\$	400,000	\$ 2,000,000
TOTAL	\$	400,000	\$	400,000	\$	400,000	\$	400,000	\$	400,000	\$ 2,000,000
Expenditures											
Design	\$	40,000	\$	40,000	\$	40,000	\$	40,000	\$	40,000	\$ 200,000
Construction		360,000		360,000		360,000		360,000		360,000	1,800,000
TOTAL	\$	400,000	\$	400,000	\$	400,000	\$	400,000	\$	400,000	\$ 2,000,000

Arterial Street Resurfacing Program

No. 21

Project Category Streets and Transportation	Project No.	ST2103
Project Name Arterial Street Resurfacing Program	Total Project Cost	\$1,600,00
Project Manager Denice Bailey, Assistant Engineer	Work Performed By	Contrac
Location Citywide	Project Status	On-goin
Priority Medium	Alternate Funding Source	None

DESCRIPTION	JUSTIFICATION
This project will resurface arterial streets per the pavement	A pavement management report was adopted that analyzed surface
management system.	conditions and planned a cost efficient pavement maintenance schedule.
	City streets deteriorate over time and require maintenance.

On-going Operating & Maintenance Impact:



Funding Source	20	Adopted 020-2021 Budget	_	stimated 021-2022 Budget	-	Estimated 2022-2023 Budget	Estima 2023-20 Budg	024	20	stimated 024-2025 Budget	stimated year Total
Gas Tax - 040	\$	400,000	\$	-	\$	100,000	\$ 1,100	,000	\$	-	\$ 1,600,000
TOTAL	\$	400,000	\$	-	\$	100,000	\$ 1,100	,000	\$	-	\$ 1,600,000
Expenditures											
Design	\$	50,000	\$	-	\$	100,000	\$	-	\$	-	\$ 150,000
Construction		350,000		-		-	1,100	,000		-	1,450,000
TOTAL	\$	400,000	\$	-	\$	100,000	\$ 1,100	,000	\$	-	\$ 1,600,000

Annual ADA Improvements - Public R/W

No. 22

Project Category	Streets and Transportation
Project Name	Annual ADA Improvements - Public R/W
Project Manager	Dave Fait, Deputy PW Director, Maintenance & Utilities
Location	Citywide
Priority	Medium

Project No.	ST2104
Total Project Cost	\$260,000
Work Performed By	Contract
Project Status	On-going
Iternate Funding Source	None

DESCRIPTION	JUSTIFICATION
This program replaces portions of deteriorated concrete	The program is required to eliminate trip hazards and safety issues.
	Reduced liability exposure is a benefit of this activity.
handicap ramps current to ADA Standards. This year the	
project will also include completion of a comprehensive citywide	
sidewalk condition survey/audit. This report once completed	
will help ensure City resources are focused on the greatest	
repair needs.	

On-going Operating & Maintenance Impact:



Funding Source	Adopted 2020-2021 Budget				Estimated 2022-2023 Budget		Estimated 2023-2024 Budget		Estimated 2024-2025 Budget		Estimated 5-year Total	
Gas Tax - 040	\$	50,000	\$	50,000	\$	50,000	\$	50,000	\$	50,000	\$	250,000
TOTAL	\$	50,000	\$	50,000	\$	50,000	\$	50,000	\$	50,000	\$	250,000
Expenditures												
Construction	\$	50,000	\$	50,000	\$	50,000	\$	50,000	\$	50,000	\$	250,000
TOTAL	\$	50,000	\$	50,000	\$	50,000	\$	50,000	\$	50,000	\$	250,000

Annual Striping Program

No. 23

Project Category Streets and Transportation	Project No.	ST2105
Project Name Annual Striping Program	Total Project Cost	\$250,000
Project Manager Iris Lee, Deputy PW Director / City Engineer	Work Performed By	Contract
Location Citywide	Project Status	On-going
Priority Medium	Alternate Funding Source	None

DESCRIPTION	JUSTIFICATION
This project will restripe worn pavement markings, bike lanes	The program will keep a uniformity of pavement marking and striping
and traffic lanes.	citywide.

On-going Operating & Maintenance Impact:



Funding Source	20	dopted 20-2021 Sudget	20	stimated 21-2022 Budget	20	stimated 22-2023 Budget	Estimated 2023-2024 Budget		Estimated 2024-2025 Budget		Estimated 5-year Total	
Gas Tax - 040	\$	50,000	\$	50,000	\$	50,000	\$	50,000	\$	50,000	\$	250,000
TOTAL	\$	50,000	\$	50,000	\$	50,000	\$	50,000	\$	50,000	\$	250,000
Expenditures												
Construction	\$	50,000	\$	50,000	\$	50,000	\$	50,000	\$	50,000	\$	250,000
TOTAL	\$	50,000	\$	50,000	\$	50,000	\$	50,000	\$	50,000	\$	250,000

Citywide Traffic Signal Improvement Program

No. 24

Project Category	Streets and Transportation
Project Name	Citywide Traffic Signal Improvement Program
Project Manager	Iris Lee, Deputy PW Director / City Engineer
Location	Citywide
Priority	Medium

Project No.	ST2106
Total Project Cost	\$800,000
Work Performed By	Contract
Project Status	On-going
Alternate Funding Source	None

DESCRIPTION	JUSTIFICATION
To provide continuous upgrade to the City's traffic signal	To ensure safe and reliable traffic signal system to facilitate vehicle and
system and traffic management center.	pedestrian travels within the City.

On-going Operating & Maintenance Impact:



Funding Source	Adopted 2020-2021 Budget		21 2021-2022 2022-2023		Estimated 2023-2024 Budget		Estimated 2024-2025 Budget		Estimated 5-year Total		
Measure M2 - 042	\$	200,000	\$	150,000	\$ 150,000	\$	150,000	\$	150,000	\$	800,000
TOTAL	\$	200,000	\$	150,000	\$ 150,000	\$	150,000	\$	150,000	\$	800,000
Expenditures											
Design	\$	50,000	\$	50,000	\$ 50,000	\$	50,000	\$	50,000	\$	250,000
Construction		150,000		100,000	100,000		100,000		100,000		550,000
TOTAL	\$	200,000	\$	150,000	\$ 150,000	\$	150,000	\$	150,000	\$	800,000

Annual Street Tree Planting Program

No. 25

Project Category	Streets and Transportation
Project Name	Annual Street Tree Planting Program
Project Manager	Joe Talarico, Maintenance Services Supervisor
Location	Citywide
Priority	Medium

Project No.	ST2107
Total Project Cost	\$105,000
Work Performed By	Contract
Project Status	On-going
ternate Funding Source	None

DESCRIPTION	JUSTIFICATION
This program provides funding for the installation of new trees	Locations are identified on a continuous basis. This program helps
throughout the City.	improve the local environment for residents and visitors.

On-going Operating & Maintenance Impact:

New trees would be added to the annual tree maintenance program.



Funding Source	20	dopted 20-2021 Budget	20	stimated 21-2022 Budget	20	Estimated 2022-2023 Budget		Estimated 2023-2024 Budget		Estimated 2024-2025 Budget		stimated /ear Total
CIP - 045	\$	20,000	\$	20,000	\$	20,000	\$	20,000	\$	20,000	\$	100,000
TOTAL	\$	20,000	\$	20,000	\$	20,000	\$	20,000	\$	20,000	\$	100,000
Expenditures												
Construction	\$	20,000	\$	20,000	\$	20,000	\$	20,000	\$	20,000	\$	100,000
TOTAL	\$	20,000	\$	20,000	\$	20,000	\$	20,000	\$	20,000	\$	100,000

Annual Main Street Paver Repairs

No. 26

Project Category Streets and Transportation	Project No.	ST2108
Project Name Annual Main Street Paver Repairs	Total Project Cost	\$100,000
Project Manager Tim Kelsey, Recreation Manager	Work Performed By	Contract
Location Citywide	Project Status	On-going
Priority Medium	Alternate Funding Source	None

DESCRIPTION	JUSTIFICATION
This program provides funding for the maintenance of pavers	The program is required to eliminate trip hazards and safety issues.
on Main Street.	Reduced liability exposure is a benefit of this activity.

On-going Operating & Maintenance Impact:



Funding Source	20	dopted 20-2021 Budget	20	stimated 21-2022 Budget	20	stimated 22-2023 Budget	20	stimated 23-2024 Budget	20	stimated 024-2025 Budget	 stimated rear Total
Gas Tax - 040	\$	20,000	\$	20,000	\$	20,000	\$	20,000	\$	20,000	\$ 100,000
TOTAL	\$	20,000	\$	20,000	\$	20,000	\$	20,000	\$	20,000	\$ 100,000
Expenditures											
Construction	\$	20,000	\$	20,000	\$	20,000	\$	20,000	\$	20,000	\$ 100,000
TOTAL	\$	20,000	\$	20,000	\$	20,000	\$	20,000	\$	20,000	\$ 100,000

Seal Beach Blvd Traffic Signal Synchronization

No. 27

Project Category	Streets and Transportation
Project Name	Seal Beach Blvd Traffic Signal Synchronization
Project Manager	Iris Lee, Deputy PW Director / City Engineer
Location	Seal Beach Blvd
Priority	High

Project No	ST2109
Total Project Cost	\$800,000
Work Performed By	Contract
Project Status	New
Alternate Funding Source	Grant

DESCRIPTION	JUSTIFICATION
This project will synchronize the traffic signals on Westminster	This project will help improve traffic flows and operations along Seal
Ave. from the West to the East Seal Beach city limits.	Beach Boulevard.

On-going Operating & Maintenance Impact:



Funding Source	20	Adopted 020-2021 Budget	Estimated 2021-2022 Budget		Estimated 2022-2023 Budget		Estimated 2023-2024 Budget		Estimated 2024-2025 Budget		 stimated /ear Total
CIP - 045	\$	250,000	\$	-	\$	-	\$	-	\$	-	\$ 250,000
Grants - 080		550,000		-		-		-		-	550,000
TOTAL	\$	800,000	\$	-	\$	-	\$	-	\$	-	\$ 800,000
Expenditures											
Construction	\$	800,000	\$	-	\$	-	\$	-	\$	-	\$ 800,000
TOTAL	\$	800,000	\$	-	\$	-	\$	-	\$	-	\$ 800,000

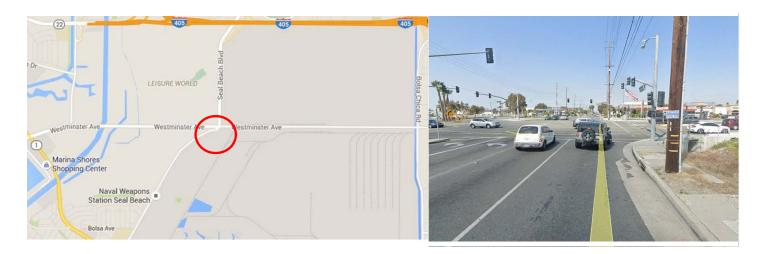
Westminster @ Seal Beach Blvd Right Turn Feasibility No. 28

Project Category	Streets and Transportation
Project Name	Westminster @ Seal Beach Blvd Right Turn Feasibility
Project Manager	David Spitz, Associate Engineer
Location	Westminster Ave
Priority	Medium

Project No.	ST2110
Total Project Cost	\$50,000
Work Performed By	Contract
Project Status	New
Alternate Funding Source	None

DESCRIPTION	JUSTIFICATION
	To determine how a dedicated right-turn lane would improve traffic flow, which would help identify and secure grant funding/cost sharing
•	opportunities.

On-going Operating & Maintenance Impact:



Funding Source	20	dopted 20-2021 Budget	202	imated 1-2022 udget	2	stimated 022-2023 Budget	20	stimated 23-2024 Budget	2	stimated 024-2025 Budget	_	stimated year Total
Measure M2 - 042	\$	50,000	\$	-	\$	-	\$	-	\$	-	\$	50,000
TOTAL	\$	50,000	\$	-	\$	-	\$	-	\$	-	\$	50,000
Expenditures												
Design	\$	50,000	\$	-	\$	-	\$	-	\$	-	\$	50,000
TOTAL	\$	50,000	\$	-	\$	-	\$	-	\$	-	\$	50,000

Hellman Ranch Permit No. 29 Project Category Water System Project No. WT1301 Project Name Hellman Ranch Permit **Total Project Cost** \$123,800 Project Manager Iris Lee, Deputy PW Director/City Engineer Work Performed By Contract **Location** Hellman Ranch Properties **Project Status** On-going Priority Medium Alternate Funding Source None

DESCRIPTION	JUSTIFICATION
·	Waterline Easement through Hellman Ranch requires remediation anytime maintenance is performed.
was issued allowing the City to gain access to the transmission main provided that the City restore the wetlands habitat.	anytime maintenance is penomed.

On-going Operating & Maintenance Impact:



Funding Source	20	dopted 20-2021 Sudget	202	mated 1-2022 idget	20	stimated 22-2023 Budget	20	timated 23-2024 Budget	20	stimated 024-2025 Budget	_	stimated /ear Total
Water Capital-019	\$	50,000	\$	-	\$	-	\$	-	\$	-	\$	50,000
TOTAL	\$	50,000	\$	-	\$	-	\$	-	\$	-	\$	50,000
Expenditures												
Construction	\$	50,000	\$	-	\$	-	\$	-	\$	-	\$	50,000
TOTAL	\$	50,000	\$	-	\$	-	\$	-	\$	-	\$	50,000

Bolsa Chica Water Well Rehabilitation

No. 30

Project Category	Water System
Project Name	Bolsa Chica Water Well Rehabilitation
Project Manager	Iris Lee, Deputy PW Director/City Engineer
Location	Bolsa Chica Road
Priority	High

Project No.	WT1603
Total Project Cost	\$2,100,000
Work Performed By	Contract
Project Status	Design
Alternate Funding Source	None

DESCRIPTION	JUSTIFICATION
This project will rehabilitate the well site pumps, generators,	This project will rehabilitate the Bolsa Chica Water Well as identified in
motors and water treatment equipment.	the Water System Master Plan.

On-going Operating & Maintenance Impact:

Project will greatly reduce the required maintenance of the electrical pump & equipment.



Funding Source	Adopted 2020-2021 Budget	20	stimated 021-2022 Budget	_	Estimated 2022-2023 Budget	2	Estimated 023-2024 Budget	estimated 024-2025 Budget		stimated rear Total
Water Capital-019	\$ 1,950,000	\$	100,000	\$	-	\$	-	\$ -	\$ 2	2,050,000
TOTAL	\$ 1,950,000	\$	100,000	\$	-	\$	-	\$ -	\$ 2	2,050,000
Expenditures										
Design	\$ 250,000	\$	-	\$	-	\$	-	\$ -	\$	250,000
Construction	1,700,000		100,000		-		-	-	•	1,800,000
TOTAL	\$ 1,950,000	\$	100,000	\$	-	\$	-	\$ -	\$ 2	2,050,000

Navy Reservoir Chlorination System Upgrades

Project Category	Water System
Project Name	Navy Reservoir Chlorination System Upgrades
Project Manager	Iris Lee, Deputy PW Director/City Engineer
Location	Navy Reservoir
Priority	High

Project No.	WT1605
Total Project Cost	\$340,000
Work Performed By	Design
Project Status	On-going
Iternate Funding Source	None

DESCRIPTION	JUSTIFICATION
The Navy Reservoir is one of two reservoirs in the City. Water is stored within the reservoir and then added into the pressurized system as needed. A chlorination system is	The water system requires continual maintenance to ensure reliable. The system provides drinking water to residents and businesses as well as for fire protection. This project will insure that the drinking water in Seal Beach continues to meet requirements for distribution.

On-going Operating & Maintenance Impact:



Funding Source	20	Adopted 020-2021 Budget	Estimated 2021-2022 Budget		Estimated 2022-2023 Budget		Estimated 2023-2024 Budget		Estimated 2024-2025 Budget		Estimated 5-year Total	
Water Capital-019	\$	200,000	\$	-	\$	-	\$	-	\$	-	\$	200,000
TOTAL	\$	200,000	\$	-	\$	-	\$	-	\$	-	\$	200,000
Expenditures												
Construction	\$	200,000	\$	-	\$	-	\$	-	\$	-	\$	200,000
TOTAL	\$	200,000	\$	-	\$	-	\$	-	\$	-	\$	200,000

SCADA Improvement Upgrade Project No. 32 Project Category Water System Project No. WT1801 Project Name SCADA Improvement Upgrade Project **Total Project Cost** \$480,000 Project Manager Steve Myrter, Director of Public Works Work Performed By Contract **Location** Adolfo Lopez Maintenance Yard **Project Status** On-going Priority High Alternate Funding Source None

DESCRIPTION	JUSTIFICATION
monitored through the SCADA base station at the City's Adolfo cannot be us Lopez maintenance yard. Due to faulty readings and aging system effects	SCADA system provides old and unreliable data which sed by City crew to monitor and manage the City's distribution tively. New or upgraded systems are necessary for the city of the distribution system.

On-going Operating & Maintenance Impact:

Will provide an efficient monitoring system which will reduce maintenance costs.



Funding Source	20	dopted 20-2021 Sudget	20	Estimated 2021-2022 Budget		Estimated 2022-2023 Budget		Estimated 2023-2024 Budget		Estimated 2024-2025 Budget		stimated ear Total
Sewer Capital - 044	\$	-	\$	50,000	\$	50,000	\$	-	\$	-	\$	100,000
Water Capital - 019		30,000		100,000		100,000		-		-		230,000
TOTAL	\$	30,000	\$	150,000	\$	150,000	\$	-	\$	-	\$	330,000
Expenditures												
Construction	\$	30,000	\$	150,000	\$	150,000	\$	-	\$	-	\$	330,000
TOTAL	\$	30,000	\$	150,000	\$	150,000	\$	-	\$	-	\$	330,000

Lampson Well Head Treatment Study


No. 33

Project Category	Water System
Project Name	Lampson Well Head Treatment Study
Project Manager	Iris Lee, Deputy PW Director/City Engineer
Location	Lampson Ave Well Site
Priority	High

Project No.	WT1902
Total Project Cost	\$2,160,000
Work Performed By	Contract
Project Status	Design
Alternate Funding Source	None

DESCRIPTION	JUSTIFICATION
A study to evaluate alternative groundwater treatment technologies at the Lampson Ave water well site.	The City has received odor concerns in College Park East neighborhood. The study will evaluate and investigate the source and provide recommendations to permanently remove all odor concerns.

On-going Operating & Maintenance Impact:



Funding Source	20	Adopted 020-2021 Budget	20	Estimated 2021-2022 Budget		Estimated 2022-2023 Budget	Estimated 2023-2024 Budget		2	stimated 024-2025 Budget	Estimated 5-year Total		
Water Capital-019	\$	100,000	\$	500,000	\$	1,500,000	\$	-	\$	-	\$ 2,10	00,000	
TOTAL	\$	100,000	\$	500,000	\$	1,500,000	\$	-	\$	-	\$ 2,10	00,000	
Expenditures													
Design	\$	100,000	\$	-	\$	-	\$	-	\$	-	\$ 10	00,000	
Construction		-		500,000		1,500,000		-		-	2,00	00,000	
TOTAL	\$	100,000	\$	500,000	\$	1,500,000	\$	-	\$	-	\$ 2,10	00,000	

LCWA Watermain Lining

No. 34

Project Category	Water System
Project Name	LCWA Watermain Lining
Project Manager	Iris Lee, Deputy PW Director/City Engineer
Location	Citywide
Priority	High

Project No	WT2103
Total Project Cost	\$2,280,000
Work Performed By	Contract
Project Status	New
Alternate Funding Source	None

DESCRIPTION	JUSTIFICATION
This project will improve the waterline that extends through	This project will extend the waterline's serviceable life and minimize the
Hellman Ranch and Los Cerritos Wetlands.	waterline repairs using the least intrusive construction means through the
	Los Cerritos Wetlands and Hellman Ranch areas.

On-going Operating & Maintenance Impact:

Will provide improved flow and support reducing maintenance costs.



Funding Source	20	Adopted 020-2021 Budget	Estimated 2021-2022 Budget		Estimated 2022-2023 Budget	2	stimated 023-2024 Budget	2	stimated 024-2025 Budget	Estimated 5-year Total
Water Capital-019	\$	280,000	\$ 2,000,000) \$	-	\$	-	\$		\$ 2,280,000
TOTAL	\$	280,000	\$ 2,000,000) \$	-	\$	-	\$	-	\$ 2,280,000
Expenditures										
Design	\$	280,000	\$	- \$	-	\$	-	\$	-	\$ 280,000
Construction		-	2,000,000)	-		-		-	2,000,000
TOTAL	\$	280,000	\$ 2,000,000) \$	-	\$	-	\$	-	\$ 2,280,000

Water System Vulnerability Assessment No. 35 Project Category Water System Project No. WT2105 Project Name Water System Vulnerability Assessment Total Project Cost \$100,000 Project Manager Steve Myrter, Director of Public Works Work Performed By Contract Location Citywide **Project Status** New Priority High Alternate Funding Source None

DESCRIPTION	JUSTIFICATION
This project will develop and update the City's water system risk	Pursuant to the 2018 America's Water Infrastructure Act (AWIA), all water
	agencies shall conduct a water system risk assessment and prepare an emergency response plan, and obtain EPA certification of completion by the prescribed deadline.

On-going Operating & Maintenance Impact:



Funding Source	20	Adopted 020-2021 Budget	20	stimated 121-2022 Budget	2	Estimated 2022-2023 Budget	20	stimated 023-2024 Budget	2	stimated 024-2025 Budget	stimated year Total
Water Capital-019	\$	100,000	\$	-	\$	-	\$	-	\$	-	\$ 100,000
TOTAL	\$	100,000	\$	-	\$	-	\$	-	\$	-	\$ 100,000
Expenditures											
Study	\$	100,000	\$	-	\$	-	\$	-	\$	-	\$ 100,000
TOTAL	\$	100,000	\$	-	\$	-	\$	-	\$	-	\$ 100,000

Adolfo Lopez Slope Repair Project

No. 36

Project Category	Buildings & Facilities
Project Name	Adolfo Lopez Slope Repair Project
Project Manager	Iris Lee, Deputy PW Director / City Engineer
Location	Adolfo Lopez Drive
Priority	Medium

Project No.	BG2004
Total Project Cost	\$ 535,000
Work Performed By	Contract
Project Status	Design
Iternate Funding Source	None

DESCRIPTION	JUSTIFICATION
This project will construct a retaining wall at the base of the slope between the City's police station and the City's public	The construction of a retaining wall at the base of the slope is required to stabilize the slope and mitigate further slope erosion.
works maintenance yard administration building.	Stabilize the slope and mitigate further slope erosion.

On-going Operating & Maintenance Impact:

Unknown.



Funding Source	2020	pted -2021 dget	20	stimated 021-2022 Budget	20	stimated 122-2023 Budget	20	timated 23-2024 Budget	20	stimated 024-2025 Budget	 stimated /ear Total
CIP - 045	\$	-	\$	485,000	\$	-	\$	-	\$	-	\$ 485,000
TOTAL	\$	-	\$	485,000	\$	-	\$	-	\$	-	\$ 485,000
Expenditures											
Construction	\$	-	\$	485,000	\$	-	\$	-	\$	-	\$ 485,000
TOTAL	\$	-	\$	485.000	\$	-	\$	-	\$	-	\$ 485.000

8th/10th Street Parking Lot Rehabilitation

No. 37

Project Category	Beach & Pier
Project Name	8th/10th Street Parking Lot Rehabilitation
Project Manager	Denice Bailey, Assistant Engineer
Location	8th & 10th Street Beach Lot
Priority	Low

Project No.	BP2101
Total Project Cost	\$350,000
Work Performed By	Contract
Project Status	Planned
Alternate Funding Source	None

DESCRIPTION	JUSTIFICATION
This Project will replace the asphalt paving in 8th Street Parking	The existing asphalt in these two parking lots has reached a point where
Lot and 10th Street Parking Lot, as well as provide ADA access	it is in need of replacement.
upgrades.	

On-going Operating & Maintenance Impact:



Funding Source	Adopted 2020-2021 Budget	2	stimated 021-2022 Budget	2	stimated 022-2023 Budget	20	stimated 023-2024 Budget	24 2024-202		 stimated year Total
Tidelands - 034	\$ -	\$	350,000	\$	-	\$	-	\$	-	\$ 350,000
TOTAL	\$ -	\$	350,000	\$	-	\$	-	\$	-	\$ 350,000
Expenditures										
Design	\$ -	\$	50,000	\$	-	\$	-	\$	-	\$ 50,000
Construction	-		300,000		-		-		-	300,000
TOTAL	\$ -	\$	350,000	\$	-	\$	-	\$	-	\$ 350,000

Annual Playground Replacement Program

No. 38

Project Category Parks	Project No.	PR2102
Project Name Annual Playground Replacement Program	Total Project Cost	Varies
Project Manager Tim Kelsey, Recreation Manager	Work Performed By	Contract
Location Citywide	Project Status	On-going
Priority Medium	Alternate Funding Source	None

DESCRIPTION	JUSTIFICATION
The Annual Playground Replacement Program will replace	Certain playground pieces are reaching their serviceable life, where
existing, worn playground equipment with new at various City	localized repairs and maintenance is not desirable. This program will
	replace those deteriorated pieces with new ones to provide enhanced safety and play value for the community.

On-going Operating & Maintenance Impact:



Funding Source	Adopted 2020-202 Budget	21	20	timated 21-2022 Sudget	20	stimated 022-2023 Budget	20	stimated 23-2024 Budget	Estimated 2024-2025 Budget		Estimated 5-year Total	
CIP - 045	\$	-	\$	50,000	\$	250,000	\$	50,000	\$	250,000	\$	600,000
TOTAL	\$	-	\$	50,000	\$	250,000	\$	50,000	\$	250,000	\$	600,000
Expenditures												
Design	\$	-	\$	50,000	\$	-	\$	50,000	\$	-	\$	100,000
Construction		-		-		250,000		-		250,000		500,000
TOTAL	\$	-	\$	50,000	\$	250,000	\$	50,000	\$	250,000	\$	600,000

Zoeter Dog Park	<	No. 39
Project Category Parks	Project No.	PR2204
Project Name Zoeter Dog Park	Total Project Cost	\$15,000
Project Manager Tim Kelsey, Recreation Manager	Work Performed By	Contract
Location Zoeter Park	Project Status	Planned
Priority Low	Alternate Funding Source	None

DESCRIPTION	JUSTIFICATION
This project will convert a portion of Zoeter Park to a dog park.	To provide a dog park for the community that is closer the southerly side
	of the City.

On-going Operating & Maintenance Impact:

Unknown.

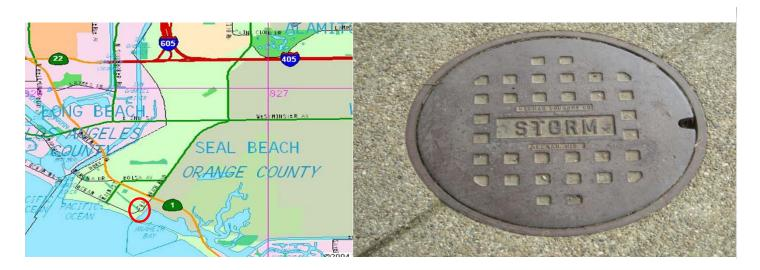


Funding Source	Adopted 2020-2021 Budget	20	stimated 021-2022 Budget	20	stimated 022-2023 Budget	202	timated 23-2024 udget	20	stimated 024-2025 Budget	 stimated rear Total
CIP - 045	\$ -	\$	15,000	\$	-	\$	-	\$	-	\$ 15,000
TOTAL	\$ -	\$	15,000	\$	-	\$	-	\$	-	\$ 15,000
Expenditures										
Construction	\$ -	\$	15,000	\$	-	\$	-	\$	-	\$ 15,000
TOTAL	\$ -	\$	15,000	\$	-	\$	-	\$	-	\$ 15,000

Seal Way Storm Drain Improvements No. 40 Project Category Storm Drain System Project No. SD1803 Project Name Seal Way Storm Drain Improvements Total Project Cost \$774,800 Project Manager David Spitz, Associate Engineer Work Performed By Contract Location Old Town **Project Status** Design Priority High Alternate Funding Source None

DESCRIPTION	JUSTIFICATION
This project will construct new storm drain piping and catch	This area is a low point of a sub watershed for Ocean Avenue, Electric
basins in the vicinity of Seal Beach Blvd., Electric Avenue and	Avenue and Seal Way. The current storm drain systems that services this
	sub-watershed area is undersized, and as such does not provide the necessary storm flooding protection. This new storm drain system will better protect this sub-watershed area from flooding.

On-going Operating & Maintenance Impact:



Funding Source	2020	pted -2021 dget	202	Estimated Estimated Estimated 2021-2022 2022-2023 2023-2024 Budget Budget		20	stimated 024-2025 Budget	Estimated 5-year Total			
CIP - 045	\$	-	\$	-	\$	750,000	\$ -	\$	-	\$	750,000
TOTAL	\$	-	\$	-	\$	750,000	\$ -	\$	-	\$	750,000
Expenditures											
Design	\$	-	\$	-	\$	750,000	\$ -	\$	-	\$	750,000
TOTAL	\$	-	\$	-	\$	750,000	\$ -	\$	-	\$	750,000

Main Street Improvements Program

No. 41

Project Category Streets and Transportation	
Project Name Main Street Improvements Program	
Project Manager Iris Lee, Deputy PW Director / City Engineer	V
Location Citywide	
Priority Medium	Alterna

Project No.	ST2009
Total Project Cost	\$1,386,900
Work Performed By	Contract
Project Status	Design
Alternate Funding Source	None

DESCRIPTION	JUSTIFICATION
This project will solicit input from the community to generated a	To create a unified vision along Main Street in Old Town, while staying
Main Street design for a phased-out construction approach.	true to its original character.
Improvements may include a combination of pavement	
rehabilitation, landscape/hardscape improvements, and outdoor	
furnishings.	

On-going Operating & Maintenance Impact:

Unknown.



Funding Source	Adop 2020-2 Bud	2021	Estimated 2021-2022 Budget		Estimated 2022-2023 Budget		Estimated 2023-2024 Budget		Estimated 2024-2025 Budget		Estimated 5-year Total	
CIP - 045	\$	-	\$	500,000	\$	500,000	\$	-	\$	-	\$ 1,000,000	
TOTAL	\$	-	\$	500,000	\$	500,000	\$	-	\$	-	\$ 1,000,000	
Expenditures												
Construction	\$	-	\$	500,000	\$	500,000	\$	-	\$	-	\$ 1,000,000	
TOTAL	\$	-	\$	500.000	\$	500.000	\$	-	\$	-	\$ 1.000.000	

Project CategoryBeach & PierProject No.BP2201Project NameSeal Beach Pier Concrete Abutment RestorationTotal Project Cost\$400,000Project ManagerDavid Spitz, Associate EngineerWork Performed ByContractLocationBeachProject StatusPlannedPriorityMediumAlternate Funding SourceNone

Seal Beach Pier Concrete Abutment Restoration

DESCRIPTION	JUSTIFICATION
Project will fully restore the existing concrete exterior surface of	Structural evaluation shows wear and deterioration over its 70+ year life.
the Seal Beach Pier Concrete Abutment(aka: the Pier Base).	Reinforcements and repairs of the concrete are necessary to maintain the
Concrete repairs shall include patching and repairing areas of cracking and spalling. Project will also include a new exterior epoxy paint coating to the Pier Base.	Pier Base's integrity.

On-going Operating & Maintenance Impact:

This project once complete will lower the on-going annual maintenance cost.



Funding Source	Adopted 2020-2021 Budget		Estimated 2021-2022 Budget	Estimated 2022-2023 Budget		Estimated 2023-2024 Budget		Estimated 2024-2025 Budget		Estimated 5-year Total	
Tidelands - 034	\$ -	. 9	400,000	\$	-	\$	-	\$	-	\$	400,000
TOTAL	\$ -	. 9	400,000	\$	-	\$	-	\$	-	\$	400,000
Expenditures											
Construction	\$ -	. 9	400,000	\$	-	\$	-	\$	-	\$	400,000
TOTAL	\$ -	. 9	400,000	\$	-	\$	-	\$	-	\$	400,000

Project Category Beach & Pier Project No. BP2202 Project Name Pier Restroom Restoration Total Project Cost \$180,000 Project Manager Dave Fait, Deputy PW Director, Maintenance & Utilities Work Performed By Contract Location Beach Project Status Planned Priority Medium Alternate Funding Source None

Pier Restroom Restoration

DESCRIPTION	JUSTIFICATION
This project will completely renovate the pier restrooms	The Pier restrooms experience high amounts of usage given its proximity
including new concrete surface finishes, new plumbing fixtures,	to the beach. This project will renew the facility and extend its serviceable
upgraded ventilation, and an upgrade electrical system.	life.

On-going Operating & Maintenance Impact:

This project once complete will lower the on-going annual maintenance costs.



Funding Source	Adopted 2020-2021 Budget	_	stimated 021-2022 Budget	20	timated 22-2023 Budget	20	stimated 023-2024 Budget	2	stimated 024-2025 Budget	_	stimated year Total
Tidelands - 034	\$ -	\$	180,000	\$	-	\$	-	\$	-	\$	180,000
TOTAL	\$ -	\$	180,000	\$	-	\$	-	\$	-	\$	180,000
Expenditures											
Construction	\$ -	\$	180,000	\$	-	\$	-	\$		\$	180,000
TOTAL	\$ -	\$	180,000	\$	-	\$	-	\$	-	\$	180,000

Beach Planter Rings Replacement Project Category Beach & Pier Project No. BP2203 **Project Name** Beach Planter Rings Replacement **Total Project Cost** \$600,000 Project Manager Dave Fait, Deputy PW Director, Maintenance & Utilities Work Performed By Contract **Location** Beach **Project Status** Planned Priority Medium Alternate Funding Source None

DESCRIPTION	JUSTIFICATION
This project will replace the existing concrete tree planter rings	The existing concrete tree planter rings are in disrepair and are in need of
located along the beach, as well as replant palm trees where	replacement.
needed.	

On-going Operating & Maintenance Impact:



Funding Source	Adopted 2020-2021 Budget	2	Estimated 2021-2022 Budget		Estimated 2022-2023 Budget		Estimated 2023-2024 Budget		Estimated 2024-2025 Budget		stimated /ear Total
Tidelands - 034	\$ -	\$	300,000	\$	300,000	\$	-	\$	-	\$	600,000
TOTAL	\$ -	\$	300,000	\$	300,000	\$	-	\$	-	\$	600,000
Expenditures											
Construction	\$ -	\$	300,000	\$	300,000	\$	-	\$	-	\$	600,000
TOTAL	\$ -	\$	300,000	\$	300,000	\$	-	\$	-	\$	600,000

Rivers End Restroom Restoration

No. 45

Project Category	Beach & Pier
Project Name	Rivers End Restroom Restoration
Project Manager	Dave Fait, Deputy PW Director, Maintenance & Utilities
Location	Beach
Priority	Medium

Project No.	BP2301
Total Project Cost	\$300,000
Work Performed By	Contract
Project Status	Planned
Alternate Funding Source	None

DESCRIPTION	JUSTIFICATION
restrooms including new concrete surface finishes, new	The River's End restrooms experience high amounts of usage given its proximity to the beach. This project will renew the facility and extend its serviceable life.

On-going Operating & Maintenance Impact:

Once completed this project will reduce the annual maintenance cost.



Funding Source	Adopte 2020-20 Budge	21	2021	21-2022 20		Estimated 2022-2023 Budget		Estimated Estimated 2023-2024 2024-2025 Budget Budget		2023-2024 Budget		2024-2025 Budget		Estimated 5-year Total	
Tidelands - 034	\$	-	\$	-	\$	300,000	\$	-	\$	-	\$	300,000			
TOTAL	\$	-	\$	-	\$	300,000	\$	-	\$	-	\$	300,000			
Expenditures															
Construction	\$	-	\$	-	\$	300,000	\$	-	\$	-	\$	300,000			
TOTAL	\$	-	\$	-	\$	300,000	\$	-	\$	-	\$	300,000			

Planned

None

Project Status

Alternate Funding Source

ADA Ramp from Beach Parking Lot to Eisenhower Park Project Category Beach & Pier Project Name ADA Ramp from Beach Parking Lot to Eisenhower Park Project Manager Denice Bailey, Assistant Engineer Project No. BP2401 Total Project Cost \$300,000 Work Performed By Contract

DESCRIPTION	JUSTIFICATION
This project will provide enhanced ADA accessibility from the Beach Parking Lot(s) to Eisenhower Park.	Compliance with the American Disabilities Act (ADA).

On-going Operating & Maintenance Impact:

Location Beach

Priority Medium



Funding Source	Adopted 2020-202 Budget	1	Estimated 2021-2022 Budget		Estimated 2022-2023 Budget		20	stimated 023-2024 Budget	Estimat 2024-20 Budge	25	 stimated /ear Total
Tidelands - 034	\$	-	\$ -	-	\$	-	\$	300,000	\$	-	\$ 300,000
TOTAL	\$	•	\$ -	-	\$	-	\$	300,000	\$	-	\$ 300,000
Expenditures											
Construction	\$	-	\$ -	-	\$	-	\$	300,000	\$	-	\$ 300,000
TOTAL	\$	•	\$ -	-	\$	-	\$	300,000	\$	-	\$ 300,000

6th Street Alley Waterline/Sewer line Replacement No. 47 Project Category Sewer System Project No. SS1902 Project Name 6th Street Alley Waterline/Sewer line Replacement Total Project Cost \$3,315,000 Project Manager David Spitz, Associate Engineer Work Performed By Contract **Location** 6th Street Alley **Project Status** Design Priority Medium Alternate Funding Source None

DESCRIPTION	JUSTIFICATION
To replace the existing 6-inch diameter sewer line with a new 8"	This section of sewer line has reached its useful life and will need to be
sewer line in the 6th Street alley, between Electric Ave. and	upgraded to increase capacity. A video was conducted and confirming
	that this section of pipe needs to be replaced. It is economically beneficial
with a new 8-inch diameter water line.	to replace an aged water line at the same time as the sewer line while the
	alley is under construction so the 6" water line will be replaced
	concurrently.

On-going Operating & Maintenance Impact:

Constructing the project will reduce maintenance activities.



Funding Source	Adopted 2020-2021 Budget	Estimated 2021-2022 Budget	Estimated 2022-2023 Budget	Estimated 2023-2024 Budget	Estimated 2024-2025 Budget	Estimated 5-year Total
Sewer Capital - 044	\$ -	\$ 2,050,000	\$ -	\$ -	\$ -	\$ 2,050,000
Water Capital - 019	-	1,165,000	-	-	-	1,165,000
TOTAL	\$ -	\$ 3,215,000	\$ -	\$ -	\$ -	\$ 3,215,000
Expenditures						
Construction	\$ -	\$ 3,215,000	\$ -	\$ -	\$ -	\$ 3,215,000
TOTAL	\$ -	\$ 3,215,000	\$ -	\$ -	\$ -	\$ 3,215,000

Sunset Aquatic Park & Adolfo Lopez Sewer PS

Project Category	Sewer System
Project Name	Sunset Aquatic Park & Adolfo Lopez Sewer PS
Project Manager	Dave Fait, Deputy PW Director / Maintenance & Utilities
Location	Sunset Aquatic Park & Adolfo Lopez Sewer PS
Priority	Low

Project No.	SS2203
Total Project Cost	\$400,000
Work Performed By	Contract
Project Status	Planned
Alternate Funding Source	None

DESCRIPTION	JUSTIFICATION
Construct a new parallel force main at the Adolfo Lopez Drive	The Sewer Master Plan identified various pump station improvements at
Sewer Pump Station. Connect Sunset Aquatic Park to the City's	the Sunset Aquatic Park and Adolfo Lopez Drive. The Sunset Pump
SCADA system.	Station has never been connected to the City's SCADA system and does
	not allow for remote monitoring or feedback. The parallel force main for
	Adolfo Lopez Drive will allow for redundancy and prevent the possibility of
	future spills.

On-going Operating & Maintenance Impact:

Constructing the project will reduce overall maintenance activities.



Funding Source	Adopted 2020-2021 Budget	2	Estimated 2021-2022 Budget		Estimated 2022-2023 Budget		Estimated 2023-2024 Budget		Estimated 2024-2025 Budget		Estimated 5-year Total	
Sewer Capital - 044	\$ -	\$	400,000	\$	-	\$	-	\$		\$	400,000	
TOTAL	\$ -	\$	400,000	\$	-	\$	-	\$	-	\$	400,000	
Expenditures												
Design	\$ -	\$	80,000	\$	-	\$	-	\$	-	\$	80,000	
Construction	-		320,000		-		-		-		320,000	
TOTAL	\$ -	\$	400,000	\$	-	\$	-	\$	-	\$	400,000	

None

Alternate Funding Source

Water Pump Station Rehab Beverly Manor Project Category Water System Project Name Water Pump Station Rehab Beverly Manor Project Manager David Spitz, Associate Engineer Location North Gate Road Project Status Planned

DESCRIPTION	JUSTIFICATION
This project will construct upgrades and improvements to the	The water system requires continual capital maintenance to maintain
Booster Station and Reservoir.	reliability and to meet water quality standards.

On-going Operating & Maintenance Impact:

Priority Medium

Improvements will prolong the pump station's serviceable life.



Funding Source	Adopted 2020-2021 Budget	2	Estimated 2021-2022 Budget		stimated 022-2023 Budget	Estimated 2023-2024 Budget	Estimated 2024-2025 Budget	Estimated 5-year Total	
Water Capital-019	\$ -	\$	100,000	\$	400,000	\$ 2,700,000	\$ 2,500,000	\$ 5,700,000	
TOTAL	\$ -	\$	100,000	\$	400,000	\$ 2,700,000	\$ 2,500,000	\$ 5,700,000	
Expenditures									
Design	\$ -	\$	100,000	\$	-	\$ -	\$ -	\$ 100,000	
Construction	-		-		400,000	2,700,000	2,500,000	5,600,000	
TOTAL	\$ -	\$	100,000	\$	400,000	\$ 2,700,000	\$ 2,500,000	\$ 5,700,000	

Lampson Ave East Transmission Main Improvement No. 50 Project Category Water System Project No. WT1103 Project Name Lampson Ave East Transmission Main Improvement **Total Project Cost** \$200,000 Project Manager David Spitz, Associate Engineer Work Performed By Contract **Location** Lampson Ave **Project Status** Planned Priority Low Alternate Funding Source None

DESCRIPTION	JUSTIFICATION
Well. The facility was constructed with one connection to the system on Lampson Avenue extending westward between the	Most water system facilities are designed and operated with numerous connection points. This is done to provide system redundancy. This project will construct a second connection point for the Lampson Water Well into the City domestic water system.

On-going Operating & Maintenance Impact:



Funding Source	Adopted 2020-2021 Budget	Estimated 2021-2022 Budget	Estimated 2022-2023 Budget	Estimated 2023-2024 Budget	Estimated 2024-2025 Budget	Estimated 5-year Total	
Water Capital-019	\$ -	\$ -	\$ -	\$ -	\$ 200,000	\$ 200,000	
TOTAL	\$ -	\$ -	\$ -	\$ -	\$ 200,000	\$ 200,000	
Expenditures							
Design	\$ -	\$ -	\$ -	\$ -	\$ 200,000	\$ 200,000	
TOTAL	\$ -	\$ -	\$ -	\$ -	\$ 200,000	\$ 200,000	

Alternate Funding Source

No. 51

None

Project Category Water System Project Name Lampson Ave Water Main Replacement (to Seal Beach Blvd) Project Manager David Spitz, Associate Engineer Location Lampson Avenue Project Status Project No. WT1704 Total Project Cost \$300,000 Work Performed By Contract Project Status Planned

DESCRIPTION	JUSTIFICATION
To remove and replace the an existing steel transmission main	The existing Lampson waterline is approaching it useful life and will
on Lampson Ave from Seal Beach Blvd. to Basswood St.	require replacement.

Lampson Ave Water Main Replacement (to Seal Beach Blvd)

On-going Operating & Maintenance Impact:

Priority Medium

Unknown.



Funding Source	2020	opted 0-2021 idget	202	timated 21-2022 sudget	20	stimated 022-2023 Budget	20	stimated 23-2024 Budget	2	stimated 024-2025 Budget	 stimated rear Total
Water Capital-019	\$	-	\$	-	\$	-	\$	-	\$	300,000	\$ 300,000
TOTAL	\$	-	\$	-	\$	-	\$	-	\$	300,000	\$ 300,000
Expenditures											
Design	\$	-	\$	-	\$	-	\$	-	\$	300,000	\$ 300,000
TOTAL	\$	-	\$	-	\$	-	\$	-	\$	300,000	\$ 300.000

Advanced Metering Infrastructure

No. 52

Project Category Water System	Project No.	WT200
Project Name Advanced Metering Infrastructure	Total Project Cost	\$3,420,0
Project Manager Steve Myrter, Director of Public Works	Work Performed By	Contrac
Location Citywide	Project Status	New
Priority Medium	Alternate Funding Source	None

DESCRIPTION	JUSTIFICATION
This phased project will identify the appropriate Advanced	To provide accurate, reliable, and efficient water meter readings, and
Metering Infrastructure technology for water meter readings.	minimize the need for in-person manual readings.
Once identified, the City will upgrade the infrastructure	
accordingly.	

On-going Operating & Maintenance Impact:

Newer meters will reduce the need for repairs and maintenance due to leaks.



Funding Source	2020	pted -2021 dget	20	stimated 021-2022 Budget	20	stimated 022-2023 Budget	20	stimated 023-2024 Budget	20	stimated 024-2025 Budget	Estimated 5-year Total
Water Capital-019	\$	-	\$	650,000	\$	900,000	\$	900,000	\$	900,000	\$ 3,350,000
TOTAL	\$	-	\$	650,000	\$	900,000	\$	900,000	\$	900,000	\$ 3,350,000
Expenditures											
Construction	\$	-	\$	650,000	\$	900,000	\$	900,000	\$	900,000	\$ 3,350,000
TOTAL	\$	-	\$	650,000	\$	900,000	\$	900,000	\$	900,000	\$ 3,350,000

College Park East Waterline Improvements No. 53 Project Category Water System Project Name College Park East Waterline Improvements Project No. WT2102 **Total Project Cost** \$200,000 Project Manager Denice Bailey, Assistant Engineer Work Performed By Contract Location Citywide **Project Status** Planned Priority Low Alternate Funding Source None

DESCRIPTION	JUSTIFICATION
This project will conduct a waterline condition assessment to	To determine the physical waterline locations in need of repair.
determined pipelines that may need repaired/replacement.	

On-going Operating & Maintenance Impact:



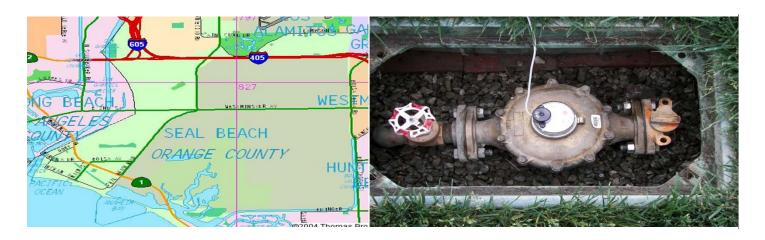
Funding Source	Adopted 2020-2021 Budget	Estimated 2021-2022 Budget	Estimated 2022-2023 Budget	Estimated 2023-2024 Budget	Estimated 2024-2025 Budget	Estimated 5-year Total
Water Capital-019	\$ -	\$ -	\$ -	\$ -	\$ 200,000	\$ 200,000
TOTAL	\$ -	\$ -	\$ -	\$ -	\$ 200,000	\$ 200,000
Expenditures						
Design	\$ -	\$ -	\$ -	\$ -	\$ 200,000	\$ 200,000
TOTAL	\$ -	\$ -	\$ -	\$ -	\$ 200,000	\$ 200,000

Annual Citywide Water Meter Replacement No. 54 Project Category Water System Project No. WT2104 **Project Name** Annual Citywide Water Meter Replacement **Total Project Cost** \$250,000 Project Manager Dave Fait, Deputy PW Director, Maintenance & Utilities Work Performed By Contract Location Citywide **Project Status** On-going Priority Medium **Alternate Funding Source** None

DESCRIPTION	JUSTIFICATION
	Many existing water meters are past their useful life throughout the City. These meters are leaking or providing inaccurate meter reads. Changing out these aging meters with newer meters will provide more accurate water meter reads and will reduce system leaks throughout the city.

On-going Operating & Maintenance Impact:

Newer meters will reduce the need for repairs and maintenance due to leaks.



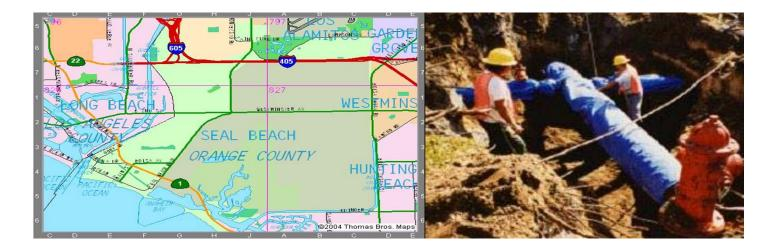
Funding Source	2020-20	Adopted 2020-2021 Budget		timated 21-2022 Budget	1-2022 20 udget E		20	2023-2024 20 Budget		Estimated 2024-2025 Budget		stimated /ear Total
Water Capital-019	\$	-	\$	50,000	\$	50,000	\$	50,000	\$	50,000	\$	200,000
TOTAL	\$	-	\$	50,000	\$	50,000	\$	50,000	\$	50,000	\$	200,000
Expenditures												
Construction	\$	-	\$	50,000	\$	50,000	\$	50,000	\$	50,000	\$	200,000
TOTAL	\$	-	\$	50,000	\$	50,000	\$	50,000	\$	50,000	\$	200,000

Annual Water Valve Replacement Program No. 55 Project Category Water System Project No. WT2106 Project Name Annual Water Valve Replacement Program **Total Project Cost** \$250,000 Project Manager Dave Fait, Deputy PW Director, Maintenance & Utilities Work Performed By Contract Location Citywide **Project Status** On-going Priority Medium **Alternate Funding Source** None

DESCRIPTION	JUSTIFICATION
The water system has valves distributed throughout the City.	The Water Department has a valve exercising program whereby every
The valves close off individual water lines, and are critical to the	valve in the City is tested regularly. As the valves age they periodically
water system operations. Closing of valves allows staff to	need replacement. Failure of the valves does not occur at the same age
control the flow of water and allow for isolation of a water line	for every valve. This program allows for replacement of individual valves
should a main break occur. This project will replace aged	when failure is encountered. Well working valves are critical to turn off
valves at the end of their useful life.	water for maintenance.

On-going Operating & Maintenance Impact:

The maintenance of the system will remain unchanged with this project.

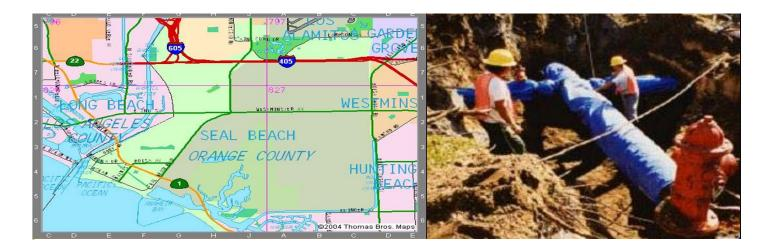


Funding Source	Adopted 2020-2021 Budget	21		Estimated 2021-2022 Budget		Estimated 2022-2023 Budget		Estimated 2023-2024 Budget		Estimated 2024-2025 Budget		Estimated 5-year Total	
Water Capital-019	\$	-	\$	50,000	\$	50,000	\$	50,000	\$	50,000	\$	200,000	
TOTAL	\$	-	\$	50,000	\$	50,000	\$	50,000	\$	50,000	\$	200,000	
Expenditures													
Construction	\$	-	\$	50,000	\$	50,000	\$	50,000	\$	50,000	\$	200,000	
TOTAL	\$	-	\$	50,000	\$	50,000	\$	50,000	\$	50,000	\$	200,000	

Waterline Improvement Program No. 56 Project Category Water System Project No. WT2305 Project Name Waterline Improvement Program **Total Project Cost** \$750,000 Project Manager Dave Fait, Deputy PW Director, Maintenance & Utilities Work Performed By Contract Location Citywide **Project Status** Planned Priority Medium Alternate Funding Source None

DESCRIPTION	JUSTIFICATION
This program will program will provide on-going waterline	This program will safeguard the safety and reliability of the City's water
infrastructure improvements to maintain system integrity.	system, and extend its serviceable life.

On-going Operating & Maintenance Impact:



Funding Source	Adopte 2020-20 Budge	21	Estimated 2021-2022 Budget		Estimated 2022-2023 Budget		Estimated 2023-2024 Budget		Estimated 2024-2025 Budget		Estimated 5-year Total	
Water Capital-019	\$	-	\$	-	\$	250,000	\$	250,000	\$	250,000	\$	750,000
TOTAL	\$	-	\$	-	\$	250,000	\$	250,000	\$	250,000	\$	750,000
Expenditures												
Construction	\$	-	\$	-	\$	250,000	\$	250,000	\$	250,000	\$	750,000
TOTAL	\$	-	\$	-	\$	250,000	\$	250,000	\$	250,000	\$	750,000

Planned

None

Project Status

Alternate Funding Source

College Park West Water System Improvements Project Category Water System Project Name College Park West Water System Improvements Project Name College Park West Water System Improvements Project Manager David Spitz, Associate Engineer No. 57 WT2301 \$200,000 \$200,000 Work Performed By Contract

DESCRIPTION	JUSTIFICATION
The Project will install a new emergency interconnection	The Water Master Plan has identified the need for a redundant source of
transmission main to improve the overall system reliability and	potable water supply which can be provided by the City of Long Beach to
li -	the College Park West neighborhood in the event the connection to the City's main water system is lost due to an emergency.

On-going Operating & Maintenance Impact:

Location College Park West

Priority Medium



Funding Source	202	opted 0-2021 idget	20	stimated 21-2022 Budget	2	stimated 022-2023 Budget	20	stimated 23-2024 Budget	Estimated 2024-2025 Budget		Estimated 5-year Total	
Water Capital-019	\$	-	\$	-	\$	-	\$	-	\$	200,000	\$	200,000
TOTAL	\$	-	\$	-	\$	-	\$	-	\$	200,000	\$	200,000
Expenditures												
Design	\$	-	\$	-	\$	-	\$	-	\$	200,000	\$	200,000
TOTAL	\$	-	\$	-	\$	-	\$	-	\$	200,000	\$	200.000

MANAGING DEPARTMENT HEAD: Director of Finance/City Treasurer

MISSION STATEMENT

Special Assessment Districts are established to account for resources legally restricted to specified purposes within the City of Seal Beach.

PRIMARY ACTIVITIES

Landscape Maintenance – 450

The Seal Beach Community Facilities District No. 2002-02 (Seal Beach Boulevard/Lampson Avenue Landscape Maintenance District) was formed under the Mello-Roos Community Facilities Act of 1982 to provide financing for the City's maintenance of landscaping facilities installed within the public right-of-way as part of the Bixby Old Ranch, Town Center, and Country Club developments. The subject landscaping facilities were installed by the Bixby Ranch Co. in the center median and the easterly parkway on Seal Beach Boulevard from Old Ranch Parkway to Plymouth Drive/Rossmoor Center Way in the center median southerly parkway on Lampson Avenue from Seal Beach Boulevard to approximately 1600 feet easterly, and in the City owned property along the northerly side of the I-405 north bound off ramp at Seal Beach Boulevard. Revenue is derived from the District's share of the basic property tax levy and the special district augmentation allocations.

CFD Heron Pointe - 460

The Seal Beach Community Facilities District No. 2002-01 (Heron Point) was formed under the Mello-Roos Community Facilities Act of 1982, as amended, to provide financing for the construction and acquisition of certain public street improvements, water and sanitary sewer improvements, dry utility improvements, park and landscaping improvements which will serve the new construction in the Community Facility District. This special revenue fund will account for the activity of the Administrative Expense Fund created by the Fiscal Agent Agreement. Revenue is derived from the proceeds of the annual levy and collection of Special Tax against property within the Community Facility District and used to fund all costs directly related to the administration of the CFD.

CFD Pacific Gateway - 470 & 480

The Seal Beach Community Facilities District No. 2005-01 (Pacific Gateway Business Center) was formed under the Mello-Roos Community Facilities Act of 1982, as amended. Special Tax B will satisfy costs related to the maintenance of parks parkways and open space within the District (Landscaping Maintenance). Revenue is derived from the proceeds of the annual levy and collection of the Special Tax against property within the Community Facility District.

	F	Actual Y 2018-19		Amended Budget FY 2019-20		Estimated Actual FY 2019-20	F	Adopted Budget Y 2020-21
EXPENDITURTES BY PROGRAM								
Landscape Maintenance - 450	Φ.	40.400	Φ.	40.000	Φ.	50.005	Φ.	F4 700
Personnel Services	\$	46,482	\$	48,900	\$	50,635	\$	51,700
Maintenance and Operations		87,413		77,300		77,500		82,700
Capital Outlay Subtotal		122 005		126 200		128,135		124 400
Subiolai	-	133,895		126,200		120,133		134,400
CFD Heron Pointe - 460								
Personnel Services		_		_		_		-
Maintenance and Operations		278,046		318,300		318,300		313,600
Capital Outlay		-		· -		· -		-
Subtotal		278,046		318,300		318,300		313,600
CFD Pacific Gateway - 470		40.404		40.000		40.000		5.4 5 00
Personnel Services		46,481		48,900		48,800		51,700
Maintenance and Operations		553,968		572,900		570,900		664,200
Capital Outlay						- 040 700		745,000
Subtotal		600,449		621,800		619,700		715,900
CFD Pacific Gateway - 480								
Personnel Services		_		_		_		_
Maintenance and Operations		12,000		18,700		18,700		23,700
Capital Outlay		-		-		-		
Subtotal		12,000		18,700		18,700		23,700
		·		·				
TOTAL								
Personnel Services		92,963		97,800		99,435		103,400
Maintenance and Operations		931,427		987,200		985,400		1,084,200
Capital Outlay		-		-		-		-
TOTAL	\$	1,024,390	\$	1,085,000	\$	1,084,835	\$	1,187,600
EVENDITUDES DV FUND								
EXPENDITURES BY FUND CFD Landscape Maintenance - 201	\$	133,895	\$	126,200	\$	128,135	\$	134,400
CFD Landscape Maintenance - 201 CFD Heron Pointe - 206	φ	259,368	φ	299,200	φ	299,200	φ	294,500
CFD Pacific Gateway Refunding 2016 - 207		508,581		518,800		518,800		604,200
CFD Heron Pointe - 208		18,678		19,100		19,100		19,100
CFD Pacific Gateway - 209		103,868		121,700		119,600		135,400
TOTAL	\$	1,024,390	\$	1,085,000				

PROGRAM: 450 CFD Landscape Maintenance
FUND: 201 CFD Landscape Maintenance District 2002-01

Description	Account Number	Actual FY 2018-19		-	Amended Budget Y 2019-20		stimated Actual ' 2019-20	Adopted Budget FY 2020-21	
PERSONNEL SERVICES									
Full-time Salaries	201-450-40001	\$	31,932	\$	33,400	\$	33,500	\$	34,700
Deferred Compensation-Cafeteria	201-450-40010	•	273	•	-	•	-	•	_
Deferred Compensation	201-450-40011		794		800		800		800
PERS Retirement	201-450-40012		7,599		9,100		9,100		10,300
Medical Insurance	201-450-40014		4,001		4,100		3,900		4,300
Medicare Insurance	201-450-40017		491		500		500		500
Life and Disability	201-450-40018		294		300		300		300
Cafeteria - Taxable	201-450-40023		361		700		700		700
Comptime/Buy	201-450-40026		-		-		200		-
Vacation Buy/Payout	201-450-40027		737		-		1,500		-
Health and Wealthness Program	204-450-40032		-		-		135		100
TOTAL PERSONNEL SERVICES		\$	46,482	\$	48,900	\$	50,635	\$	51,700
MAINTENANCE AND OPERATION	S								
Prior Year Expense	201-450-40803	\$	17,155	\$	-	\$	-	\$	-
Water services	201-450-43750		10,435		13,000		13,000		13,000
Contract Professional	201-450-44000		46,823		51,300		51,500		56,700
Transfers Out - Operations	201-450-47002		13,000		13,000		13,000		13,000
TOTAL MAINTENANCE AND O	PERATIONS	\$	87,413	\$	77,300	\$	77,500	\$	82,700
TOTAL EXPENDITURES		\$	133,895	\$	126,200	\$	128,135	\$	134,400

FY 2020-2021

PROGRAM: 460 CFD Heron Pointe
FUND: 206 CFD Heron Pointe - Refund 2015

Description	Account Number	Actual 7 2018-19	•	mended Budget / 2019-20	stimated Actual / 2019-20	ı	Adopted Budget ′ 2020-21
MAINTENANCE AND OPERATION Special Tax Transfer Debt Service Pmt Principal Interest Expense	\$ 206-460-47100 206-460-47888 206-460-47999	\$ 15,000 135,000 109,368	\$	15,000 140,000 144,200	\$ 15,000 140,000 144,200	\$	15,000 140,000 139,500
TOTAL MAINTENANCE AND OPERATIONS		\$ 259,368	\$	299,200	\$ 299,200	\$	294,500
TOTAL EXPENDITURES		\$ 259,368	\$	299,200	\$ 299,200	\$	294,500

FY 2020-2021

PROGRAM: 470 CFD Pacific Gateway
FUND: 207 CFD Pacific Gateway - Refund 2016

Description	Account Number	F	Actual Y 2018-19	-	mended Budget / 2019-20	_	stimated Actual 7 2019-20	Adopted Budget / 2020-21
MAINTENANCE AND OPERATION Special Tax Transfer Debt Service Pmt Principal Interest Expense	207-470-47100 207-470-47888 207-470-47999	\$	25,000 230,000 253,581	\$	25,000 245,000 248,800	\$	25,000 245,000 248,800	\$ 25,000 260,000 319,200
TOTAL MAINTENANCE AND OPERATIONS		\$	508,581	\$	518,800	\$	518,800	\$ 604,200
TOTAL EXPENDITURES		\$	508,581	\$	518,800	\$	518,800	\$ 604,200

FY 2020-2021

PROGRAM: 460 CFD Heron Pointe
FUND: 208 CFD Heron Pointe - 2015 Admin Exp

Description	Account Number	F	Actual Y 2018-19	Amended Budget FY 2019-20			Estimated Actual Y 2019-20	Adopted Budget FY 2020-21	
MAINTENANCE AND OPERATION	NS								
Contract Professional	208-460-44000	\$	7,678	\$	8,100	\$	8,100	\$	8,100
Transfers Out - Operations	208-460-47002		11,000		11,000		11,000		11,000
TOTAL MAINTENANCE AND C	PERATIONS	\$	18,678	\$	19,100	\$	19,100	\$	19,100
TOTAL EXPENDITURES		\$	18,678	\$	19,100	\$	19,100	\$	19,100

PROGRAM: 470 CFD Pacific Gateway
FUND: 209 CFD Pacific Gateway - 2016 Land/Admin

Description	Account Number		ctual 2018-19	J		Estimated Actual FY 2019-20			Adopted Budget Y 2020-21
PERSONNEL SERVICES									
Full-time Salaries	209-470-40001	\$	31,932	\$	33,400	\$	33,500	\$	34,700
Deferred Compensation-Cafeteria	209-470-40010	•	279		-	•	-	-	· -
Deferred Compensation	209-470-40011		794		800		800		800
PERS Retirement	209-470-40012		7,598		9,100		9,100		10,300
Medical Insurance	209-470-40014		4,015		4,100		3,900		4,300
Medicare Insurance	209-470-40017		491		500		500		500
Life and Disability	209-470-40018		274		300		300		300
Cafeteria - Taxable	209-470-40023		361		700		700		700
Vacation Buy/Payout	209-470-40027		737		-		-		-
Wellness Heatlh Program	209-470-40032		-		-		-		100
TOTAL PERSONNEL SERVICE	S	\$	46,481	\$	48,900	\$	48,800	\$	51,700
MAINTENANCE AND OPERATION	S								
Prior Year Expense	209-470-40803	\$	12,716	\$	-	\$	-	\$	-
Water Services	209-470-43750		8,678		10,000		8,000		10,000
Contract Professional	209-470-44000		29,376		29,100		29,100		35,000
Transfer Out - CIP	209-470-47000		(20,383)		-		-		-
Transfers Out - Operation	209-470-47002		15,000		15,000		15,000		15,000
TOTAL MAINTENANCE AND O	PERATIONS	\$	45,387	\$	54,100	\$	52,100	\$	60,000
TOTAL EXPENDITURES		\$	91,868	\$	103,000	\$	100,900	\$	111,700

FY 2020-2021

PROGRAM:	480 CFD Pacific Gateway
FUND:	209 CFD Pacific Gateway - 2016 Land/Admin

Description	Account Number	Actual / 2018-19	Amended Budget FY 2019-20		Estimated Actual FY 2019-20		Adopted Budget / 2020-21
MAINTENANCE AND OPERATIO	NS						
Contract Professional	209-480-44000	\$ 1,000	\$	7,700	\$	7,700	\$ 12,700
Transfers Out - Operation	209-480-47002	11,000		11,000		11,000	11,000
TOTAL MAINTENANCE AND	OPERATIONS .	\$ 12,000	\$	18,700	\$	18,700	\$ 23,700
TOTAL EXPENDITURES		\$ 12,000	\$	18,700	\$	18,700	\$ 23,700

Summary of Appropriations by Account

Description	Account Number	F	Actual FY 2018-19		Amended Budget FY 2019-20		Estimated Actual FY 2019-20		Adopted Budget Y 2020-21
PERSONNEL SERVICES									
Full-time Salaries	40001	\$	63,864	\$	66,800	\$	67,000	\$	69,400
Deferred Compensation-Cafeteria	40010		552		-		-		-
Deferred Compensation	40011		1,588		1,600		1,600		1,600
PERS Retirement	40012		15,197		18,200		18,200		20,600
Medical Insurance	40014		8,016		8,200		7,800		8,600
Medicare Insurance	40017		982		1,000		1,000		1,000
Life and Disability	40018		568		600		600		600
Cafeteria Taxable	40023		722		1,400		1,400		1,400
Comptime Buy/payout	40026		-		-		200		-
Vacation Buy/Payout	40027		1,474		-		1,500		-
Health and Wellness Program	40032		-		-		135		200
TOTAL PERSONNEL SERVICES			92,963		97,800		99,435		103,400
MAINTENANCE AND OPERATIONS									
Prior Year Expense	40803		29,871		-		-		-
Water Services	43750		19,113		23,000		21,000		23,000
Contract Professional	44000		84,877		96,200		96,400		112,500
Transfer Out - CIP	47000		(20,383)		-		-		-
Transfer Out - Operation	47002		50,000		50,000		50,000		50,000
Special Tax Transfer	47100		40,000		40,000		40,000		40,000
Principal Payments	47888		365,000		385,000		385,000		400,000
Interest Payments	47999		362,949		393,000		393,000		458,700
TOTAL MAINTENANCE AND OPE	RATIONS		931,427		987,200		985,400		1,084,200
TOTAL EXPENDITURES		\$	1,024,390	\$	1,085,000	\$	1,084,835	\$	1,187,600



THIS PAGE INTENTIONALLY LEFT BLANK

MANAGING DEPARTMENT HEAD: Director of Finance/City Treasurer

MISSION STATEMENT

As of February 1, 2012, the Redevelopment Agency was officially dissolved as part of the State of California's 2011 Budget Act. All activity for the Successor Agency is submitted annually to the Department of Finance for approval in the form of the Recognized Obligation Payment Schedule (ROPS). The items listed, and approved by the Department of Finance, are considered enforceable obligations of the Successor Agency. In 2018 the County of Orange became the Oversight Board for all Successor Agencies in the County. The primary purpose of the Successor Agency is to wind down the affairs for he dissolved Seal Beach Redevelopment Agency. Performs administrative functions relating to the annual ROPS and enforceable obligations as approved by the DOF.

PRIMARY ACTIVITIES

RDA Riverfront - 063

The Riverfront Project Area Fund accounts for staff, operating costs and capital projects within the Riverfront Project Area.

RDA Debt Service - 065

The Debt Service accounts for the payments of long-term debt.

Retirement Obligation – 081

The Retirement Obligation accounts for Recognized Obligation Payment Schedule (ROPS) items approved by the Department of Finance.

OBJECTIVES

- Make payments due for enforceable obligations.
- Perform duties required pursuant to any enforceable obligation.

	Actual FY 2018-19		Amended Budget FY 2019-20		Estimated Actual FY 2019-20		Adopted Budget / 2020-21
EXPENDITURTES BY PROGRAM							
RDA Riverfront - 063							
Personnel Services	\$	-	\$	-	\$	-	\$ -
Maintenance and Operations		3,580		-		-	-
Capital Outlay		-		-		-	_
Subtotal		3,580		-		-	
RDA Debt Service - 065							
Personnel Services		-		-		-	-
Maintenance and Operations		79,121		65,200		65,200	192,500
Capital Outlay		-		-		-	
Subtotal		79,121		65,200		65,200	192,500
Retirement Obligation - 081							
Personnel Services		3,171		2,600		2,021	2,600
Maintenance and Operations		1,037,927		1,113,900		1,113,900	33,100
Capital Outlay		-		-		-	-
Subtotal		1,041,098		1,116,500		1,115,921	35,700
TOTAL							
Personnel Services		3,171		2,600		2,021	2,600
Maintenance and Operations		1,120,628		1,179,100		1,179,100	225,600
Capital Outlay		-		-		-	
TOTAL	\$	1,123,799	\$	1,181,700	\$	1,181,121	\$ 228,200
EXPENDITURES BY FUND							
Retirement Fund - Riverfront - 300	\$	3,580	\$	-	\$	-	\$ -
Retirement Fund - Debt Service - 302		79,121		65,200		65,200	192,500
Retirement Obligation - 304		1,041,098		1,116,500		1,115,921	35,700
TOTAL	\$	1,123,799	\$	1,181,700	\$	1,181,121	\$ 228,200

FY 2020-2021

SUCCESSOR AGENCY

PROGRAM: FUND:		063 RDA Riverfront 300 RDA - Riverfront Fund							
Description	Account Number	Actu FY 201		В	nended udget 2019-20	A	timated Actual 2019-20		Adopted Budget Y 2020-21
MAINTENANCE AND OPERATION	IS								
Depreciation	300-063-40900	\$	3,580	\$	-	\$	-	\$	-
TOTAL MAINTENANCE AND O	PERATIONS	\$	3,580	\$	-	\$	-	\$	-
TOTAL EXPENDITURES		\$	3,580	\$	-	\$	-	\$	-

65,200 \$

65,200 \$

192,500

192,500

SUCCESSOR AGENCY

TOTAL MAINTENANCE AND OPERATIONS

TOTAL EXPENDITURES

PROGRAM:		065 RDA Debt Service						
FUND:	302 RDA - Debt	Service Fund						
Description	Account Number	Actual FY 2018-19	Amended Budget FY 2019-20	Estimated Actual FY 2019-20	Adopted Budget FY 2020-21			
MAINTENANCE AND OPERATIO		Ф 2.700	Ф	Φ.	Φ.			
Extraordinary Gain/Loss	302-065-47889	\$ 3,788	\$ -	\$ -	\$ -			
Principal Expense	302-065-47888	-	-	-	160,000			
Interest Expense	302-065-47999	75,333	65,200	65,200	32,500			

\$

79,121

79,121

\$

65,200 \$

65,200

SUCCESSOR AGENCY

PROGRAM: 081 Retirement Obligation
FUND: 304 Retirement Obligation Fund

Description	Account Number	Actual FY 2018-19		Amended Budget FY 2019-20		Estimated Actual FY 2019-20		Adopted Budget Y 2020-21
PERSONNEL SERVICES								
Full-time Salaries	304-081-40001	\$	2,747	\$	2,600	\$	1,800	\$ 2,300
Deferred Comp - Cafeteria	304-081-40010		1		-		-	-
Deferred Comp	304-081-40011		95		-		-	-
PERS Retirement	304-081-40012		279		-		194	300
Medicare	304-081-40017		41		-		27	-
Flexible Spending - Cafeteria	304-081-40022		8		-		-	-
TOTAL PERSONNEL SERVICE	S	\$	3,171	\$	2,600	\$	2,021	\$ 2,600
MAINTENANCE AND OPERATION	NS							
Contract Professional	304-081-44000	\$	19,796	\$	33,200	\$	33,200	\$ 33,100
Low/Mod Housing 20% set aside	304-081-45050		180,000		-			
Housing AuthAdmin Allow	304-081-45051		150,000		180,000		180,000	-
Transfer Out - Operations	304-081-47002		658,798		670,200		670,200	-
Project/Admin. Allowance Exp	304-081-47001		27,596		-		-	-
Principal Expense	304-081-47888		-		230,500		230,500	-
Interest Expense	304-081-47999		1,737		-		-	-
TOTAL MAINTENANCE AND C	PERATIONS	\$	1,037,927	\$	1,113,900	\$	1,113,900	\$ 33,100
TOTAL EXPENDITURES		\$	1,041,098	\$	1,116,500	\$	1,115,921	\$ 35,700

Description	Account Number	Actual FY 2018-19		Amended Budget FY 2019-20		Estimated Actual Y 2019-20	Adopted Budget FY 2020-21	
PERSONNEL SERVICES								
Full-time Salaries	40001	\$	2,747	\$	2,600	\$ 1,800	\$	2,300
Deferred Compensation-Cafeteria	40010		1		-	_		-
Deferred Compensation	40011		95		-	-		-
PERS Retirement	40012		279		-	194		300
Medicare Insurance	40017		41		-	27		-
Flexible Spending - Cafeteria	40022		8		-	-		-
TOTAL PERSONNEL SERVICES			3,171		2,600	2,021		2,600
MAINTENANCE AND OPERATIONS								
Depreciation	40900		3,580		-	-		-
Contract Professional	44000		19,796		33,200	33,200		33,100
Low/Mod Housing 20% Set Aside	45050		180,000		-	-		-
Housing Authority - Allowance Exp	45051		150,000		180,000	180,000		-
Project/Admin. Allowance Exp	47001		27,596		-	-		-
Transfer Out - Operation	47002		658,798		670,200	670,200		-
Principal Payments	47888		-		230,500	230,500		160,000
Extraordinary Gain/Loss	47889		3,788		-	-		-
Interest Payments	47999		77,070		65,200	65,200		32,500
TOTAL MAINTENANCE AND OPE	RATIONS		1,120,628		1,179,100	1,179,100		225,600
TOTAL EXPENDITURES		\$	1,123,799	\$	1,181,700	\$ 1,181,121	\$	228,200





915 L STREET SACRAMENTO CA # 95814-3706 WWW.DOF.CA.GOV

Transmitted via e-mail

March 16, 2020

Alayna Hoang, Interim Director of Finance/City Treasurer City of Seal Beach 211 Eighth Street Seal Beach, CA 90740-6379

2020-21 Annual Recognized Obligation Payment Schedule

Pursuant to Health and Safety Code (HSC) section 34177 (o) (1), the City of Seal Beach Successor Agency (Agency) submitted an annual Recognized Obligation Payment Schedule for the period of July 1, 2020 through June 30, 2021 (ROPS 20-21) to the California Department of Finance (Finance) on January 30, 2020. Finance has completed its review of the ROPS 20-21.

Based on a sample of line items reviewed and application of the law, Finance is approving all of the items listed on the ROPS 20-21 at this time.

Pursuant to HSC section 34186, successor agencies are required to report differences between actual payments and past estimated obligations (prior period adjustments) for the July 1, 2017 through June 30, 2018 (ROPS 17-18) period. Reported differences in Redevelopment Property Tax Trust Fund (RPTTF) are used to offset current RPTTF distributions. The amount of RPTTF authorized includes the prior period adjustment (PPA) resulting from the County Auditor-Controller's review of the PPA form submitted by the Agency.

The Agency's maximum approved RPTTF distribution for the reporting period is \$35,693, as summarized in the Approved RPTTF Distribution table (see Attachment).

RPTTF distributions occur biannually, one distribution for the July 1, 2020 through December 31, 2020 period (ROPS A period), and one distribution for the January 1, 2021 through June 30, 2021 period (ROPS B period), based on Finance's approved amounts. Since this determination is for the entire ROPS 20-21 period, the Agency is authorized to receive up to the maximum approved RPTTF through the combined ROPS A and B period distributions.

Absent a Meet and Confer, this is our final determination regarding the obligations listed on the ROPS 20-21. This determination only applies to items when funding was requested for the 12-month period. If a denial by Finance in a previous ROPS is currently the subject of litigation, the item will continue to be deemed denied until the matter is resolved.

Alayna Hoang March 16, 2020 Page 2

The ROPS 20-21 form submitted by the Agency and this determination letter will be posted on our website:

http://dof.ca.gov/Programs/Redevelopment/ROPS/

This determination is effective for the ROPS 20-21 period only and should not be conclusively relied upon for future ROPS periods. All items listed on a future ROPS are subject to review and may be denied even if not denied on this ROPS or a preceding ROPS. The only exception is for items that have received a Final and Conclusive determination from Finance pursuant to HSC section 34177.5 (i). Finance's review of Final and Conclusive items is limited to confirming the scheduled payments as required by the obligation.

The amount available from the RPTTF is the same as the amount of property tax increment available prior to the enactment of the redevelopment dissolution law. Therefore, as a practical matter, the ability to fund the items on the ROPS with property tax increment is limited to the amount of funding available to the Agency in the RPTTF.

Please direct inquiries to Anna Kyumba, Supervisor, or Satveer Ark, Staff, at (916) 322-2985.

Sincerely,

JENNIFER WHITAKER

Program Budget Manager

Cherry St. McComek

cc: Patrick Gallegos, Assistant City Manager, City of Seal Beach
Israel M. Guevara, Administrative Manager, Property Tax Section, Orange County

Attachment

Approved RPTTF Distribution July 2020 through June 2021						
	R	OPS A	R	OPS B	RC	OPS 20-21 Total
RPTTF Requested	\$	0	\$	3,116	\$	3,116
Administrative RPTTF Requested		16,300		16,300		32,600
Total RPTTF Requested		16,300		19,416		35,716
RPTTF Authorized		0		3,116		3,116
Administrative RPTTF Authorized		16,300		16,300		32,600
ROPS 17-18 prior period adjustment (PPA)		(23)		0		(23)
Total RPTTF Approved for Distribution	\$	16,277	\$	19,416	\$	35,693



THIS PAGE INTENTIONALLY LEFT BLANK

HISTORY OF SEAL BEACH

Serving as the northern gateway to Orange County's 42 miles of coastline, this quiet, down-to-earth community of Seal Beach was first inhabited by the Gabrielino Natives, a nomadic people, who built winter shacks and enjoyed the mild climate. They mixed easily with other migratory people who drifted into the region. The Gabrielino seemed to have existed by the banks of the San Gabriel River and also became proficient and well-known for their basket weaving.

The center of the coastal Native American's legends was the village of Puvugas, the site of the Rancho Los Alamitos, which was part of the famous Spanish, California land grant. In 1862, Don Abel Stearns was granted 200,000 acres of the Rancho that included present day Seal Beach. Later, Fred Bixby, who was raised on Rancho Los Alamitos, located in present day Bixby Knolls in Long Beach, owned and managed a million acres in California and Arizona, including parts of Seal Beach. The Bixby Ranch Company, with majority of its shareholders being Bixby family members, still has real estate holding in the city of Seal Beach. Another early landowner was I. W. Hellman, founder of Farmers and Merchants Bank of Los Angeles. In the late 1800's John Bixby, his cousin Jotham Bixby, and Hellman purchased much of the Rancho Alamitos land from Stearns. The names of Bixby and Hellman still ring through the history of Seal Beach. The Hellman Ranch was an original Spanish land grant, purchased for a reported three cents per acre.

After the gold rush, the German Burghers, or farmers, began a village in Anaheim. In 1867, seeking a port to on-load their goods, the Burghers utilized Anaheim Landing, which is now Old Town Seal Beach. It was established by farmers and merchants who wanted a closer, more convenient port to ship the wine they were growing and also to receive items they needed to help build homes and buildings in their new town named Bay City. For a few years Anaheim Landing came close to rivaling San Pedro for its shipping volume, but the railroad arrival in Anaheim in 1875 made it easier to ship product than by wagon across 12 miles of soft soil to the Landing. However, the beaches and surrounding Anaheim Landing had by this time became popular as a getaway from hot summer days.



In 1903, Los Angeles realtor Philip A. Stanton, known as the father of Seal Beach, familiar with the area from selling land in surrounding areas and also representing the real estate interests of banker Hellman (and Pacific Electric Railroad coowner), put together a plan for a town between Anaheim Landing and Anaheim Bay and the eastern edge of Alamitos Bay. The new town would be along the not-announced leg of the P.E. which ran from Long Beach to Newport Beach.

In 1913, Stanton optioned the land to real estate promoter Guy M. Rush who invested in building a pier with pavilions on either side. The City contains the second longest wooden pier in California. Rush also re-branded the town as Seal Beach due to Bay City and Bayside were similar to cities in Northern California and marketed it via ads around the country. This too failed and by early 1915 Rush had let his options lapse. In 1915 Stanton tried again, arranging to obtain some amusements from the closing San Francisco Panama-Pacific



International Exposition and rebuild them as part of new amusement area which would be called The Joy Zone. It achieved brief popularity, but the US entry into World War I and the resulting restrictions on rubber and metal dramatically impacted the amusement area.

On October 27, 1915, the City was incorporated and governed by an elected five-member council. The new City had an area of 1.25 square miles with a population of 250. The City has an area of 12.96 square miles which includes 11.28 square miles of land and 1.68 square miles of water, and the population has risen to 24,168, as of January 1, 2010.

In early 1944 during World War II, the Navy purchased most of the land around Anaheim Landing to construct the United States Navy's Naval Weapons Station Seal Beach for loading, unloading, and storing of ammunition for the Pacific Fleet, and especially those US Navy warships home-ported in Long Beach and San Diego.

In another area of Seal Beach, Surfside Colony, had been around since 1929 and is credited as the first beach resort community of its type on the west coast. Meanwhile Leisure World, a retirement community which comprises nearly a third of the city's residents, was built by Ross Cortese in 1957. The major employer in Seal Beach is Boeing, employing roughly 1,000 people. Its facility was originally built to manufacture the second stage of the Saturn V rocket for NASA's Apollo. This history has made and continues to make the city of Seal Beach a destination for all experiences.

STATISTICAL INFORMATION

GENERAL Date of Incorporation October 27, 1915 Form of Government Council-Manager Classification Charter Area (in square miles) 13.1 (land 11.3, water 1.8) Population (2018) 25,073 Acres Zoned for Industry 171.6 Acres of Open Space 42.7 Post Offices 4 POLICE PROTECTION 2 **Number of Police Stations** Number of Sworn Police Officers 38 **FIRE PROTECTION** Number of Fire Stations 2 STREETS, PARKS, and SANITATION Miles of Streets (in lane miles) 43 Miles of Sidewalks (in miles) 86 Park Sites 13 **WATER** 72 Water Pipe (in miles) Number of Reservoirs 2 **SEWER** Sanitary Sewers (in miles) 37 Storm Sewers (in miles) 4 7 Sewer Lift/Pump Stations **EDUCTAION FACILITIES** 1 **Elementary Schools** Junior High Schools 0 0 **High Schools Public Libraries** 2

DESCRIPTION OF FUNDS

The City's financial structure is organized like other governments with the use of funds. Funds represent the control structure that ensures that public monies are spent only for those purposes authorized and within the amounts authorized. Funds are established to account for the different types of activities and legal restrictions that are associated with a particular government function. The use of funds and the budgeting, accounting, and auditing that are associated with this fund structure are governed by the City Charter and/or Municipal Code, the State of California statutes and Generally Accepted Accounting Principles, as determined by the Governmental Accounting Standards Board.

The City uses the following funds to control its financial activities: General Fund, Special Revenue Funds, Debt Service Funds, Capital Projects Funds, Proprietary Funds, Internal Service Fund, Special Assessment Districts, and Successor Agency Fund.

GENERAL FUND

<u>General Fund - 001</u>: The General Fund is used to account for most of the day-to-day operations of the City, which are financed from property taxes, utility users tax, sales tax, and other general revenues. Activities financed by the General Fund include police services, fire services, general administration, engineering, and planning.

SPECIAL REVENUE FUNDS

Special Revenue Funds are used to account for revenues derived from specific taxes or other earmarked revenue sources which, by law, are designated to finance particular functions or activities of government and therefore cannot be diverted to other uses. The City has the following special revenue funds:

<u>Street Lighting Assessment District - 002</u>: The Seal Beach Street Lighting Assessment District was formed under the Street Lighting Act of 1919 to finance the maintenance of streetlights and to finance the electricity used by the streetlights by special assessments.

<u>Special Projects - 004:</u> The Special Projects Fund was established to account for revenues derived from donations or special fees designated for future projects.

<u>Waste Management Act - 005:</u> The Waste Management Act was formed under AB939 to decrease the amount of solid waste Seal Beach deposits at local landfills, increase recycling efforts citywide and promote a more sustainable environment for the residents and visitors of Seal Beach.

<u>Supplemental Law Enforcement - 009:</u> The Supplemental Law Enforcement Grant are funds received from the State under the State Citizens Option for Public Safety Program. Certain procedures are required to be implemented prior to the use of the funds, and the funds cannot be used to supplant existing funding for law enforcement.

<u>Detention Center - 010:</u> The Detention Center Fund was initially funded by monies seeded the previous jail services vendor. The revenues also derived from sales of commissary items to the prisoners for their benefit.

<u>State Asset Forfeiture - 011:</u> The State Asset Forfeiture Fund accounts for revenues derived from monies and property seized in drug-related incidents.

<u>Air Quality Improvement Program - 012:</u> The Air Quality Improvement Program Fund accounts for supplemental vehicle license fee revenue distributed to Cities by the South Coast Air Quality Management District pursuant to Assembly Bill 2766. Expenditures are limited to programs that will reduce air pollution by reducing, directly or indirectly, mobile source emission pollutants.

<u>Federal Asset Forfeiture - 013:</u> The Federal Asset Forfeiture Fund accounts for revenues derived from monies and property seized in drug-related incidents.

<u>Park Improvement - 016:</u> The Park Improvement Fund was established to account for the Quimby Act Fees received by developers. The fees collected are only to be used to improve parks and recreation facilities.

DESCRIPTION OF FUNDS

<u>Tidelands - 034:</u> The Tidelands Beach fund is required by the State of California and is used to account for all revenues derived from beach and pier operations in the City. Expenditures are limited to lifeguard, pier, and beach operations.

<u>SB1 RMRA - 039:</u> The SB1 Program Fund was established to account for receipt and disbursement of narcotic forfeitures received from County, State and Federal agencies pursuant to Section 11470 of State Health and Safety Code and Federal Statue 21 USC Section 881.

<u>Gas Tax Fund - 040:</u> The Gas Tax Fund accounts for State collected, locally shared gas tax monies. Expenditures are limited to repair, construction, maintenance and right-of-way acquisitions relating to streets and highways.

<u>Measure M2 - 042:</u> With the sunset of M1, voters approved a continuation of transportation improvements through the Measure M Transportation Investment Plan (M2). By the year 2041, the M2 program plans to deliver approximately \$15.5 billion* worth of transportation improvements to Orange County. Major improvement plans target Orange County freeways, streets and roads, transit and environmental programs.

<u>Parking In-Lieu - 048:</u> The Parking In-Lieu Fund is a common parking management strategy which gives proposed projects or uses the option to pay a designated fee rather than provide some or all on-site parking spaces required by the zoning code.

<u>Traffic Impact - 049:</u> Traffic Impact Fees are fair-share based fees that will serve to offset, or mitigate, the traffic impacts caused by new development.

<u>Seal Beach Cable - 050:</u> The Seal Beach Cable accounts for revenues derived from PEGS fees which provide for channel capacity to be designated for public, education, or government use.

<u>Community Development Block Grant - 072:</u> The CDBG program provides communities with resources for a wide variety of unique community development needs. The City receives a grant from federal CDBG funds for Leisure World Housing Rehabilitation on interiors. The intent is to modify bathrooms in the senior community to provide better and safer accessibility for elderly residents.

<u>Police Grants - 075</u>: Various grants include the *Urban Area Security Initiative* (UASI), the *Office of Traffic Safety* (OTS) DUI grant reimburses funds advanced by the City for DUI enforcement, the *Bullet Proof Vest Protection* (BVP) grant which provides matching funds for the purchase of bullet-resistant vests, the Alcoholic Beverage Control (ABC) grant and the Justice Assistance Grant (JAG).

<u>Citywide Grants - 080:</u> The Citywide Grants Fund accounts for various Federal and State grants that are restricted to expenditures for specific projects or purposes.

DEBT SERVICE

<u>Pension Obligation Debt Service - 027:</u> The Pension Obligation Debt Service Fund was established to account for the principal and interest payments made to pay off this long-term debt. The General Fund is the source of the payments of principal and interest.

<u>Fire Station Debt Service - 028:</u> The Fire Station Debt Service Fund was established to account for the principal and interest payments made to pay off this long-term debt. The General Fund is the source of the payments of principal and interest.

CAPITAL PROJECT

<u>Capital Project Fund 045:</u> Capital Improvement Project funds major capital projects with various revenues sources but excludes the Water and Sewer Capital Fund. These sources get transferred into the Capital Improvement Project Fund.

PROPRIETARY FUND

Of the eleven fund types established by the GAAP, two are classified as proprietary funds. These are enterprise funds and internal service funds. Enterprise funds are used to account for a government's business-type activities (activities that receive a significant portion of their funding through user fees). The City's enterprise funds are Water and Sewer. The City's internal service fund is a vehicle replacement fund.

<u>Water Operations - 017:</u> The Water Operations Funds account for water operations that are financed and operated in a manner similar to private business enterprises where the intent of the government is that the costs of providing goods or services to the general public on a continuing basis is financed or recovered primarily through user charges. The water usage rates are tiered and charged by the cubic feet consumed. The fees collected cover the water operations maintenance and operation expenses.

<u>Water Capital Improvement - 019:</u> The Water Capital Enterprise Fund was established to pay for the costs of replacing aging water related infrastructure and equipment as needed, and the construction of new or enhanced water services necessitated by new development and existing infrastructural deficiencies. Fees collected are based on meter size and used for capital improvements and meter replacements.

<u>Sewer Operations - 043:</u> The Sewer Enterprise Funds account for sewer operations and maintenance and the upkeep and replacement of the sewer infrastructure and equipment in a manner similar to private business enterprises where the cost of providing goods or services to the general public on a continuing basis is financed or recovered primarily through user charges. Sewer fees used to finance the Sewer Operations Funds are charged to customers based on water usage. The fees collected cover sewer maintenance and operation expenses.

<u>Sewer Capital Improvement - 044:</u> The Sewer Capital Improvement Fund was established July 1, 2000 to pay for the costs of replacing and maintaining the City's aging sewer infrastructure and equipment. Fees collected are based on meter size and are used for long-term debt payments and capital improvements.

INTERNAL SERVICE FUND

<u>Vehicle Replacement - 021:</u> The revenues received by this fund are transferred from the departments that have vehicles and equipment. Departmental transfers represent a pro rata share of all costs of vehicles and equipment. All replacement vehicles are purchased from this fund.

SPECIAL ASSESSMENT DISTRICTS

<u>CFD Landscape Maintenance District 2002-01 - 201:</u> The Community Facilities District No. 2002-01 was formed under the Mello-Roos Community Facilities Act of 1982 to provide financing for the City's Maintenance of landscaping facilities installed within the public right-of-way as part of the Bixby Old Ranch Town Center and country Club developments.

<u>CFD Heron Point – Refund 2015 - 206:</u> The Community Facilities District No. 2002-01 (Heron Pointe) was formed under the Mello-Roos Community Facilities Act of 1982, as amended, to provide financing for the construction and acquisition of certain public street improvements, water and sanitary sewer improvements, dry utility improvements, park and landscaping improvements which will serve the new construction in the Community Facility District.

<u>CFD Pacific Gateway – Refund 2016 - 207:</u> The Community Facilities District No. 2005-01 (Pacific Gateway Business Center) was formed under the Mello-Roos Community Facilities Act of 1982, as amended. Special Tax B will satisfy costs related to the maintenance of parks, parkways and open space within the District ("Landscape Maintenance).

<u>CFD Heron Pointe – 2015 Admin Exp - 208:</u> The Community Facilities District No. 2002-01 (Heron Pointe) was formed under the Mello-Roos Community Facilities Act of 1982, as amended, to provide financing for the construction and acquisition of certain public street improvements, water and sanitary sewer improvements, dry utility improvements, park and landscaping improvements which will serve the new construction in the Community Facility District.

DESCRIPTION OF FUNDS

<u>CFD Pacific Gateway – 2016 Land/Admin - 209:</u> The Community Facilities District No. 2005-01 (Pacific Gateway Business Center) was formed under the Mello-Roos Community Facilities Act of 1982, as amended. Special Tax B will satisfy costs related to the maintenance of parks, parkways and open space within the District ("Landscape Maintenance).

SUCCESSOR AGENCY

The City of Seal Beach Redevelopment Agency operates as a separate legal entity from the City of Seal Beach and the budget and annual work program are established by the City Council acting as the Agency Board of Directors. The Agency maintains four separate funds. It then transitioned to Successor Agency in 2012.

<u>Retirement Fund – Riverfront - 300:</u> The Riverfront Project Area Fund accounts for staff, operating costs and capital projects within the Riverfront Project Area.

Retirement Fund - Debt Service - 302: The Debt Service Fund accounts for the payments of long-term debt.

Retirement Obligation - 304: The Retirement Obligation Fund account for Recognized Obligation Payment Schedule (ROPS) items approved by the Department of Finance.

DESCRIPTION OF ACCOUNTS

Account Number	Account Name	Description
ramoon	, too and traine	2000.1.p.1101.
40001	Full-time Salaries	Employee salaries costs
40002	Over-time PT	Employee salaries costs
40002	Temporary Special Pay	Employee salaries costs
40003	Over-time	Employee salaries costs
40004	Part-time	Employee salaries costs
40005	Holiday Pay	Employee salaries costs
40006	Junior Lifeguard Salaries	Employee salaries costs
40007	Tuition Reimbursement	Employee benefits costs
40008	Auto Allowance	Employee benefits costs
40009	Cell Phone Allowance	Employee benefits costs
40010	Deferred Compensation - Cafeteria	Employee benefits costs
40011	Deferred Compensation	Employee benefits costs
40012	PERS Retirement	Employee benefits costs
40013	PARS Retirement	Employee benefits costs
40014	Medical Insurance	Employee benefits costs
40015	AFLAC Cafeteria	Employee benefits costs
40017	Medicare Insurance	Employee benefits costs
40018	Life and Disability	Employee benefits costs
40020	Uniform Allowance	Employee benefits costs
40021	Annual Education	Employee benefits costs
40022	Flexible Spending - Cafeteria	Employee benefits costs
40023	Cafeteria Taxable	Employee benefits costs
40026	Comptime Buy/Payout	Employee benefits costs
40027	Vacation Buy/Payout	Employee benefits costs
40032	Health and Wellness Program	Employee benefits costs
40033	Medical Waiver	Employee benefits costs
40100	Office Supplies	Office Supplies
40101	Council Discretionary - Dist. 1	Council Special Projects
40102	Council Discretionary - Dist. 2	Council Special Projects
40103	Council Discretionary - Dist. 3	Council Special Projects
40104	Council Discretionary - Dist. 4	Council Special Projects
40105	Council Discretionary - Dist. 5	Council Special Projects
40200	Public/Legal Notices	Legal notices, public hearings, ordinance
40201	Printing	Recreation Guide
40300	Memberships and Dues	Southern California Assoc. of Government, League California of Cities, Orange County Council of Governments, Orange County City Manager's Assoc., International City/County Mgmt. Assoc., CA. City Mgmt., Assoc., CA. Assoc. of Public Information Officials, League of CA Cities, Public Employers Labor Relations Association, Municipal Information System Association, American Society for Public Admin, 3CMA, MMASC
40400	Training and Meetings	Meetings and training include, but not limited to annual training Conferences, mileage, League of Cities City Manager and City Council, Orange County City Manager's Assoc., International City/County Management Association, California Association of Public Information Officials

DESCRIPTION OF ACCOUNTS

Account		
Number	Account Name	Description
40500	Office and Tech Resource	Office 365, CitiApp implementation, computer/laptop upgrade and replacement, cable room cleanup, IT equipment and peripherals, IT misc., network upgrade for new internet (1 PW and 4 CH switches), 7 server 2008 end life replacement, and VOIP phone system upgrade
40550	Bldg/Ground Materials	Landscape maintenance
40700	Equipment/Materials	EOC enhancements and maintenance, RACES radio equipment, CERT vehicle and trailer expenses and supplies, VIPS event, and miscellaneous
40701	Materials and Supplies-Jr. Lifeguard	Uniforms, certificates, office supplies, EZ ups, Banquet, Catalina pizza, Express, equipment, paddle boards, video production, and fins
40800	Special Departmental	Pop up City Hall, Potential mandates and miscellaneous events, MCA Direct annual services, training and education, publications, materials and supplies, election run-off, and Orange County Registrar
40801	Street Sweeping	Street sweeping and additional Main Street
40802	Special Exp Comm. Input Project	Sponsor concerts/permits
40804	Vehicle Leasing	Car Rental
40806	Special Dept-Jr. Lifeguard	Raging Waters, USLA membership, Catalina transportation, mobile, storage, banquet rentals, aquarium distance learning fee, and buses
40900	Promotional	4th July Fireworks JFTB Contribution
41000	Telephone	Telephone, T-1 line, and OC Elite
41009	Cable TV	NSBC TV
41010	Gas	Gas
41020	Electricity	Electricity
42000	Rental/Lease equip	De Lage Lease, C3 Solutions, equipment rental taxes, Pitney Bowes, and Holiday light - Dekra lite
43750	Water Service	Water service expense
44000	Contract Professional	Communication, Codification services, government transparency, Community Development Block consultant, Housing Element consultant, CEQA review, and record Management
44001	Special Expense - Ironwood	Westridge Commercial
44050	Overhead	Overhead charge transfer to General Fund
45000	Intergovernmental	Long Beach Animal Control, School Resource Officer, Local Agency Formation Commission (LAFCO), Long Beach Transit, Orange County Fire Authority (OCFA), Integrated Law and Justice Agency for Orange County (Brea), and OCTAP
45051	Housing Authority 20% Set Aside	Housing Authority
46000	West Comm	West Comm JPA
47000	Transfer Out - CIP	Transfer to Capital Fund for Projects
47002	Transfer Out - Operation	Transfer to cover Operations
47100	Special Tax Transfer	Transfer to cover Admin Costs
47600	Amortization	2000 Sewer System Certificates of Participation
47888	Debt Service	Principle
47999	Interest Expense	Interest
48010	Furniture and Fixtures	Furniture and fixtures

DESCRIPTION OF ACCOUNTS

Account		
Number	Account Name	Description
48075	Vehicle	Vehicles
49500	General Liability	Annual Insurance Premium
49501	Property Insurance Premium	Annual Insurance Premium, Crime Insurance Program
49600	Workers' Compensation	Annual Insurance Premium
49605	Construction - Capital Projects	Various Contractors for capital projects
49700	RWG - Monthly Retainer	RWG Monthly retainer
49710	RWG - Litigation Services	RWG Reimbursable costs and expenses
49721	DRL - General Prosecution	DRL General Prosecution
49777	RWG - Other Attorney Services	RWG Other Attorney Services such as PRA Requests
49778	RWG - Personnel Matters	RWG Personnel Matters
49782	LCW - Personnel Matters	LCW Personnel Matters

GLOSSARY OF TERMS

Accounting System – The total set of records and procedures that are used to record, classify, and report information on the financial status and operations of an entity.

Accrual Basis of Accounting- The method of accounting under which revenues are recorded when they are earned (whether or not cash is received at that time) and expenditures are recorded when goods and services are received (whether cash disbursements are made at that time or not).

Actual Prior Year – Actual amounts for the fiscal year preceding the current fiscal year that precedes the budget fiscal year.

Appropriation – An authorization made by the legislative body of a government that permits officials to incur obligations against and to make expenditures of governmental resources. Appropriations are usually made for fixed amounts and are typically granted for a one-year period.

Appropriation Resolution – The official enactment by the legislative body establishing the legal authority for officials to obligate and expend resources.

Assessed Value – The value placed on real and other property as a basis for levying taxes.

Assets – Property owned by a government that has monetary value.

Bond – A long-term promise to pay. It is a promise to repay a specified amount of money (the face amount of the bond) on a particular date (the maturity date). Bonds are primarily used to finance capital projects.

Budget – A plan of financial activity for a specified period of time (fiscal year) indicating all planned revenues and expenses for the budget period.

Budget Calendar - The schedule of key dates that a government follows in the preparation and adoption of the budget.

Budget Deficit – Amount by which the government's budget outlays exceed its budget receipts for a given period, usually a fiscal year.

Budget Document – The official written statement detailing the proposed budget as submitted by the City Manager and supporting staff to the legislative body.

Budget Message – A general discussion of the budget presented in writing as a part of or supplemental to the budget document. The budget message explains principal budget issues against the background of financial trends, and presents recommendations made by the city manager.

Capital Budget – A plan of capital expenditures and the means of financing them. The capital budget is usually enacted as part of the complete annual budget that includes both operation and capital outlays.

Debt Service – Payment of interest and repayment of principal to holders of a government's debt instruments.

Depreciation – (1) Expiration in the service life of capital assets attributable to wear and tear, deterioration, action of the physical elements, inadequacy or obsolescence. (2) That portion of the cost of a capital asset that is charged as an expense during a particular period.

Enterprise Fund Accounting – Accounting used for government operations that are financed and operated in a manner similar to business enterprises and for which preparation of an income statement is desirable. Enterprise Funds use the accrual basis of accounting.

Expenditure – The payment of cash on the transfer of property or services for the purpose of acquiring an asset, service or settling a loss. Expenditures include current operating expenses requiring the present or future use of net current assets, debt service and capital outlays intergovernmental grant entitlement and shared revenues.

Expense – Charges incurred (whether paid immediately or unpaid) for operations, maintenance, interest or other charges.

GLOSSARY OF TERMS

Fiscal Policy – A government's policies with respect to revenues, spending, and debt management as these relate to government services, programs and capital investment. Fiscal Policy provides an agreed-upon set of principles for the planning and programming of government budgets and their funding.

Fiscal Year - The City of Seal Beach operates on a fiscal year from July 1 through June 30.

Franchise Fee – A fee paid by public service utilities for use of public property in providing their services to the citizens of a community, including refuse and cable television

Full Time Equivalent (FTE) – Number of employee positions calculated on the basis that one FTE equates to a 40-hour workweek for twelve months. For example, two part-time positions working 20 hours for twelve months also equal one FTE.

Fund – An independent fiscal and accounting entity with a self-balancing set of accounts recording cash and/or other resources together with all related liabilities, obligations, reserves, and equities that are segregated for the purpose of carrying on specific activities or attaining certain objectives.

Fund Balance – The excess of an entity's assets over its liabilities. A negative fund balance is sometimes called a deficit.

General Fund – General operating fund of the City. It is used to account for all financial resources except those included in Special Revenue, Enterprise and/or Agency Funds.

Goal - A statement of broad direction, purpose or intent based on the needs of the community.

Grant – A contribution of assets (usually cash) by one governmental unit or other organization to another. Typically, these contributions are made to local governments from the state and federal governments. Grants are usually made for specified purposes.

Licenses, Permits, and Fees – Revenues collected by a governmental unit from individuals or business concerns for various rights or privileges granted by the government.

Maintenance – All materials or contract expenditures covering repair and upkeep of City buildings, machinery and equipment, systems, and land.

Materials and Supplies - Expendable materials and operating supplies necessary to conduct department activity.

Modified Accrual Basis – The basis of accounting under which expenditures other than accrued interest on general long-term debt are recorded at the time liabilities are incurred and revenues are recorded when received in cash except for material and/or available revenues, which should be accrued to reflect properly the taxes levied and revenue earned.

Operating Budget – The annual budget and process that provides a financial plan for the operation of government and the provision of core services for the year. Excluded from the operating budget are capital projects, which are determined by a separate, but interrelated process.

Operating Transfer – A transfer of revenues from one fund to another fund.

Primary Activities – A summary of what each department accomplishes during the fiscal year.

Program Purpose – The responsibilities of each department.

Public Hearing – The portions of open meetings held to present evidence that provides information on both sides of an issue.

Reserve – An account used to indicate that a portion of fund balance is legally restricted for a specific purpose, or is otherwise not available for appropriation and subsequent spending.

Resolution – An order of a legislative body requiring less formality than an ordinance or statute.

FY 2020-2021

GLOSSARY OF TERMS

Revenue – The term designates an increase to a fund's assets which: (1) does not increase a liability (e.g., proceeds from a loan); (2) does not represent a repayment of an expenditure already made; (3) does not represent a cancellation of certain liabilities; and (4) does not represent an increase in contributed capital.

Revenue Estimate – A formal estimate of how much revenue will be earned from a specific revenue source for some future period; typically, a future fiscal year.

User Fees – The payment of a charge or fee for direct receipt of a service by the party benefiting from the service.

						Fun	ds Alloca	tion	
			Adopted		General	Water T	idelands	Sewer	Other
DEPARTMENT	DIVISION	POSITION	FY 2020-21	Vacant	(001)	(017)	(034)	(043)	Various
CITY COUNCIL	_								
001-010	City Council	Council Member	5.00	_	4.50	0.25	_	0.25	-
Total City Cour	5.00	-	4.50	0.25	-	0.25	-		
	_								
CITY MANAGE									
001-011	City Manager	City Manager	1.00	-	0.65	0.15	-	0.15	0.05
001-011	City Manager	Assistant City Manager	1.00	-	0.33	0.15	0.02	0.15	0.35
001-014	City Manager	Management Analyst	2.00	1.00	1.10	0.25	0.20	0.25	0.20
001-011	City Manager	Executive Assistant	1.00	-	0.95	-	-	-	0.05
Total City Man	ager		5.00	1.00	3.03	0.55	0.22	0.55	0.65
CITY CLERK									
001-012	City Clerk/Election	City Clerk	1.00	_	0.80	0.10	_	0.10	_
001-012	City Clerk/Election	Deputy City Clerk	1.00	_	0.85	0.05	_	0.05	0.05
001-012	City Clerk/Election	Executive Assistant (Part-time)	0.75	_	0.71	-	_	-	0.03
Total City Cleri	•	Executive / teoletant (1 art time)	2.75		2.36	0.15		0.15	0.09
Total City Clen	Λ.		2.75	-	2.30	0.15	-	0.15	0.09
FINANCE									
001-017	Finance	Director of Finance/City Treasurer	1.00	-	0.70	0.15	-	0.15	-
001-017	Finance	Finance Manager	1.00	-	0.70	0.15	-	0.15	-
001-017	Finance	Accountant	1.00	-	0.60	0.20	-	0.20	-
001-017	Finance	Accounting Technician (A/P)	1.00	-	0.85	0.10	-	0.05	-
001-017	Finance	Accounting Technician (Payroll)	1.00	-	0.85	0.10	-	0.05	-
001-017	Finance	Accounting Technician (Utility)	1.00	-	0.20	0.55	-	0.25	-
001-017	Finance	Senior Account Technician	1.00	-	0.75	0.15	-	0.10	-
Total Finance I	Department		7.00	-	4.65	1.40	-	0.95	-
DOLLOF.									
POLICE	F00	Dalias Camanal	4.00		4.00				
001-021	EOC	Police Corporal	1.00	-	1.00	-	-	-	-
001-022	Field Services	Police Chief	1.00	-	1.00	-	-	-	-
001-022	Field Services	Police Commander	2.00	-	2.00	-	-	-	-
001-022	Field Services	Police Sergeant	7.00	-	7.00	-	-	-	-
001-022	Field Services	Police Corporal	3.00	-	3.00	-	-	-	-
001-022	Field Services	Police Officer	23.00	-	23.00	-	-	-	-
001-023	Support Services	Executive Assistant	1.00	1.00	1.00	-	-	-	-
001-023	Support Services	Accounting Technician	1.00	-	1.00	-	-	-	-
001-023	Support Services	Senior CSO	2.00	-	2.00	-	-	-	-
001-023	Support Services	CSO	1.00	-	1.00	-	-	-	-
001-023	Support Services	Management Analyst	1.00	-	1.00	-	-	-	-
001-023	Support Services	Records Supervisor	1.00	-	1.00	-	-	-	-
001-023	Support Services	Police Aide (Part-time)	0.75	-	0.75	-	-	-	-
001-023	Support Services	Crossing Guard (Part-time)	1.95	-	1.95	-	-	-	-
001-024	Detention Facility	Senior CSO	6.00	-	6.00	-	-	-	-
001-025	Parking Enforcement		2.00	-	2.00	-	-	-	-
001-025	Parking Enforcement	Lead CSO	1.00	-	1.00	-	-	-	-
001-025	Parking Enforcement	Police Aide (Part-time)	3.32	-	3.32	-	-	-	-
013-111	Field Services	Police Officer	1.00	-	-	-	-	-	1.00
Total Police De	epartment		60.02	1.00	59.02	-	-	-	1.00

						Fun	ds Alloca	tion	
			Adopted		General	Water 7	Γidelands	Sewer	Other
DEPARTMENT	DIVISION	POSITION	FY 2020-21	Vacant	(001)	(017)	(034)	(043)	Various
COMMUNITY D	DEVELOPMENT								
001-030	Planning	Director of Comm. Dev.	1.00	_	0.80	0.10	_	0.10	_
001-030	Planning	Senior Planner	1.00	_	1.00	-	_	-	_
001-030	Planning	Assistant Planner	1.00	_	1.00	_	_	_	_
001-031	Building & Safety	Building Official	1.00	1.00	1.00	_	_	_	_
001-031	Building & Safety	Building Inspector	1.00	1.00	1.00	_	_	_	_
001-031	Building & Safety	Code Enforcement Officer	1.00	-	0.80	0.10	_	0.10	_
001-031	Building & Safety	Senior Building Technician	1.00	_	1.00	-	_	-	_
	ity Development	Corner Banang Teermidan	7.00	2.00	6.60	0.20	_	0.20	_
rotar commun	nty Development		7.00	2.00	0.00	0.20		0.20	
PUBLIC WORK	(S								
001-042	Admin & Engineering	Director of Public Works	1.00	-	0.45	0.30	0.05	0.20	-
001-042	Admin & Engineering	Dep. Dir. of PW/City Engineer	1.00	-	0.70	0.10	0.10	0.10	-
001-042	Admin & Engineering	Associate Engineer	1.00	-	0.20	0.30	0.30	0.20	-
001-042	Admin & Engineering	Assistant Engineer	1.00	-	0.45	0.30	0.05	0.20	-
001-042	Admin & Engineering	Executive Assistant	1.00	1.00	0.75	0.10	0.05	0.10	-
001-042	Admin & Engineering	Management Analyst (Part-time)	-	-	-	-	-	-	-
001-042	Admin & Engineering	Intern (Part-time)	0.75	0.75	0.75	-	-	-	-
001-043	Public Works Yard	Executive Assistant	1.00	1.00	0.40	0.30	-	0.30	-
001-043	Public Works Yard	Maintenance Services Supervisor	-	-	-	-	-	-	-
001-044	Public Works Yard	Maintenance Services Supervisor	2.00	-	1.20	0.10	-	0.40	0.30
001-043	Public Works Yard	Electrician	1.00	_	0.30	0.35	0.05	0.30	-
001-044	Public Works Yard	Deputy Director of Public Works	1.00	-	0.20	0.20	0.10	0.50	-
001-044	Public Works Yard	Sr. Maintenance Worker	2.00	_	1.65	_	0.10	0.20	0.05
001-044	Public Works Yard	Maintenance Worker	1.00	1.00	0.40	_	_	0.50	0.10
001-044	Public Works Yard	Maintenance Aide (Part-time)	3.75	2.25	0.95	0.57	0.65	1.21	0.37
001-050	Public Works Yard	Fleet Maint. Program Manager	1.00	-	0.60	0.20	-	0.20	-
001-050	Public Works Yard	Mechanic	1.00	_	0.60	0.20	_	0.20	_
017-900	Field Operations	Water Services Supervisor	1.00	_	-	0.95	_	0.05	_
017-900	Field Operations	Sr. Water Operator	1.00	_	_	0.90	_	0.10	_
017-900	Field Operations	Sr. Maintenance Worker	1.00	_	0.10	-	0.60	0.20	0.10
017-900	Field Operations	Water Operator	4.00	_	-	3.60	-	0.40	-
017-900	Field Operations	Maintenance Worker	1.00	_	-	0.90	-	0.40	-
034-863	Beach Operations	Sr. Maintenance Worker	1.00	_	0.30	-	0.50	0.10	0.10
034-863	Beach Operations	Maintenance Worker (Part-time)	0.75	-	0.30	-	0.30	0.10	0.10
043-925	Field Operations	Sr. Maintenance Worker	2.00		0.11	_	0.13	1.80	0.00
043-925	Field Operations	Maintenance Worker (Part-time)	0.75	-	0.20		-	0.67	0.08
Total Public W	•	Mamoranee Worker (Fait time)	32.00	6.00	10.31	9.37	2.74	8.40	1.18
Total Labile W	OTRO		02.00	0.00	10.01	3.01	2.17	0.40	1.10
COMMUNITY S	SERVICES								
001-070	Recreation Admin	Recreation Manager	1.00	-	0.60	0.05	-	0.05	0.30
001-070	Recreation Admin	Community Services Coordinator	1.00	-	1.00	-	-	-	-
001-070	Recreation Admin	Rec Coordinator (Part-time)	1.00	-	1.00	-	-	-	-
001-071	Sports	Rec Coordinator (Part-time)	0.50	-	0.50	-	-	-	-
001-071	Sports	Rec Facility Leader (Part-time)	-	-	-	-	-	-	-
001-072		Rec Facility Leader (Part-time)	-	-	-	-	-	-	-
001-074	Tennis Center	Rec Facility Leader (Part-time)	-	-	-	-	-	-	-
001-074	Tennis Center	Rec Coordinator (Part-time)	1.50	-	1.50	-	-	-	-
001-074	Tennis Center	Recreation Specialist (Part-time)	1.88	-	1.88	-	-	-	-
Total Commun		, , ,	6.88	_	6.48	0.05	-	0.05	0.30
. J.a. Johnnan	, 00 1000		3.00		U.7U	5.00		5.55	5.55

						Fu	nds Alloca	tion	
			Adopted		General	Water	Tidelands	Sewer	Other
DEPARTMENT	DIVISION	POSITION	FY 2020-21	Vacant	(001)	(017)	(034)	(043)	Various
MARINE SAFE	TY								
001-073	Aquatics	Pool Guard (Part-time)	0.75	0.43	0.75	-	-	-	-
001-073	Aquatics	Swim Instructor (Part-time)	1.37	-	1.37	-	-	-	-
001-073	Aquatics	Aquatics Coordinator	0.47	-	0.47	-	-	-	-
001-073	Aquatics	Assistant Pool Manager	0.34	-	0.34	-	-	-	-
034-828	Tidelands	Marine Safety Chief	1.00	-	-	-	1.00	-	-
034-828	Tidelands	Marine Safety Lieutenant	1.00	-	-	-	1.00	-	-
034-828	Tidelands	Marine Safety Officer	2.00	-	-	-	2.00	-	-
034-828	Tidelands	Marine Safety Lifeguard (PT)	12.32	1.73	-	-	12.32	-	-
Total Marine S	afety		19.25	2.16	2.93	-	16.32	-	-
TOTAL ALL DE	PARTMENTS FULI	TIME EQUIVALENTS	144.90	12.16	99.88	11.97	19.28	10.55	3.22

^{*}Note: Total full-time equivalents exclude Council Members, Commissioners, and Reserve Officers.

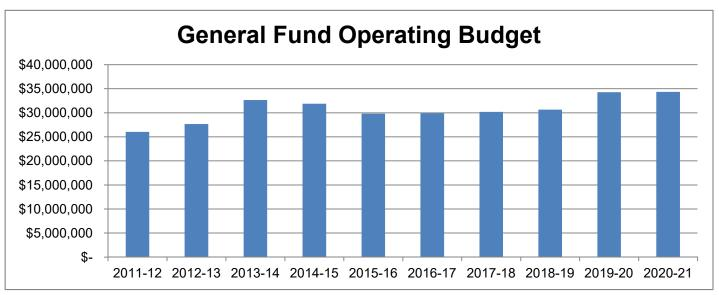
APPROPRIATIONS LIMIT

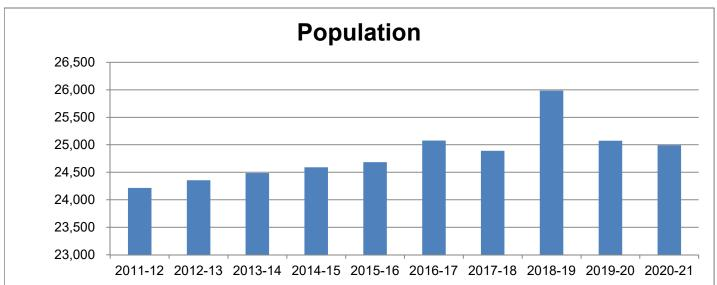
The voters of California approved Article XIII - B of the California State Constitution also known as Proposition 4, or the "Gann Initiative". The proposition restricts the total amount of appropriations allowed in any given fiscal year from the "proceeds of taxes". In 1980, the State Legislature added a section of the Government Code that required the governing body of each local jurisdiction to establish, by resolution, an appropriations limit for the following year. The appropriations limit for any fiscal year was equal to the previous year's limit, adjusted for population changes and the change in the U.S. Consumer Price Index or California per Capita Personal Income if smaller.

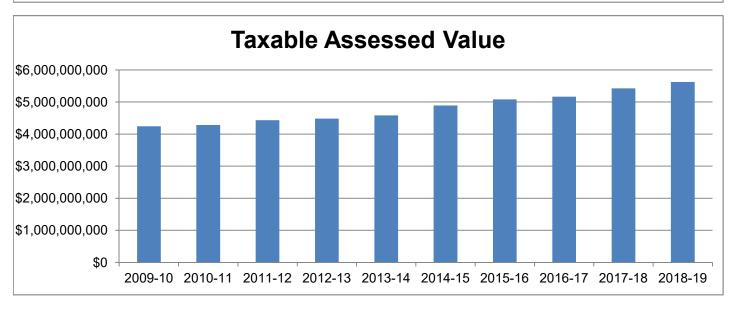
In June 1990, the voters modified the original Proposition 4 with the passage of Proposition 111 and its implementing legislation. Beginning with the 1990-91 Appropriations Limit, a City may choose annual adjustment factors. The adjustment factors include the growth in the California Per Capita Income or the growth within the County or the City. Under Proposition 4, if a city ends the fiscal year having more proceeds of taxes than the Limit allows, it must return the excess to the taxpayers within two years.

City of Seal Beach Schedule B Calculation of Appropriations Subject to Propositions XIIIB Limit For Fiscal Year Ended June 30, 2021

Limit for FY 19/20	\$ 31,209,347
2020/2021 per Capita Personal Income	1.0373
Product	32,373,456
2019/2020 Population Change (County)	 0.9958
Appropriations Limit FY 20/21	\$ 32,237,487
Appropriations Limit FY 20/21	32,237,487
Total FY 20/21 General Fund revenues subject to Appropriations Limit	 23,713,400
Unused Appropriations Limit	\$ 8,524,087







Fiscal Year	Population	_	eneral Fund erating Budget	General Fund Per Capita		*Total City Budget		al Budget r Capita
2011-12	24,215	\$	26,030,600	1.075	\$	60,662,300	\$	2,505
2012-13	24.354	Ψ	27,643,485	1,135	Ψ	62,090,223	Ψ	2,549
2013-14	24,487		32,652,000	1,333		63,462,440		2,592
2014-15	24,591		31,892,100	1,297		64,975,800		2,642
2015-16	24,684		29,831,800	1,209		74,030,000		2,999
2016-17	25,078		29,917,900	1,193		85,967,600		3,428
2017-18	24,890		30,184,900	1,213		87,641,500		3,521
2018-19	25,984		30,662,900	1,180		82,327,300		3,168
2019-20	25,073		34,270,200	1,367		69,102,300		2,756
2020-21	24,992		34,345,500	1,374		59,830,603		2,394

^{*} Includes Adopted Operating, Capital Improvement and Debt for all funds of the City.

Source (Population): State of California Department of Finance

ASSESSED VALUE - LAST TEN YEARS

Fiscal	Fiscal Year Secured		Unsecured	Taxable Assessed Value
2009	-10 \$	4,067,713,475 \$	173,507,894	\$ 4,241,221,369
2010	-11	4,114,053,573	167,978,268	4,282,031,841
2011	-12	4,219,133,372	215,211,254	4,434,344,626
2012	-13	4,304,310,243	176,246,398	4,480,556,641
2013	-14	4,408,299,607	172,172,784	4,580,472,391
2014	-15	4,706,609,532	184,449,987	4,891,059,519
2015	-16	4,794,299,125	287,392,225	5,081,691,350
2016	-17	4,978,010,106	189,618,406	5,167,628,512
2017	-18	5,233,421,188	194,765,328	5,428,186,516
2018	-19	5,475,549,249	150,370,464	5,625,919,713

SCHEDULE OF LONG TERM DEBT

The City of Seal Beach is not obligated in any manner for general obligation or special assessment bonded indebtedness. Pursuant to California Government Code Section 43605, total general obligation bonds outstanding cannot exceed 15 percent of total assessed valuation. At June 30, 2020, the City did not have any debt subject to the State Debt Limit.

Current General Fund debt obligations include capital leases for installation and replacement of various air conditioning, lighting (for City Buildings and street lighting) to reduce energy use or to make for a more efficient use of energy.

The City also issued \$6.3 million of Lease Revenue Bonds in January of 2009. The bond proceeds were used to construct a new state-of-the-art 12,000 square foot fire station located at 3131 North Gate Road.

Enterprise Funds' debt obligations consist of two loans from the Clean Water State Revolving Fund Control Board for construction of sewer capital improvement projects, 2011 Revenue Refunding Bonds which used to refund the 2000 Sewer Certificates of Participation and provide funds for additional sewer capital improvement projects, and a loan from the West Orange County Water Board used to relocate a portion of the City's waterline.

The following schedule outlines the City's total outstanding debt for the Fiscal Year 2020-21. The schedule reports the funding source to pay the debt, the original amounts of debt issued, the required payments for Fiscal Year 2020-21 and the estimated outstanding balance as of June 30, 2021.

	Original	Beginning Outstanding	R Fis	Ending Outstanding				
Name of Bond, Loan or Capital Lease	Amount of Issue	Balance 7/1/2020	Interest Payment	Principal Payment Total		•		Balance 6/30/2021
General Fund								
Municipal Finance Corporation Lease	\$ 1,546,931	\$ 457,033	\$ 14,891	\$ 76,920	\$ 91,811	\$ 380,113		
2009 Lease Revenue Bond - Fire Station	6,300,000	1,575,000	52,589	420,000	472,589	1,155,000		
Total General Fund	7,846,931	2,032,033	67,480	496,920	564,400	1,535,113		
Enterprise Funds								
State of CA Revolving Loan 10-838-550	2,644,015	1,731,068	45,008	124,772	169,780	1,606,296		
State of CA Revolving Loan 10-842-550	1,652,742	1,239,088	32,216	74,506	106,723	1,164,582		
2011 Revenue Refunding Bond - Sewer	3,310,000	1,940,000	91,080	175,000	266,080	1,765,000		
West Orange County Water Board Loan	894,928	693,571	16,234	89,493	105,727	604,078		
Total Enterprise Funds	8,501,685	5,603,727	7 184,538 463,772 648,310		648,310	5,139,955		
Total All City Funds Outstanding Debt	\$16,348,616	\$ 7,635,760	\$ 252,018	\$ 960,692	\$ 1,212,710	\$ 6,675,068		

ECONOMIC PROFILE

LOCATION

The City of Seal Beach, incorporated October 27, 1915, is located in the westernmost corner of Orange County, 23 miles south of Los Angeles, 369 miles south of San Francisco, and 90 miles north of San Diego. It is bordered by the cities of Long Beach, Los Alamitos, Garden Grove, Westminster, and Huntington Beach. A majority of the city's acreage is devoted to the Naval Weapons Station Seal Beach military base.

CLIMATE

Month	Jan	Feb	Mar	Apr	May	Jun	Jul	Aug	Sep	Oct	Nov	Dec	Year
Average high °F	68	67	69	72	74	77	82	84	82	77	72	67	75
Average low °F	46	48	51	53	58	61	65	65	63	58	51	46	56
Average precipitation inches	2.60	3.19	1.87	.60	.21	.07	.03	.03	.18	.63	1.00	1.95	1.03

Source: Weather Channel

POPULATION

Current population: 24,992 2010 Census: 24,706

Population Growth 2010-2019: 1.16%

Median Age: 57.7

Population per square mile: 2,116.57

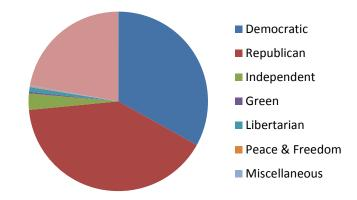
Source: US Census and DOF

POPULATION BY AGE

Persons 5 years and under	3.7%
Persons between 6-18 years	8.9%
Persons between 19-64 years	34.2%
Persons 65 years and over	53.2%

Source: US Census

VOTER REGISTRATION



Source: 2019 Orange County Progress Report

EDUCATION


Los Alamitos Unified School District:	(No. of Schools)
Elementary Schools	6
Junior High Schools	2
High Schools	1
Private Schools	0

EMPLOYMENT

Based on civilians over the age of 16 years

	Number	Percent of Total
Employed	10,005	95.7%
Unemployed	452	4.3%
Total Labor Force	10.457	100%

Source: US Census



TOP 25 SALES TAX PRODUCERS*

76

Bed Bath & Beyond California Pizza Kitchen

Chevron

Chevron and Auto Repair

Chick Fil A CVS Pharmacy Energy Tubulars

Hangout Home Goods In N Out Burgers

Kohl's Marshalls Mobil

Old Ranch Country Club Original Parts Group

Pavilions Petsmart Ralphs

Roger Dunn Golf Shop

Spaghettini

Sprouts Farmers Market

Target Ulta Beauty Walts Wharf *Alphabetical order

Source: Most recent data from HdL and State Board of Equalization

MAJOR INDUSTRIES

Agriculture, Forestry, Fishing, and Hunting	0.5%
Construction	3.9%
Manufacturing	10.3%
Wholesale Trade	3.8%
Retail Trade	6.6%
Transportation and Warehousing	5.0%
Information	2.5%
Finance, Insurance, Real Estate, and Leasing	10.2%
Professional, Scientific, Management, and	14.5%
Waste Management	
Education, Healthcare, and Social Assistance	26.7%
Arts, Entertainment, Recreation,	7.9%
Accommodation, and Food Services	
Other Services, except Public Administration	3.7%
Public Administration	4.3%
Source: US Census 2018 ACS 5-Year Estimate	



LAND USE

Category	Acres	Percentage
Open Space*	142.7	2.0%
Residential Low Density	353.7	5.0%
Residential Medium Density	505.4	7.0%
Residential High Density	166.4	2.3%
Park	65.4	0.9%
School	15.3	0.2%
Community Facility	61.8	0.9%
Commercial – Prof. Office	16.4	0.2%
Commercial – Service	49.3	0.7%
Commercial – General	93.4	1.3%
Open Space – Golf	156.8	2.2%
Industrial – Light	117.0	1.6%
Industrial – Oil Extraction	54.6	0.8%
Military**	5256.0	73.7%
Beach	80.3	1.1%
Total	7134.5	100.0%

^{*}Does include developed Wildlife Refuge

HOUSING UNITS DISTRIBUTION

	Units	Percentage
1-Unit, detached	4,758	34.5%
1-Unit, attached	2,578	18.8%
2 units	311	2.3%
3 to 4 units	824	6.0%
5 to 9 units	1,465	10.6%
10 to 19 units	2,650	19.2%
20 or more units	1,088	7.9%
Mobile Home	100	0.7%
Other	0	0.0%
Total Housing Units	13,774	100.0%
Occupied Units	12,500	90.8%
Vacant Units	1,274	9.2%
Persons per Unit:		
Owner Occupied	1.88	
Renter Occupied	2.11	

Source: US Census 2018 ACS 5-Year Estimate

HOUSEHOLDS

	Units	Percentage
Owner Occupied	9,504	76.0%
Renter Occupied	2,996	24.0%
Source: LIS Canque 2018 ACS	5-Vear Estimate	

INCOME

Median Household	\$67,917	
Income		
Income and Benefits		
Less than \$10,000	561	4.5%
\$10,000 to \$14,999	556	4.4%
\$15,000 to \$24,999	1,138	9.1%
\$25,000 to \$34,999	1,374	11.0%
\$35,000 to \$49,999	1,265	10.1%
\$50,000 to \$74,999	1,780	14.2%
\$75,000 to \$99,999	1,347	10.8%
\$100,000 to \$149,999	1,701	13.7%
\$150,000 to \$199,999	1,148	9.2%
\$200,000 or more	1,630	13.0%
0 110 0 0010 100 5 1/		

Source: US Census 2018 ACS 5-Year Estimate



^{**}Does include undeveloped Wildlife Refuge Source: Seal Beach General Plan 2003

ECONOMIC PROFILE

MAJOR RETAIL CENTERS

Old Town Seal Beach - 100-400 Main Street Old Ranch Town Center – 12320-12430 Seal Beach Seal Beach Center – 901-1101 Pacific Coast Highway Seal Beach Village - 13924 Seal Beach Blvd The Shops at Rossmoor - 12300 Seal Beach Blvd



HEALTHCARE

Long Beach Memorial 2801 Atlantic Avenue, Long Beach, CA 90806 Phone: (562) 933-2000

Los Alamitos Medical Center 3751 Katella Avenue, Los Alamitos, CA 90720 Phone: (562) 598-1311

CULTURE

Chamber of Commerce 201 8th Street, Suite 110, Seal Beach, CA 90740 Phone: (562) 799-0179



CITY BUDGET

The adopted City budget for all funds used for the Fiscal Year 2018-2019 is \$69,102,300. The General Fund portion of the budget is \$37,535,200. The approved budget is effective from July 1, 2019, through June 30, 2020.

C

CITY S	SERVICES				
Police	Services	044 -	·· (ECO)	E04 70	20
	Emergency Administration	911 0		594-72; 799-410	
Fire Se					
	Emergency OCFA		(714)	9 [.] 573-60	11 00
Marine	Safety				
	Emergency	911 o		431-35	
	Administration Junior Lifeguard			430-26 431-15	
Anima	Control Long Beach Animal Care Service	ne.	(562)	570-73	97
	Long Deach Animal Care Service	7 3	(302)	370-730	51
Anima	Shelter Seal Beach Animal Care Center		(562)	430-49	93
Pet Lic	ensing Long Beach Animal Care Service	es	(562)	570-73	87
Comm	unity Development				
	Building Permits			27 x13	
	Plan Check Code Enforcement			27 x13	
	Inspection			527 x13 527 x15	
Busine	ess License	(562)	431-25	527 x13	14
Utility I	Billing	(562)	431-25	527 x130	9
City Ma	anager	(562)	431-25	527 x13	19
City CI	erk	(562)	431-25	527 x130	04
Public	Works				
	Engineering			27 x13	
	Maintenance	(562)	431-25	527 x14	14
Comm	unity Services/Recreation				
	Adult Sports			27 x13	
	Aquatics	(562)	431-25	527 x13	39

Parking Permits

www.citationprocessingcenter.com/citizens/sealbeach/permits

(562) 431-2527 x1344

(562) 431-2527 x1339

(562) 431-2527 x1339

(562) 431-2527 x1344

(562) 431-2527 x1344

Senior Services

www.sealbeachca.gov/City-Services/Senior-Services

Classes and Programs

Instructor Information

Film Permits

Facility and Park Rentals

Recreation Guide Information

Senior Transportation Program www.sealbeachca.gov/City-Services/Transportation-Services

ECONOMIC PROFILE



TRANSPORTATION

Rail AMTRAK Stations Anaheim Regional Transportation Intermodal Center (714) 385-5100 Santa Ana Regional Transportation Center (714) 565-2690

Air

John Wayne Orange County Airport	(949) 252-5200
Long Beach Airport	(562) 570-2600
Los Angeles International Airport	(855) 463-5252

Bus

County of Orange's SNEMT Program	(714) 480-6450
or	(800) 510-2020
Long Beach Bus Transit	(562) 591-2301
OC Transportation Authority	(714) 636-7433

Highways

San Diego Freeway (I-405), San Gabriel River Freeway (I-605), Garden Grove Freeway (SR 22), and Pacific Coast Highway (SR 1)

Taxi

Water

Long Beach Harbor/Port of Los Angeles (9.4 miles)



UTILITIES

Electricity	
Southern California Edison	(800) 655-4555
Natural Gas	
Southern California Gas Company	(800) 427-2000
Telephone	
Verizon	(800) 483-4000
Cable	
Time Warner	(888) 892-2253
Water	
City of Seal Beach Water Services	(562) 431-2527
	x1309
Trash	



OTHER OFFICES/CONTACTS

Seal Beach Chamber of Commerce	(562) 799-0179
Seal Beach National Wildlife Refuge	(562) 598-1024
Los Alamitos Unified School District	(562) 799-4700
Orange County Department of Education	(717) 966-4000
Orange County Association of Realtors	(949) 722-2300
Leisure World	(562) 431-6586
Old Ranch Country Club	(562) 596-4611



CITY OF SEAL BEACH California



2020 - 2021 COST RECOVERY SCHEDULE (June 22, 2020)

Available on-line – www.sealbeachca.gov

TABLE OF CONTENTS

2020/2021 COST RECOVERY - SCHEDULE

SECTION 1.	ADMINISTRATIVE	7
Α.	Documents	
B.	Returned Items	
C.	Infraction/Administrative Penalties	
SECTION 2.	BUILDING	9
A.	Duplication	
B.	Permit Issuance	
C.	Building Permits	
D.	Construction Excise Tax	
E.	Environmental Reserve Tax	
F.	Non-Subdivision Park & Recreation	
G.	Recycling and Diversion of Construction and Demolitic Waste Program	n
SECTION 3.	PLANNING 1	ß
A.	Filing	
В.	Environmental Program Costs/Deposits	
C.	Transportation Facilities & Programs Development	
D.	Transportation Facilities & Programs Development	
Δ.	Application	
E.	Main Street Specific Plan Zone In-lieu Parking	
┺.	main chock opeding than Zene in hear anding	
SECTION 4.	POLICE	21
A.	Alarm System Application	
B.	Animal Control	
C.	Beach Parking Services	
D.	Citation Sign-off	
E.	Repo Sign Off	
F.	Fingerprint Cards	
G.	Parking Stickers	
H.	Oversize Vehicle Parking	
1.	Passport	
J.	Photographs	
K	Traffic Collision Reports	
Ĺ.	Vehicle Storage	
<u>-</u> . М.	Parking Violations	
N.	Parking Violation Cite Sign-off/Cite Correction	
O.	Firearm Safe Keeping Storage	
P.	Booking	
Q.	Day Witness	
R.	Detention Center Services	
• • •	-	

SECTION 1. ADMINISTRATIVE

A. Documents

The following charges are established to reimburse the City for costs relative to filling public requests for copies of non-confidential records, codes, brochures, booklets, and patent materials not marked for general distribution. Most documents listed are available on the City's website: www.sealbeachca.gov

1.	Copy Charge	
	a. 8 ½ x 11	\$0.25 per page
	b. 8 ½ x 14 and 11 x 17	\$0.50 per page
	c. Color copies	\$0.50 per page
2.	Preparation of Electronic Media	\$8 per USB
3.	Preparation of Custom Reports	Actual Hourly Cost
4.	Municipal Code (City Charter and Titles 1-12) Actua	al Cost (provided by
ve	ndor)	
5.	Master Plans, Budget, Reports, etc	Actual Cost
	Master Plans, Budget, Reports, etc Economic Interest Disclosure and Campaign Statem	
	• • • • • • • • • • • • • • • • • • • •	ents (GC §81008)
	Economic Interest Disclosure and Campaign Statem	ents (GC §81008) \$0.10 per page
6.	Economic Interest Disclosure and Campaign Statem	ents (GC §81008) \$0.10 per page \$25
6.	Economic Interest Disclosure and Campaign Statem Candidates Filing Fee (non-refundable) EC §10228.	ents (GC §81008) \$0.10 per page \$25 EC§9202(b) \$200
6.7.	Economic Interest Disclosure and Campaign Statem Candidates Filing Fee (non-refundable) EC §10228. a. Notice of Intent to Circulate Petition (refundable).	ents (GC §81008) \$0.10 per page \$25 EC§9202(b) \$200 \$8

POSTAGE: All mail requests shall have the cost of postage added to the charges set forth.

B. Returned Items

Any person issuing a bank draft, note, check, or electronic form of payment that is returned by a financial institution due to insufficient funds, a closed account, or is otherwise dishonored, shall be charged the sum of \$25 for processing each such financial instrument. Any subsequent returned item(s) by the same payer will be charged \$35. Said amount shall be included in the total sum of all bills and charges, otherwise due and owing to the City. Payment for any returned item must be received in the form of cash or Cashier's Check.

C. Infraction/Administrative Penalties

1.				
	a. First Offense	\$500		
	b. Second Offense	\$750		
	c. Third Offense	\$1,000		
2.	Administrative Penalty – in a 12 month time period			
	a. First Offense	\$100		
	b. Second Offense	\$200		
	c. Third Offense	\$500		
3.	Administrative Hearing Deposit	\$1,500		

SECTION 2. BUILDING

A. Duplication - Approved Pla	ans
-------------------------------	-----

1.	Sheets up to 8 ½" x 11"	\$0.25 per page
2.	Sheets larger than 8 ½" x 11" and 11 x 17	\$0.50 per page
3.	Large Format Sheet (24 x 36)	
	a. First sheet	\$5
	b. Additional sheets	\$2 per sheet
	c. Color sheets	\$8 per sheet
		·

B. Permit Issuance \$45

C. Building Permits

1. Project valuations determined by most recent published International Code Council (ICC) Building Valuation Table or by Contractors signed contract, at the discretion of the Building Official. Building Permit fees based on valuation shall be collected according to the following schedule:

TABLE A

Total Valuation	Cost
\$500 or less	10% of the permit valuation
	\$92.15 for the first \$500 plus \$3.40 for each additional \$100
φ300.01 to φ2,000	or fraction hereof, up to and including \$2,000
\$2,000.01 to	\$146.46 for the first \$2,000 plus \$16.17 for each additional
\$25,000	\$1,000 or fraction hereof, up to and including \$25,000
\$25,000.01 to	\$518.17 for the first \$25,000 plus \$11.26 for each additional
\$50,000	\$1,000 or fraction thereof, up to and including \$50,000
\$50,000.01 to	\$799.61 for the first \$50,000 plus \$7.80 for each additional
\$100,000	\$1,000 or fraction thereof, up to and including \$100,000
1 411111111111111111111111111111111111	\$1,189.83 for the first \$100,000 plus \$6.24 for each
\$500,000	additional \$1,000 or fraction thereof, up to and including
Ψ300,000	\$500,000
	\$3,687.17 for the first \$500,000 plus \$5.30 for each
\$1,000,000	additional \$1,000 or fraction thereof, up to and including
ψ1,000,000	\$1,000,000
	\$6,332.84 for the first \$1,000,000 plus \$4.07 for each
up	additional \$1,000 or fraction thereof

- 2. Geographic Information System (GIS) Update Surcharge of \$.0015 x value of building levied with building permit.
- 3. General Plan Revision Deposit Surcharge of 0.20% of construction valuation.
- 4. Technical Training deposit Surcharge of \$1.50 on all permits.
- 5. Automation Deposit Surcharge of \$10 on all permits with valuation of more than \$10.000.
- 6. Plan Archival Deposit (Records Management) Surcharge of 2.0% of building permit.

7.		ding Standards Administration mit Valuation
8.	Stro a) b)	Residential, 1-3 stories
9.		cellaneous Valuation Pool 1) Swimming Pool\$3,121.30 + \$14.04 per sq. ft. + \$572.05 for heater
		2) Spa\$1,456.13 + \$12.01 per sq. ft. + \$572.05 for heater
	b)	Patio 1) Open\$11.71 per sq. ft.
	c) d)	2) Screened \$23.41 per sq. ft. Fences & Block Walls \$23.41 per linear ft. Signs
	e)	1) Free Standing
	6)	1) Composition & Gravel
10.		Check Valuation exceeds \$1,000 and a plan is required
	b)	Mechanical, Electrical, or Plumbing when a plan or other data is required to be submitted for such work
	c)	Expedited Plan Check
of th	d) ie bui	Plan check for State accessibility code compliance: Additional 5.0% ilding permit cost.
the	e)	Plan check for State energy code compliance: Additional 5.0% of

EXCEPTION: The expedited plan check charge shall be waived by the Building Official in the case of reconstruction due to a disaster-related occurrence.

the building permit cost.

1	1	. Misce	llaneous
---	---	---------	----------

12.

cellar	leous
a.	Swimming PoolTable A, Based on Valuation
b.	SpaTable A, Based on Valuation
ν.	opa
C.	PatioTable A, Based on Valuation
d.	Fences and Block WallsTable A, Based on Valuation
e.	SignTable A, Based on Valuation
	Digit
f.	RoofingTable A, Based on Valuation
g.	Sandblasting \$0.06 per sq. ft. of wall face surface
ĥ.	Tent – Up to 1,000 sq. ft\$42.31
• • • • • • • • • • • • • • • • • • • •	
_	Each additional 1,000 sq. ft. or fraction thereof\$14.21
I.	Renewal of Expired Permits $-\frac{1}{2}$ the total amount for a new permit
	for such work, provided no changes have been made or will be
	made in the original plans and specifications for such work; and
	provided that such suspension or abandonment has not exceeded
	one full year, in which case a full charge shall be required.
j.	Temporary Certificate of Occupancy\$70.52
-	
k.	Demolition Permit - Table A, Contract price for demolition work
l.	Moving Permit - Table A, Valuation based on contract price
	(Special investigative Cost required)
m	t i t
m.	Contractor Business License\$219
n.	Deputy Inspector Contractor Business License\$66
	(Note: each Business License is subject to an additional State-mandated
	charge of \$4 which must be collected by the City.)
Ο.	Building permits for the following items are issued based on a flat
٥.	• • • • • • • • • • • • • • • • • • • •
	permit charge of \$28.21plus the issuance fee when the permit is
	obtained by a State licensed contractor, licensed to do the type of
	work:
	Water Heater Replacements (same location)
	2) Retrofit Windows
	3) Sola-Tube Installations
	,
0	aial Camiana
	cial Services
a.	Charged for a special inspection by a City Building Inspector
	Affected Floor Area
	0-2,500 sq. ft\$212
	2,501-5,000 sq. ft\$425
	5,001-7,500 sq. ft\$641
	7,501-10,000 sq. ft\$854
	Each additional 10,000 sq. ft. or fraction thereof\$222
b.	Non-Business Hour Inspections – requested by a permittee
-	Non-Dusiness flour mapecuons — reducated by a permittee
_	\$100 per hour plus all other charges (minimum 1 hour)
C.	\$100 per hour plus all other charges (minimum 1 hour) Excessive Inspections – for inspections determined by the Building
C.	\$100 per hour plus all other charges (minimum 1 hour) Excessive Inspections – for inspections determined by the Building
C.	\$100 per hour plus all other charges (minimum 1 hour) Excessive Inspections – for inspections determined by the Building Official to be excessive and beyond at least 1 re-inspection of an
C.	\$100 per hour plus all other charges (minimum 1 hour) Excessive Inspections – for inspections determined by the Building Official to be excessive and beyond at least 1 re-inspection of an item of work caused by faulty workmanship or work not ready for
C.	
C.	\$100 per hour plus all other charges (minimum 1 hour) Excessive Inspections – for inspections determined by the Building Official to be excessive and beyond at least 1 re-inspection of an item of work caused by faulty workmanship or work not ready for
	\$100 per hour plus all other charges (minimum 1 hour) Excessive Inspections – for inspections determined by the Building Official to be excessive and beyond at least 1 re-inspection of an item of work caused by faulty workmanship or work not ready for inspection at time of request\$100 per hour per inspection (minimum 1 hour)
c. d.	
	\$100 per hour plus all other charges (minimum 1 hour) Excessive Inspections – for inspections determined by the Building Official to be excessive and beyond at least 1 re-inspection of an item of work caused by faulty workmanship or work not ready for inspection at time of request\$100 per hour per inspection (minimum 1 hour)

	e.	Inspection for any change of occupancy classification, use type (as indicated in California Building Code) or certification of compliance with Building Codes and ordinances not otherwise provided for above\$112 per inspection
	f.	Inspections for which no charge is specifically indicated
	g.	Plan review of soils and geotechnical reports (in-house)\$443 i. Third Party Geotechnical reviewActual Cost + Admin Charge
	h.	Building Code Appeal\$1,530 deposit + Admin Charge
13.		ctrical Code
	a.	Electrical Services
		1) Each service switch 300 volts or less\$0.02/amp.
		2) Each service switch 301 to 600 volts\$0.05/amp.
		3) Each service switch over 600 volts\$0.09/amp.
	b.	Electrical Systems in new structures or building additions – the following charges shall apply to electrical systems contained within
		or on any new structure, including new additions to existing
		structures
		1) \$0.0069 per sq. ft.
		a) Warehouse – that part which is over 5,000 sq. ft.
		b) Storage garages where no repair work is done
		c) Aircraft hangers where no repair work is done
		2) \$0.016 per sq. ft.
		a) Residential accessory buildings attached or detached
		such as garages, carports, sheds, etc.
		b) Garages and carports for motels, hotels, and commercial parking
		c) Warehouses up to and including 5,000 sq. ft.
		d) All other occupancies not listed area that is over 5,000 sq. ft.
		3) \$0.031 per sq. ft. – for all other occupancies not listed up to and including 5,000 sq. ft.
		4) \$0.0032 per sq. ft. – for temporary wiring during construction
	C.	Temporary Service
	٠.	1) Temporary for construction service, including poles or
		pedestals \$19 each
		2) Approval for temporary use of permanent service equipment
		prior to completion of structure or final inspection \$19 each
		3) Additional supporting poles
		4) Service for decorative lighting, seasonal sales lot, etc.\$10 each
	d.	Miscellaneous
		1) Area lighting standards up to and including 10 on a site\$6 each
		Over 10 on a site\$2.79 each
		2) Private residential swimming pools, including supply wiring,
		lights, motors, and bonding\$38 each
		3) Commercial swimming pools\$74
		4) Inspection for reinstallation of idle meter (removed by utility
		company)\$14.21 each

	5)	Residential charge	Photo	Voltaic	Installation	no
	6)	Commercial	Photo V	oltaic Ins	tallation:	
	,	Up to 50 kW				\$1,106
		51kW to 250	kW	\$1,10	6 plus \$7.59 for each	kW over 50
					plus \$5.42 for each k	W over 250
e.		ninated Signs				
					e.	
					q. ft	
		•			sq. ft	
) sq. ft	
					00 sq. ft 00 sq. ft	
					\$0.1	
f.	Ove	erhead Line Co	onstructi	on – pole	s and anchors	\$5.42 each
g.		rnate Cost Sc		у роло		~ • • • • • • • • • • • • • • • • • • •
J	1)	Alterations,	additio	ns, and	new construction	where no
	-	structural wo	rk is be	ing done	or where it is impraction	cal to use a
					its as follows \$4.2	
	2)				thereof where curren	
	٥)				charç	
	3)	For each 5 II	ignting t	ixtures or	fraction thereof wher	e current is
	4)				ype plug mold etc.) –	•
	4)					
	5)				\$4.2	
	6)				\$4.2	
	7)	•			\$4.2	
	8)	Bathroom Ex	khaust F	an	\$4.2	5 each unit
h.		ver Apparatus				
					r (HP), kilowatts (kW),	
				arge for o	<u>each</u> motor, transforr	ner, and/or
		liance shall be				#4.00
		1 unit				
					······································	
					ts	

NOTE: For equipment or appliances having more than one motor or heater, the sum of the combined ratings may be used to compute the charget. These charges include all switches, circuit breakers, contractors, relays, and other directly related control equipment.

i. Other Inspections and Charges

1)	Inspections outside of normal business hours Section 2.C.9
2)	Re-inspection Section 2.C.9
3)	Additional Plan Check Review Section 2.C.9
4)	Miscellaneous apparatus, conduits, and conductors for electrical apparatus, conduits, and conductors for which a permit is required, but for which no charge is herein set forth
	ሰ42 02

14. Plumbing Code a.

14.	Plun	nbing	y Code
	a.	Misc	cellaneous Services
		1)	Plumbing fixture or trap or set of fixtures on one trap (including
			water, drainage piping, and back flow protection) \$7.59 each
		2)	Building sewer and trailer park sewer\$16.27 each
		3)	Rainwater system – per drain (inside building) \$7.59 each
		4)	Cesspool (where permitted)\$28.21 each
		5)	Private sewage disposal system\$44.48 each
		6)	Water heater and/or vent\$7.59 each
		7)	Gas piping system of 1 to 5 outlets\$5.42 each
		8)	Additional gas piping system per outlet\$1.38 each
		9)	Industrial waste pre-treatment interceptor, including its trap
			and vent, except kitchen type grease interceptors functioning
			as fixture traps\$7.59 each
		10)	Water piping and/or water treating equipment – installation,
			alteration, or repair\$7.59 each
		11)	Main Water Line\$84.02 each
		12)	Drain, vent, or piping (new) \$7.59 each
		13)	Drainage, vent repair, or alteration of piping \$7.59 each
		14)	Lawn sprinkler system or any one meter including back flow
		•	protection devices\$7.59 each
		15)	Atmospheric type not included in Item 12
		•	a) 1 to 5
			b) 6 or more\$1.08 each
		16)	Back flow protective devices other than atmospheric type
		,	vacuum breakers
			a) 2 inch diameter or less\$7.59 each
			b) Over 2 inch diameter\$16.27 each
		17)	Gray water system\$44.48 each
		18)	Reclaimed water system initial installation and testing
			\$33.63 per hour
		19)	Reclaimed water system annual cross-connection testing
			(excluding initial test)\$33.63 per hour
	b.	Othe	er Inspections
		1)	Outside of normal business hours Section 2.C.13
		2)	Re-inspection Section 2.C.13
		3)	Additional plan review Section 2.C.13
	C.	Sew	ver connection permitup to \$28.21
15.	Mec		cal Code Costs
	a.	Misc	cellaneous Services
		1)	Forced air or gravity-type furnace or burner, including ducts
			·
			To and including 100,000 BTU/H\$14.77
			·
		2)	_
			heater – each installation or relocation\$14.77
	a.		- · · · · · · · · · · · · · · · · · · ·
	a.		Forced air or gravity-type furnace or burner, including ducts
		,	and vents attached to such appliance – each installation or relocation:
			Over 100,000 BTU/H\$18.12
		2)	Floor furnace, including wall heater, or floor-mounted unit
			heater – each installation or relocation\$14.77

	3) 4)	Suspended heater, recessed wall heater or floor mounted unit heater – each installation, relocation, or replacement \$14.77 Appliance vent installed and not included in an appliance
:	5)	permit – each installation, relocation, or replacement\$7.25 Heating appliance, refrigeration unit, cooling unit, absorption unit – each repair, alteration, or addition to and including
1	6)	100,000 BTU/H
	7)	installation or relocation
	8)	Boiler or compressor over 15 horsepower to and including 30 horsepower or each absorption system over 500,000 BTU/H to and including 1,000,000 BTU/H – each installation or relocation\$37.07
	9)	Boiler or compressor over 30 horsepower to and including 50 horsepower or each absorption over 1,000,000 BTU/H to and including 1,750,000 BTU/H – each installation or relocation \$55.19
	10)	
	11)	Air-handling unit to and including 10,000 cubic feet per minute, including ducts attached thereto
	liance	ge shall not apply to an air-handling unit that is a portion of a factory e, cooling unit, evaporative cooler, or absorption unit for which a permit is this Resolution.
	12)	Registers\$10.59 each
		Air handling unit over 10,000 CFM \$18.01 each
	14)	· · · · · · · · · · · · · · · · · · ·
	15)	Ventilation system which is not a portion of any heating or air conditioning system authorized by a permit \$10.59 each
	16)	Ventilation fan connected to a single duct
		Installation or relocation of each domestic type incinerator \$18.12 each
	18)	Installation of each hood that is served by mechanical exhaust, including ducts for such hood
	19)	
	20)	
	,	Mechanical Code, but not classified in other appliance
		categories or for which no other charge is listed in this Code

12 of the California Plumbing Code is applicable

21) Duct extensions, other than those attached\$5.54 each 22) Permits for fuel-gas piping shall be as follows when Chapter

	a)	Gas piping system of 1 to 4 outlets	\$6.13 each
	b)	Gas-piping system of 5 or more outlets	
		\$6.13 each plus \$1 pe	er outlet over 4
Oth	er Ins	spections	
1)	Afte	r normal hour inspection	Section 2.C.9
2)	Re-	inspection	Section 2.C.9
3)	Add	litional Plan Reviews	Section 2.C.9

16. Refunds

b.

If construction has not commenced, a refund of 80% of the permit will be returned when permits are cancelled at the request of the permitee. No permit fees will be refunded for any permit that has expired. No refund will be made of the plan check fees when the plan check service has been performed. A refund of 80% of the plan check fee will be returned if the plan check service has not been performed.

D. Construction Excise Tax

1. Rates

a.	Residential Units – Type	
	Single Family	\$75
	Duplex	\$65 each
	Apartment	
	Bachelor	\$50 each
	Mobile Home Space	\$45 each
b.	Commercial	\$0.01 per sq. ft.
C.	Industrial	\$0.01 per sq. ft.

Delinquency Charge 25% of tax plus interest (at prime lending rate per month) 2.

E. Environmental Reserve Tax – For new residential living unit construction

- Conforming unit first 3 floors......\$1.51 per sq. ft. 1.
- Non-conforming unit first 3 floors\$3.51 per sq. ft. 2.
- Delinquency Charge 25% of tax plus interest (at prime lending rate per month) 3.

F. Non-Subdivision Park and Recreation

- Single Family Dwelling A charge of \$10,000 is imposed upon the construction and occupancy of each single-family dwelling, which results in a net increase to the City's housing stock. Said fee is imposed to offset impacts to the City's existing park and recreation facilities caused by the additional single-family dwelling.
- 2. Other Residential uses – A charge of \$5,000 is imposed upon the construction and occupancy of each residential dwelling unit, other than a single-family dwelling, which results in a net increase in the City's housing stock. Said fee is imposed to offset impacts to the City's existing park and recreation facilities caused by the additional dwelling unit.

Rec	yclin	ng and Diversion of Constr	uction and Demolit	tion Waste Program
1.	Adn	ninistrative charge	\$0.05 sq. 1	ft. of Covered Project
2.	Dep	osit	\$1 sq. f	ft. of Covered Project
			·	•
	a.	Residential re-roof permits	(only) deposit	\$500
	b.	Residential re-roof permits		\$45
	(Wa : 1. 2.	(Waste Manager 1. Adn 2. Dep 3. Res a.	 (Waste Management Plan) 1. Administrative charge	 Administrative charge\$0.05 sq. f Deposit\$1 sq. f

SECTION 3. PLANNING

The following charges are charged to individuals submitting the described requests to the Community Development Department. Payment in full is required before issuance of necessary Grading, Building, Plumbing, Electrical, Mechanical, or any other appropriate permit.

٩.	Filing Fees	
	1. Conditional Use Permit	\$1,550
	2. Variance	\$1,550
	3. Zone Change	\$3,500
	4. Zone Code Amendment	\$3,500
	5. General Plan Amendment	\$3,500
	6. Planned Unit Development	\$3,082
	7. Minor Use Permit	
	8. Historic Preservation Designation	\$578
	9. Minor Site Plan Review	
	10. Major Site Plan Review	
	11. Radius Map Processing	. ,
	a500 ['] . Radius	\$221
	b300' Radius	•
	c100' Radius	
	12. Massage Establishment Operator Background Check	•
	a. Background Check Renewal (Biennial)	
	13. Concept Approval (Coastal)	
	14. Specific Plan	
	15. Appeal - Non-Public Hearing Matters	
	16. Appeal - Public Hearing	
	17. Pre-Application Conference	
	18. Property Profile	
	19. Planning Commission Interpretation	
	20. Sober Living Investigation Cost	
	21. Temporary Banner Permit	
	a. plus \$5 if a second banner is used during same period	
	22. Tentative/Final Parcel Map	
	23. Tentative/Final Tract Map	
	24. Special Events: (Other than City sponsored/co-sponsored e	
	1 event per 90 day period	,
	Resident	\$180
	Non-Resident	\$340
	a. Note: In compliance with City Council Resolution	
	resident homeowner associations or resident	
	associations who provide proof of 501 (c)(3) shall p	•
	above referenced charge.	, ,
	25. Sign Application	¢77
	26. Planned Sign Program	
	28. Maps (Zoning, General Plan Land Use)	o.uu per sneet

В.	Env i	ironmental Fees/Deposits Minor Environmental Assessment (Categorical Exemption)
	2. 3. 4.	Major Environmental Assessment (Initial Study)
C.		nsportation Facilities and Programs Development Traffic Impact Fees)
	1.	Shopping Center (up to 175,000 sq. ft.)\$12.24 per sq. ft. of gross leasable area
	2.	Shopping Center (over 175,000 sq. ft.)
	3. 4. 5. 6. 7. 8. 9.	S3.79 per sq. ft. of gross leasable area General Office Building
D.	Trar	Shopping Center (up to 175,000 sq. ft.)
		\$1.82 per sq. ft. of gross leasable area
	2.	Shopping Center (over 175,000 sq. ft.)
	3. 4. 5. 6. 7. 8. 9.	General Office Building\$0.59 per sq. ft. of gross leasable area Quality Restaurant\$1.40 per sq. ft. of gross floor area Hotel\$122.40 per room or suite Single Family Detached Housing\$218.20 per dwelling unit Multi Family Attached Housing (Apartment)\$143.06 per dwelling unit Multi Family Attached Housing (Condominium). \$119.45 per dwelling unit City Park\$711.37 per acre Other Land Use Types\$216.78 per PM peak hour trip generated

E. Main Street Specific Plan Zone In-lieu Parking Fees

The following per space in-lieu parking fee is hereby established for uses on commercially zoned parcels located within the Main Street Specific Plan Zone.

- 1. \$3,500 feet per deficient space for all such uses established on or after September 1, 1996. Such fee shall be calculated by multiplying the number of parking spaces required, for the use that is not provided either on-site or within 300 feet of the parcel on which the use is situated, by \$3.500.
- 2. An annual fee of \$100 per deficient space for all such uses established prior to September 1, 1996 which are currently operating under an existing land-use entitlement wherein, as a condition of approval, the applicant agreed to participate in the City's in-lieu parking program, except for those uses governed by Section 3 hereinafter. Such annual fee shall be calculated by multiplying the number of parking spaces required, for the use that is not provided either on-site or within 300 feet of the parcel on which the use is situated, by \$100.
- For all such uses established prior to September 1, 1996 pursuant to a
 development agreement wherein the applicant agreed to participate in
 the City's in-lieu parking program, the fee per deficient space shall be
 specified in the applicable development agreement for the subject
 property.

SECTION 4. POLICE

Α.	Alar	rm System Application		
		e following will be charged for alarm system applications (July 1 st - J	une 30 th):	
	1.			
	2.	Indirect Alarm – Resident Permit		
	3.	False Alarm – penalties will be assessed in the event of the follow		
	J.	1 st and 2 nd false alarms callsNo	ilig. Charge	
		3 rd false alarm call	Charge 6124	
		4 th false alarm call		
		5 th false alarm call	\$289	
		6 or more false alarm calls\$40	b each	
		(This program is coordinated through a third-party administrator)		
В.		Animal Control		
	1.	Animal licenses pursuant to Municipal Code § 7.05.040.A.		
	• •	a. Dogunaltered \$103; alter	red \$31	
		b. Senior Citizen Discount (65 or older) 48% (rounded to neares		
	2.	Impound of small animals (cats, dogs, etc.): Seal Beach Animal		
	۷.	Center	ai Ouio	
		a. Impound	\$33	
		b. Daily Care and Feed\$11		
	3.	Quarantine of small animals	pei day	
	J .	-•	ውር ጋ	
		a. Impound	ఫ0∠	
	4	b. Daily Care and Feed\$16		
	4.	Quarantine on owner's property \$33 per i	ncident	
	5.	Veterinary Services		
		a. Rabies VaccinationActu		
		b. Relative Value unitActu		
		c. Other procedures (x-ray, lab, etc.)Actu		
		d. Medical or surgical careActu		
		e. Euthanasia (request by owner)\$31 plus Actu	al Cost	
	6.	Dog Park		
		a. Non-resident use – annual – altered dog		
		b. Non-resident use – annual – unaltered dog		
		c. Failure to lock gate		
		d. Exceeding 3 dog limit in park – per additional dog	\$33	
		e. Attack/bite or attempt on any person or dog	\$41	
		f. Vicious animal by definition	\$62	
		g. A quarantined animal		
		h. Failure to remove feces	\$41	
	7.	Non-domestic Animal		
		a. Permit	\$62	
			•	
C.	4	ach Parking Services (pay and display of pay by plate)		
	1.	Beach parking lots daily rates	¢ 40	
		a. Automobiles/motorcycles (under 20 ft.)	φιο	

2.

Adopte	Adopted June 22, 2020				
	b. Rates for automobiles/motorcycles parkc. Automobiles/motorcycles two hour max	•			
2.	Annual parking passes, for day use only, parking in any beach lot and valid 12 months a. Seal Beach residents	from date of purchase \$117 \$180 ss income less than \$35,000 \$70 al gross income less than \$108			
3.	Disabled parking - any disabled person displicense plates issued under California Vehi distinguishing placard issued under California Vehi 22511.55 or 22511.59 shall be allowed to Street ocean-front Municipal Parking Lots who parking fees. The vehicles must be parked Parking stalls (unless all stalls are full at the The disabled parking exemption is only flength and does not cover trailers, cam attached to the vehicle. If more than one (regular daily beach user charge must be pair	cle Code Section 5007 or a prinia Vehicle Code Section park in the 1 st , 8 th , and 10 th without being required to pay in the marked Handicapped in the marked Handicapped in the time of entry into the lot). For vehicles under 20 ft. in pers, and/or fifth wheelers 1) parking space is used the			
4.	 Miscellaneous Rate Information: a. The City Manager is authorized to charates specified, for certain days or certa determines that a lower rate is appropriate. b. Beach rates may fluctuate seasonally the day. In no event shall the rates ex space. c. Use and fees for beach parking for sparrangements through Community Service. d. Electric Vehicle charging station	ain times of day, if he or she ate. and may vary with times of ceed \$33.00 per vehicle per pecial events are subject to ices.			
D Me	tered City Municipal Lots (pay and display o	or pay by plate).\$1 per hour			
E. Cit	ation Sign-off	\$21 per sign-off			
F. Re	oo Receipt (CGC 41612)	\$10 per receipt			
	G. Fingerprint Cards 1. FBI\$15				
		Φ00			

State of California\$32

Aa	opted June 22, 2020
Н.	Parking Permits The following rates are charged for annual parking permits: 1. Resident
l.	Passport (Clearance Letter) A \$45.00 fee will be charged for the preparation of a letter attesting to an individual's lack of criminal contact with the Seal Beach Police Department that will be used to obtain a passport.
J.	Photographs1. Digital reprints or digitally scanned photos\$472. Digital audio file reproduction\$473. Video file reproduction\$474. Reprints of 35 mm photos\$47
K.	Traffic Collision Reports The following fees will be charged for copies of all investigative reports performed on traffic collisions: 1. Non-resident \$52 2. Resident \$22 3. Miscellaneous Police Reports (Resident) \$22
L.	Vehicle Storage (No checks accepted) 1. Signed vehicle storage release form

M. Parking Violations

Section	Violation	Cost
21113 (A) CVC	SCHL/PUB PROP-FAIL OBEY RSTRCT	\$52
21211 (A) CVC	PARKED IN BIKE LANE	\$52
22500.1 CVC	FIRE LANE	\$52
22500 (A) CVC	PARKED IN INTERSECTION	\$52
22500 (B) CVC	PARKED ON CROSSWALK	\$52
22500 (E) CVC	BLOCKING DRIVEWAY	\$52
22500 (F) CVC	PARKED ON/ACROSS SIDEWALK	\$52
22500 (H) CVC	DOUBLE PARKING	\$52
22500 (I) CVC	PRKD IN BUS STOP/LOADING ZONE	\$336
22500 (K) CVC	PKG PROHIB-STATE HIWAY BRIDGE	\$52
22502 (A) CVC	PARALLEL AND/OR WITHIN 18"	\$52
22505 (B) CVC	NO PARKING - STATE HIGHWAY	\$52
22507.8(A) CVC	HANDICAPPED PARKING ONLY	\$336
22507.8 (B-C)CVC	OBSTRUCTION OF DISABLED SPACE	\$336
22507.8 (C) CVC	OBSTRUCTION OF DISABLED SPACE	\$336
22514 CVC	FIRE HYDRANT	\$82
22515 (A) CVC	UNAT VEH W/ENGINE RUNNING	\$52
22522 CVC	PARKING - ACCESS RAMP	\$336
22523 CVC	ABANDONED VEHICLE	\$124
26708 (A) CVC	OBSTRUCTED VIEW THRU WNDSHLD	\$52
26710 CVC	DEFECTIVE WINDSHIELD	\$42
27155 CVC	GAS CP RQ/\$10 PRF OF CO	\$52
27465 (B) CVC	UNSAFE TIRES-\$10 W/PRF 21 DAYS	\$42
` '	EXP REG/\$10 W/PRF CORR	\$82
4000 (A) CVC 4462.5 CVC	PRESENTING FALSE REGISTRATION	\$82
	DISPLAY FALSE REGISTRATION	\$124
4462 (B) CVC 4464 CVC	ALTERED LICENSE PLATE	\$82
5200 CVC		\$52
5200 CVC 5201 (E) CVC	MSG PLT-\$10 W/PRF CORR PLT COV/\$10 W/PRF CORR	
· /	MISSING TAB-CORR AND PYMT REQ	\$52
5204 (A) CVC		\$52
8.15.010 (C) SBMC	FAILURE TO OBEY PSTD SIGNS	\$52
8.15.010 SBMC	NO PARKING CERTAIN AREAS	\$52
8.15.010 (D & F) SBMC	PKD OVER WHITE LINE-TRAFF HAZ	\$52
8.15.020 SBMC	FAIL TO PARK IN MARKED STALL	\$52
8.15.025 SBMC	72 HOUR PARKING	\$52
8.10.105 SBMC	PKG/DRIVING ON PRIVATE PROP	\$52
8.15.055 SBMC	SHORT TERM PARKING ZONES	\$52
8.15.065 SBMC	CITY PROPERTY	\$52
8.15.070 SBMC	CURB MARKINGS	\$52
8.15.080 SBMC	PKD IN OR OBSTRUCTING ALLEY	\$52
8.15.085 SBMC	PRKNG OF OVERSIZED VEH	\$52
8.15.090 SBMC	ILLEGAL COMM VEH PKG	\$82
8.15.100 SBMC	SURFSIDE COLONY FIRE HYDRANT	\$52
8.15.105 SBMC	PARKING METER ZONES	\$52
8.15.115 SBMC	DIAG PKG/FRT WHEEL XCS OF 6"	\$52
8.20.010 (b)SBMC	PARKED WITHOUT PAYING	\$52
8.20.010 (c)SBMC	PERMIT MUST BE DISP PROPERLY	\$52
8.20.015(A) SBMC	NO PKG MARINA W/O PERMIT	\$52
8.20.015(B) SBMC	NO CMPR/REC VEH/BOAT MARINA	\$52

N.	Late Payment Penalty – per citation	\$28
Ο.	Court Fees per Citation	\$12
Pa	rking Violation Corrected Citation (CVC 40225)	\$10 per equipment violation
	(Note: Handicap Corrected Violation (CVC 4022	6) - \$25)
Q.	Firearm Storage (Annual)	\$125
R.	Booking Fee	\$375
S.	Blood Collection Cost Recovery	Actual Cost
т.	Day Witness Fee Deposit (Subpoena Fee) 1. Peace Officer	
U.	Detention Center Services 1. Pay-to-stay (per day)	\$155
V.	Jail Application Fee (Non-refundable)	\$155
W.	Evidence Collection Cost Recovery	\$30 plus Actual Cost

SECTION 5. PUBLIC WORKS

A. Plot Copies

1.	Black & White (24" x 36")	ر \$15)\$15	per s	sheet
2.	Color (24" x 36")	\$25	per s	sheet

B. General Permits

1.	Temporary Street/Sidewalk Closure Permit	
	a. Metered Space	\$15/day/space
	b. Street Obstruction (up to 45 days)	
2.	Banner Permit	\$50
3.	Non-Standard Improvement Agreement	\$250
4.	Street Tree Removal Permit	\$150
5.	Oversized Vehicle Transportation Permit	\$35

NOTE: Banner Permit fee does not include installation. Applicant must hire a licensed contractor to install the banner upon issuance of the permit and signing of the agreement.

C. Plan Check & Permits

The following items noted in this section are subject to the following fees in addition to the plan check/permit review fees

Permit Application Fee	\$100
Plan Archival Fee	
Administration Fee	

NOTE: Administration Fee is for the overhead management of contract plan check/permit review.

NOTE: All minimum deposits must be paid at the time of submittal of applications. The deposits shall cover the actual cost including, but not limited to review, plan check, administration, coordination and construction administration, inspection, and engineering by City, private consulting firms, and/or outside contractors. Additional deposits will be collected if initial deposits are insufficient to cover actual costs. Any excess deposits over minimum amount will be returned to the applicant once the project is complete.

Grading/Drainage Plan Check

1.	Single-Family Residential Unit	\$1,500 minimum deposit
2.	Multi-Family Residential Unit	\$2,000 minimum deposit
3.	Commercial/Industrial - I (<3,000 SF)	\$3,000 minimum deposit
4.	Commercial/Industrial – II (>3,000 SF)	\$5.000 minimum deposit

NOTE: Minimum deposit to cover cost of reviewing plans, hydrology, and hydraulics for construction of noted development. Additional deposits are required for applicant changes, revisions, additions to the plans, or if more than minimum deposit shall be established by the City Engineer based upon size and scope of project.

WQMP Plan Check

1. Single-Family Residential Unit\$1,500 minimum deposit

2.	Multi-Family Residential Unit	\$2,000 minimum deposit
3.	Commercial/Industrial - I (<3,000 SF)	\$3,000 minimum deposit
4.	Commercial/Industrial- II (>3,000 SF)	\$5,000 minimum deposit

NOTE: Plan checks will be billed on time and material basis. A minimum deposit will be collected from the applicant in advance of any work performed and shall be established by City Engineer based upon size and scope of project.

Subdivision Plan Check

1. Lot Line Adjustment	\$1,000 minimum deposit
2. Record of Survey	\$1,000 minimum deposit
3. Parcel Map	\$2,500 minimum deposit
4. Tract Map	\$6,000 minimum deposit
5. City Map Filing Fee	\$185
6. Certificate of Compliance	\$270

NOTE: If a revised map is substituted for an approved or conditionally approved map, the deposit shall be increased for processing the revised maps. Following staff review, the City may require an additional cash deposit estimated by the City Engineer or Director of Community Development to sufficiently cover the actual cost of any private consulting firm used by the City in the technical review of the tentative map submittals or in preparation of the EIR.

The deposit shall cover all actual costs for plan check, construction engineering, management, and inspection for all required public improvements by City and/or private consulting firms. All deposits must be paid before the City Council approves the final map. All actual costs must be paid before acceptance of the public improvement and release of the subdivision bonds.

Encroachment Permits Review

- 2. Encroachment Permit Type B\$500 minimum deposit (plan check required)

NOTE: Minimum deposit to cover costs for only sidewalk, curb and gutter, driveway approach, dirt excavations in parkways, and street cuts. Encroachment Permit Type A valuation of all work performed shall not exceed \$5,000 as determined by the City Engineer. A cash deposit will be collected as determined by the City Engineer for the approximate value of the work as guaranty that the work is performed properly.

Utility Company Permit Review......\$1,000 minimum deposit

NOTE: Plan checks will be billed on time and material basis. Unless otherwise arranged, a minimum deposit will be collected from the applicant in advance of any work performed and shall be established by City Engineer based upon size and scope of project.

<u>Traffic Control Plan Review</u>\$150 per sheet

NOTE: Traffic Control Plan review fee assumes two interactions (original submittal + one recheck). Additional fee, as determined by the City Engineer will be required for additional reviews.

NOTE: Applicants will need to hire their own traffic control contractor to supply and place barricades as well as post for no parking for street closures. City barricades may be used only upon written permission from the Public Works Department in specific instances. There will also be replacement charge for each non-returned or damaged barricade (actual cost). For any street closure at a signalized intersection or that directly affects traffic on an arterial roadway, a traffic plan review will be required.

D. Inspections

1.	Water Quality/Pollution Prevention Inspection	\$200 minimum deposit
3.	Grading Permit Inspection (SFR)	\$350 minimum deposit
4.	Grading Permit Inspection (MFR)	\$500 minimum deposit
5.	Grading Permit Inspection (C/I Type I)	\$1,000 minimum deposit
6.	Grading Permit Inspection (C/I Type II)	\$3,000 minimum deposit
7.	Encroachment Permit Inspection (Type A)	\$300 minimum deposit
8.	Encroachment Permit Inspection (Type B)	\$500 minimum deposit
9.	Utility Company Permit Inspection	TBD on Scope

NOTE: Inspections will be billed on time and material basis + 20% Administrative Fee for contract overhead management. Unless otherwise arranged, a minimum deposit will be collected from the applicant in advance of any work performed and shall be established by City Engineer based upon size and scope of project. Minimum deposits for inspection types not listed above will be determined by the City Engineer based upon the size and scope of service required.

E. Sewer Utility Services

Inspection for sewer work for new developments
\$ 476 minimum to cover time and materials

NOTE: For other than one single family residence, inspection will be billed on a time and material basis. A minimum deposit will be collected from the developer in advance of any work performed and shall be established by the City Engineer based upon size and scope of project.

- 1. Sewer Service Connection Inspection\$ 238 minimum deposit per application to cover time and materials
- 2. Sewer Service Connection Charge "Buy In"

 The fee is determined based on the size of the water service meter as applied to the sewer rates. Sewer rates are calculated using the value of the existing system that is not subject to replacement through the existing Capital Improvement Project (CIP) program and the total annual water use by sewer system customers in billing units. Beginning July 1, 2002 and every July 1st thereafter, the fee will automatically increase by an amount calculated using the following formula multiply the most recent fee in effect by the percentage increase over the previous 12 months immediately preceding the most recent publication of the Engineering News Record of Construction Cost Index existing on July 1st of the year of the increase. The previous ENR Construction Cost Index was 8293. The ENR Construction Cost Index for June 2009 is 8578. Fees shall not decrease below the level of rates existing on July 1, 2002.

	Service	e Size	<u>Residential</u>	Commercial, Industrial, Gov't
	5/8	3", ¾"	\$2,754	\$2,754
	1"		\$3,273	\$5,293
	1.5	5"	\$6,701	\$11,931
	2"		\$9,393	\$21,629
	3"			\$53,907
		<u>ce Size</u>	<u>Residential</u>	Commercial, Industrial, Gov't
	4"			\$136,051
	6"			\$157,003
	8"		N/A	\$550,117
_		0.11 0 0	(500) 144	. 5: 1 5 "
3.			,	vater Discharge Permits
	a.			\$51 each
	b.			\$229 each
	C.			Actual Cost
	d.	Grease co	ontrol device lid insp	ection\$31 each
	e.	Roct Man	agament Practices (RMD) program increation
	€.			BMP) program inspection\$61 each
				1 inspection per FSE per year
	f.			aiver
	1.			\$510 each annually (Sewer cleaning
	g.			ol device lid inspection
	9.	NOII-COIN	olianoc grease contin	\$31 each return visit
	h.	Non-com	oliance BMP inspecti	ion\$61 each return visit
	i.			ng\$184 per hour
	i.			inspection\$306 per hour
	J.	14011 00111	Sharroo Sovvor video	mopodadii

NOTE: Any cost increases to the City, additional services, and materials provided by the City not listed above, such as spill response or additional sewer main line cleaning due to accumulation of FOG, will be billed directly to the responsible party for actual costs incurred on a time and material basis. Any delinquencies, penalties, appeals, hearings, suspensions, revocations, violations, and enforcements are established by the FOG Ordinance. FSE's requesting a permit within a calendar year shall have the fees prorated on a month end basis.

F. Water Utility Services

1. Water Service Connection \$238 minimum deposit

per application to cover time and materials

- 2. Water Service Connection MaterialsActual Cost of any required materials and miscellaneous equipment for meter plus 20% administration
- 3. Main Line Connection

...... \$476 Minimum deposit to cover time and materials

NOTE: For other than one single family residence, inspection will be billed on a time and material basis. A minimum deposit will be collected from the developer in advance of any work performed and established by the City Engineer based upon size and scope of project.

- 4. Meter Testing Deposit ... \$102 per test (refundable if meter is inaccurate)
- 5. Hydrant Water Meter Installation\$130

to cover cost for labor, materials, and equipment per each move or location

Adopted June 22, 2020

6.	Hydrant Water Meter Daily Rental Rate	\$10
	Hydrant Water Meter Deposit	
8.	Replacement of Damaged Hydrant Meter	Actual Cost

NOTE: Water shall be billed (at the current commercial commodity rate) against deposit. If cash balance drops below \$500 an additional deposit will be required.

Fire Hydrant Flow Test\$714 9. per each application plus time and materials

New Water Service Connection Charge – "Buy In"

For services that have never been connected or paid into the system. fees are calculated using the value of the existing system that is not subject to replacement through the existing Capital Improvement Project (CIP) program and the total annual water use by system customers in billing units. Beginning July 1, 2002 and every July 1st thereafter, the fee will automatically increase by an amount calculated using the following formula - multiply the most recent fee in effect by the percentage increase over the previous 12 months immediately preceding the most recent publication of the Engineering News Record of Construction Cost Index existing on July 1st of the year of the increase. The previous ENR Construction Cost Index was 8293. The ENR Construction Cost Index for June 2009 is 8578, fees shall not decrease below the level of rates existing on July 1, 2002.

Water Service Size	<u>Residential</u>	Commercial, Industrial, Gov't
5/8", 3/4"	\$4,595	\$4,595
1"	\$5,307	\$8,488
1.5"	\$13,053	\$20,430
2"	\$13,988	\$37,319
3"	\$97,730	\$63,617
4"	\$257,670	\$340,659
6"	NA	\$375,670
Greater than 6"	Connection char	ges shall be determined by the
	, ,	nd approved by City Council at lopment or request.

G. Call Outs

Additional Staff Time Н.

1.	City Staff	Current Fully	Burden I	≺ate
2.	Contract Staff	Current Hourly	y Rate + :	20%

I. Publications

1.	Public Works Standard Conditions of Approval for Vesting	
	Tentative and Tentative Subdivision Maps	\$20 each
2.	Standard Plans for Water Facilities	\$15 each
3.	Standard Plans for Sewer Facilities	\$15 each
4.	Design Criteria for Sewer Facilities	\$15 each

Resolution 7048 Adopted June 22, 2020		Cost Recovery Schedule	FY 2020-2021
	Grading and Stormw	treetsater Pollution Prevention	
I No	Implementation Ma	ınual	\$15 each
-			4
1.	Off60News rack Peri	mit – Non-Lottery Locations	\$75 every 3 years
2.	News rack Permit – I	Lottery Locations	\$115 every 3 years
3.	News rack Summaril	y Impound	\$126 every 3 years
4.	News rack Non-Sum	marily Impound	\$64 every 3 years
5	News rack Non-Sum	marily Impound after Requir	ed \$105 every 3 years

SECTION 6. RECREATION

A. Community Center Facilities

Resident groups shall be those groups with at least 60% of their active membership residing within the City of Seal Beach. Resident groups have preference over non-resident groups. Youth resident groups shall be those groups with at least 60% of their active membership residing within the City of Seal Beach or having students attending a school within the Los Alamitos Unified School District. Youth groups are also defined as being groups with all persons being age 18 years and under. The following group categories are listed in order of priority use.

1.	Non-	•	r service organizations\$155 annual cleaning fee
	Note:		nonth, additional meetings would be
	charg	ged \$13 per hour.	
2.	Res	sident activities	
	a.	Large Room	\$36 per hour
	b.	Small Room	\$26 per hour
	C.	Cleaning	\$75 to \$150 based on usage
	d.	Staff	\$ 20-\$40 per hour per staff person
	e.		\$250 or \$500
3.	Nor	n-resident activities	
	a.	Large Room	\$57 per hour
	b.	Small Room	\$41 per hour
	C.	Cleaning	\$ 75 to \$150 based on usage
	d.	Staff	\$20-\$40 per hour per staff person
	e.		\$250 or \$500
4.	Cor	nmercial or profit-making activities	3
	a.	Large Room	\$113 per hour
	b.	Small Room	\$57 per hour
	C.	Cleaning	\$150
	d.	Staff	\$20-40 per hour per staff person
	e.		\$250 or \$500
5.	Lial	oility /special event insurance	
		proof of certificate of insu	urance with City additionally insured

NOTE: Rentals of more than 75 people, or having alcohol present, require 2 staff members be present and a security deposit of \$500. Rentals with less than 75 people and without alcohol require a security deposit of \$250.

B. Rental - Senior Center and Fire Station 48 Community Room

To qualify for use of the Senior Center facility on a regular reservation basis, a group must have the majority of participants be residents. Resident groups shall be those groups having at least 60% of their active membership residing within the City of Seal Beach. Resident groups have preference over non-resident groups. Any requests for waiver of fees by a group will require City Council approval. The following group categories are listed in order of priority use.

	1.	a. Key Deposit	onsored activities/meeting No rent	
	2.	a. Annual cleaning charge	ies of civic or service organizations \$15	
	_	b. Key Deposit	\$10	00
	3.	Resident fundraising activities		~ ~
			\$	
			\$75 to \$150 based on usag	
			\$10	
	4.		ctivities of civic or service organizations	
		a. Per hour	\$4	49
		b. Cleaning charge	\$50 to \$150 based on usage	ge
	_		\$10	UU
	5.		es of civic or service organizations	
			\$	
			\$75 to \$150 based on usa	
	_		\$10	
	6.		non-city functions\$35 addition	
			rance	
		proof of certificate	of insurance with City additionally insure	ea
C.		mming Pool		
			oups having at least 60% of their acti	
			/ of Seal Beach. Resident groups ha	
	prefe	erence over non-resident aroui	os. The following group categories a	re
	-		3. The following group categories a	
	liste	d in order of priority use.		
	liste	d in order of priority use. Recreation and Family Swim Sur	nmer Pass (up to 6 people)	
	liste	d in order of priority use. Recreation and Family Swim Sur	nmer Pass (up to 6 people) \$30 per family – Reside	 ent
	liste	d in order of priority use. Recreation and Family Swim Sur	nmer Pass (up to 6 people) \$30 per family – Reside \$60 per family – Non-reside	 ent nt
	liste 1. F	d in order of priority use. Recreation and Family Swim Sur	nmer Pass (up to 6 people) \$30 per family – Reside	 ent nt
	liste	d in order of priority use. Recreation and Family Swim Sur	nmer Pass (up to 6 people)\$30 per family – Reside \$60 per family – Non-residel (valid only for the summer purchase	 ent nt
	liste 1. F	d in order of priority use. Recreation and Family Swim Sur Adult Lap Swim Youth Swim Pass (16 swir	nmer Pass (up to 6 people)\$30 per family – Reside \$60 per family – Non-reside (valid only for the summer purchase ns\$40 per pass	 ent nt ed)
	liste 1. F	d in order of priority use. Recreation and Family Swim Sur Adult Lap Swim Youth Swim Pass (16 swir a. 16 Swim Pass	nmer Pass (up to 6 people)	 ent nt ed)
	liste 1. F	d in order of priority use. Recreation and Family Swim Sur Adult Lap Swim Youth Swim Pass (16 swin a. 16 Swim Pass	nmer Pass (up to 6 people)\$30 per family – Reside \$60 per family – Non-reside (valid only for the summer purchase ns\$40 per pass \$80 per pa	 ent nt ed)
	liste 1. F	d in order of priority use. Recreation and Family Swim Sur Adult Lap Swim Youth Swim Pass (16 swir a. 16 Swim Pass	nmer Pass (up to 6 people)	ent ent ed)
	listed 1. F	d in order of priority use. Recreation and Family Swim Sur Adult Lap Swim Youth Swim Pass (16 swir a. 16 Swim Pass	nmer Pass (up to 6 people)\$30 per family – Reside \$60 per family – Non-reside (valid only for the summer purchase ns\$40 per pass \$80 per pa	ent ent ed)
	liste 1. F	Adult Lap Swim Youth Swim Pass (16 swin b. 34 Swim Pass	nmer Pass (up to 6 people)	ent nt ed) ss ss ss
	listed 1. F	Adult Lap Swim Youth Swim Pass (16 swin a. 16 Swim Pass	nmer Pass (up to 6 people)	ent nt ed) ss ss ss
	listed 1. F	Adult Lap Swim Youth Swim Pass (16 swin a. 16 Swim Pass	nmer Pass (up to 6 people)\$30 per family – Reside \$60 per family – Non-residel (valid only for the summer purchase ms\$40 per pass\$80 per par \$136 per par \$300 per par \$10 per lost par	 ent nt ed) ss ss ss ss
	1. F 2.	Adult Lap Swim Youth Swim Pass (16 swin a. 16 Swim Pass	nmer Pass (up to 6 people)\$30 per family – Resider \$60 per family – Non-resider (valid only for the summer purchase ns\$40 per pass\$80 per par \$136 per par \$300 per par \$10 per lost par sol Use \$55 per ho	ent nt ed) ss ss ss ss
	listed 1. F	Adult Lap Swim Youth Swim Pass (16 swin a. 16 Swim Pass	nmer Pass (up to 6 people)\$30 per family – Reside \$60 per family – Non-residel (valid only for the summer purchase ms\$40 per pass\$80 per par \$136 per par \$300 per par \$10 per lost par	ent nt ed) ss ss ss ss
	1. F 2.	Adult Lap Swim Youth Swim Pass (16 swin a. 16 Swim Pass	nmer Pass (up to 6 people) \$30 per family – Resider \$60 per family – Non-resider (valid only for the summer purchase) \$30 per parties \$40 per pass \$30 per parties \$10 per lost parties \$10 Use \$55 per ho 2 hour supervised pool parties at the	 ent ent ed) ss ss ss ss 75 00 eur
	1. F 2.	Adult Lap Swim Youth Swim Pass (16 swin a. 16 Swim Pass	nmer Pass (up to 6 people)\$30 per family – Resider \$60 per family – Non-resider (valid only for the summer purchase ns\$40 per pass\$80 per par \$136 per par \$300 per par \$10 per lost par sol Use \$55 per ho	 ent ent ed) ss ss ss ss 75 00 eur
	1. F 2.	Adult Lap Swim Youth Swim Pass (16 swin a. 16 Swim Pass	nmer Pass (up to 6 people) \$30 per family – Resider \$60 per family – Non-resider (valid only for the summer purchase) \$30 per parties \$40 per pass \$30 per parties \$10 per lost parties \$10 Use \$55 per ho 2 hour supervised pool parties at the	ss ss ss 75 our he
	1. F 2.	Adult Lap Swim Youth Swim Pass (16 swin a. 16 Swim Pass	nmer Pass (up to 6 people)	ss ss ss 75 00 our he
	1. F 2. 3.	Adult Lap Swim Youth Swim Pass (16 swin a. 16 Swim Pass	nmer Pass (up to 6 people)\$30 per family – Reside \$60 per family – Non-reside (valid only for the summer purchase ms\$40 per pass\$80 per pa \$136 per pa \$136 per pa \$10 per lost pa \$10 per lost pa sol Use\$55 per ho - 2 hour supervised pool parties at the sipants or less\$24 \$15	ss ss ss 75 our he 20
	1. F 2.	Adult Lap Swim Youth Swim Pass (16 swin a. 16 Swim Pass	nmer Pass (up to 6 people)	ss

D. Recreation Program

7.

The City of Seal Beach shall establish fees for the various recreation programs. These fees shall be based on type of program; number of participants and instructors, officials, etc. required in the program; and shall be based on full cost recovery where feasible, including administrative costs.

E. Use of Municipal Athletic Facilities

The following rates shall be in effect for all reservations made through the Recreation Office. Youth Resident Groups are defined as a group having 60% of its membership residing in Seal Beach or having a student attending a Los Alamitos Unified School District. Youth Resident Groups are defined as persons age 18 and under. The following group categories are listed in order of priority use.

of pr	iority	use.	
1.	All c	ommunity parks, no use of lights	
	a.	Youth resident groups with non-profit status	
	b.	Youth non-resident groups	
	C.	Adult resident groups	
	d.	Adult non-resident groups	
	e.	Business Use	\$88 per hour
2.	All C	Community Parks, including use of lights	
	a.	Youth resident groups with non-profit status	
	b.	Youth non-resident groups	\$46 per hour
	C.	Adult resident groups	•
	d.	Adult non-resident groups	
	e.	Business Use	
3.		ntenance of Zoeter ball diamond	
4.	Ren	tal of Bases\$27 per day – \$125	5 minimum deposit
5.	Gym	nnasium	
	a.	Youth resident groups with non-profit status	\$17 per hour
	b.	Youth non-resident groups with non-profit status.	
	C.	Youth resident groups for private use	•
	d.	Adult resident groups	
	e.	Adult non-resident groups	
	f.	Business Use	\$67 per hour
6.	Hea	ther and Marina Tennis Courts	
	a.	Youth resident groups	
	b.	Youth non-resident groups	
	C.	Adult resident groups	\$33 per hour
	d.	Adult non-resident groups	\$38 per hour
	e.	Business Use	\$67 per hour
	Outo	door Basketball Courts	
	a.	Youth Resident Groups with Non-profit Status	\$13 per hour
	b.	Youth Non-resident Groups	
	C.	Adult Resident Groups	
	d.	Adult Non-resident Groups	
	u. e.	Business Use	•
	℧.	บนอแบะออ บอน	

F. Edison Community Garden

To qualify for the use of a plot in the Edison Garden a gardener must be able to prove that they are a resident in the City of Seal Beach. If a gardener moves out of the City of Seal Beach, they must relinquish their plot by February 16th. Rental of a garden plot is for one calendar year. Applications must be returned with payment to the Community Services/Recreation Department prior to January 16th of each year in order to be renewed. After the renewal deadline, any remaining plots will be assigned to those on the waiting list.

1. Rental of Garden Plot......\$75 per year per plot

G. Tennis Center

The Seal Beach Tennis Center provides a wide range of amenities which include a pro shop, fitness center, locker rooms, and the following services:

- 1. Single membership......\$110 per month / \$1,210 annually
- 2. Couple membership\$130 per month / \$1,430 annually
- 3. Family membership\$140 per month / \$1,540 annually
- 5. Fitness membership\$25 per month / \$275 annually with a \$55one-time administration Cost
- 6. Single Pickleball Membership......\$45 per month / \$495 annually
- 7. Couple Pickleball Membership......\$65 per month / \$715 annually
- 8. Guest fee with member\$13 (once per month)
- 9. Guest fee during general public hours.....\$10 per day

- 12. Ball machine\$20 per hour
- 13. Junior Use (under 17 years).....\$10 per hour for members

NOTE: . Special event charges are imposed by the management and are not governed in this Cost resolution.

H. Special Activity Request Application

All Special Activities proposed on City property, not identified in this Cost Recovery Schedule, are subject to the following fees. Costs are charged in one hour increments. When applicable, a Special Event Permit Application and fee, as specified in Section 3(A)(19), must be submitted to the Community Services Department in addition to the fee for use of City property.

- 1. Weddings and wedding receptions, memorial services, and other group activities involving 25 persons or more (including, but not limited to, City Hall Courtyard and public beach) outdoor ceremonies are subject to City scheduling
 - a. Resident\$134 per hour

Resolution 7048 Adopted June 22, 2020		Cost Recovery Schedule	FY 2020-2021
2. 3. 4. S	c. Commercial Banner Placement Booth space for Department: a. Non-profit G b. For-profit G	nt	\$438 per hour Costs plus \$100 deposit e Community Services\$57
I. Spe	ecial Event Reserv	ved Parking ce from September 16 th through I	 Mav 14 th
	b. \$33 per spa	ce from May 15 th through Septem	nber 15 th
NOTE: waived u	Application fee for o	certain charitable events, banner placer the City Council.	nent requests, etc. may be
1.	Street Closure (R	Refundable Guaranty) of street closed to cover clean up	\$750 minimum deposit and/or damage costs
2.	for use of	efundable Guaranty) parks or beach for special events ned depending upon the size and	s. Larger deposits may
3.	Special Events	On for On a dal Francis (a calculate	\
		On for Special Events (each loca om Cleaning (each occurrence)	,
	c. Building Fac	cility Cleaning (each occurrence).	\$100

######

Street Sweeping (after Special Events 2 hr. /minimum) \$210

d.

SECTION 7. FILMING AND PHOTOGRAPHY

A.		mercial Still Photography Permit application
		a. Student (need instructor verification)\$25 b. Professional Commercial Film and/or Video Production\$75
	2.	Business license
	3.	charge of \$4 which must be collected by the City.) Location fee – general\$125 per day
В.	Moti	on Picture, Including Video
	1.	Permit application a. Student (need instructor verification)\$100 b. Professional Commercial Film and/or Video Production\$175
	2.	Expedited film permit\$350
	3.	Business license\$219 per fiscal year
		(Additionally each Business License is subject to an additional State-mandated charge of \$4 which must be collected by the City.)
	4.	Location - general\$450per day
^	11	of City Dynamatry in addition to compare legation
C.	1.	of City Property – in addition to general location Beach, Pier, and/or Park Area\$350 per day
	2.	Lifeguard Station - interior\$215 per day
	3.	City Hall\$215 per day
	4.	City Jail\$525 per day
	5.	Deposit (Staff time and/or property damage)\$500 minimum
		Note : Deposit will be determined based upon the scope of the production and will be inclusive of set-up and striking.
		Use of other City property will be charged applicable fees identified elsewhere in this n or by determination of the City Manager's Office.
D.	Use	of Personnel
		City Personnel Reimbursed at the fully burdened hourly rate
E.	Use	of City Equipment and Vehicles Market rental rates
F.	Use 1. 2.	of City Parking Lots Winter period (September 16 th through May 14 th)

SECTION 8. UTILITY BILLING

A. Water Connection (new customers)\$22	
B. Late Payment: Penalty for water bills paid after 35 days is 10% of total water b	ill
C. Water turn off/turn on 1. Service Charge (before 5:00 pm)	
D. Water Tampering : 1. Meter Pull a. 1" \$119 b. 1 ^{1/2" -} 2" \$238 c. > 3" \$714 d. > 4" \$952 2. Meter Re-install Actual Cost 3. Lock-off \$85 4. Replacement of cut off lock \$85	
Note: All of the above fees will be charged at the actual cost of providing	

the service at the fully burdened hourly rate.

- E. Water Conservation Enforcement penalties applied per Municipal Code Section 9.3.170.

NOTE: After a customer's door is tagged 2 times in a 12 month period, for failure to pay water bill, a \$30 charge will be added to the customer's water bill each time door is tagged.

Additionally, such customer that is assessed the tag charge may be required to pay a deposit equal to 1.5 times the highest bill in the last 12 month period.

SECTION 9. UNSPECIFIED COSTS

Whenever Costs are charged for services provided by the City and no method for the calculation is specified through this Resolution, other City Council resolutions, the Municipal Code of the City of Seal Beach, or other state or federal statutes, the Costs shall be the actual cost (fully burdened), including the proportionate part of the salaries, wages, or other compensation of any deputy or employee, material and equipment costs and the cost, of overhead at 40.0% of the total.

######

SECTION 10. FINGERPRINTING

The charge for taking fingerprints is \$79. This charge covers the cost of what the Department of Justice charges for processing the fingerprints.

SECTION 11. BUSINESS LICENSE TAX AND PERMITS

NOTE: Per the City Municipal Code section 5.10.030, the business license tax amount for all businesses other than those based on gross receipt taxes shall be adjusted annually on July 1st of each year in accordance with the increase in the Consumer Price Index. Additionally, the business license tax imposed by this Chapter shall not apply to any business which has gross annual receipts of \$25,000 or less in the one year period immediately preceding the issuance of a business license.

To establish eligibility for this exemption, the business shall provide such financial documentation as requested by the Director of Finance including, without limitation, tax returns, and financial documentation. The Director of Finance shall establish such policies and procedures as are necessary to implement the exemption granted herein. Any business operating in the City with gross receipts of more than \$25,000 annually shall pay the full amount of the applicable business license tax.

A.	Business	license tax	(Base	Tax)	for	all	businesses	except	the
	businesses	listed below	v is \$21	9 per	fiscal	year	. (Note: ea	ch Busir	ness
	License is s	ubject to an	addition	nal Sta	ate-ma	anda	ted fee of \$4	which n	nust
	be collected	by the City.)						
	1 Advertis	sing services	: amuse	ment	narks	· ent	tertainment d	rafes: liv	≏ or

	ense is subject to an additional State-mandated fee of \$4 which must collected by the City.)
1.	Advertising services; amusement parks; entertainment cafes; live or stuffed animal, fish and reptile shows; commission merchants or brokers;
	and tattooing business license tax\$438
2.	Aircraft for hire\$219 for 1 aircraft;
•	each additional aircraft\$41.75
3.	Beach umbrella and equipment rental stand, for first stand or place . \$219 each additional stand or place
4.	Billiards and bowling alleys\$219
••	if more than 10 units\$20.25/unit (alley or table)
5.	Boat rental for each boat less than 25 ft. in length\$219
	plus for each boat exceeding 25 ft. in length\$17.50 per ft.
6.	Bottled water sales, excluding eating establishment, confectionery stores
	or similar businesses for the first delivery vehicle\$219
	each additional delivery vehicle
7.	Boxing matches (professional contest or exhibition)\$2,191.25
8.	Carnivals and fairs, excluding those operated by nonprofit organizations
	for charitable purposes\$12.25 per day per each game,
	exhibition, show, recreational device, or booth including concession.
9.	Circus\$1,534.50 for the first day and \$875.75 for each day thereafter
10.	Fortune telling, psychic reading, for first year of operation \$1,645.50
	each year thereafter\$1,096.50
11.	Grocery bus\$2,193.25
12.	Herb doctors\$329.25 plus \$42.25 for each additional partner
13.	Milk distribution\$219 for first delivery vehicle
	each additional delivery vehicle\$20.25
14.	Money lenders\$329.25
15.	Motion picture, production, or photoplay filming \$25.50 per day;
	except persons with a fixed place of business in the City;
	If fixed place of business is in the City, the tax rate is\$329.25
16.	Peddlers and itinerant vendors:
	a. For sale of foodstuffs \$219 which includes the use of 1 vehicle,

each additional vehicle\$127.25

	b.	For sale of medicine	31,314
	C.		
		\$219 which includes the use of 1 v	
		for each additional vehicle	
17.		nitariums, including rest home, convalescent home, or home f	
		ed which provide care for more than 3 persons at one time	
	-	s \$5 for each patient in excess of 3, based on the average num	iber of
18.		ients per day, computed monthly. ling club plans, including sale of membership in any cl	ub or
10.		perative association and sale of discount coupon books	
19.		iciting, canvassing, or taking orders for goods or adver	
		sluding representatives of an established or fixed place of busin	
	the	City who submits an affidavit to the collector not less than 49	hours
		ore such solicitation is\$437.50 plus \$20.25 p	er day
20.		nicles for hire:	
	a.	Seating less than 16 people\$219 per v	
	b.	· · · · · · · · · · · · · · · · · · ·	
	C.	Designed or used primarily for transportation of property available for lease or rental without the driver	
		\$109.50 (first ve	
		each additional vehicle	
	d.	Ambulances or invalid coaches\$109.50 (first ve	
		each additional vehicle	
	e.	Motor scooters\$219 for first s	
- 4		each additional scooter in excess of 5 scooters	•
21.		w and used car sales, a license which also authorizes the hol	
	rep	air such vehicles and sell motor vehicle parts and accessories \$3	
22.	Ver	nding machines:	
	a.		achine
	b.	, , , , , , , , , , , , , , , , , , , ,	
		\$63 per ma	achine
	C.	Photographic and voice recording machine	
22	\ <i>\\r</i>	each additional machine after the first 5 machines	
23. 24.	Col	estling\$ untry Club golf courses\$0.40 per \$1,000 of total gross re	Ceinte
2 5 .		nufacturing, including every person, firm, corporation, fir	
_0.		tnership, manufacturing, processing, fabricating, desi	
		gineering and product, commodity, airplane, ship, selling any	
		duct at wholesale or to jobbers, or selling any such product at	
		selling any such product at retail, or selling any such product a	
		olesale and at retail, or any and every person contracting	
		eeing to manufacture, process, fabricate, design or engineer pr	
		nmodity, airplane, ship, machine, vehicle, instrumentality, tool or	
		ng for fee, charge, valuable consideration, or otherwise agreed n of money \$0.40 per \$1,000 of total gross re	
26.		ssage establishment	
27.		ssage Technician\$1	
28.		e Day Special Event Permit	

Resolution 7048 Adopted June 22, 2020	Cost Recovery Schedule	FY 2020-2021
29. Home Occupation	/Cottage Food Industry Permit	\$219
50% of the annual flat rate tax income derived from such home licensee shall be exempt from pusiness License Processing fe	persons 65 and over engaged in any in the first year. In subsequent years occupation does not exceed \$10,000 paying the annual flat tax rate but will e. In order to qualify for this reduced to return to substantiate that the annual ed \$10,000 per year.	s, provided that the annual 0 in any calendar year, the Il be subject to the Exempt rate, licensees shall submit
Expedited Business Licens	e Processing	\$75
Exempt (Annually) and Bus	siness License Processing	\$25

SECTION 12. LIFEGUARD

A. Junior Lifeguard Program

1.	Resident	\$575
	Second and subsequent Sibling	\$550
2.	Non-resident	\$600
	Second and Subsequent Sibling	\$575
3.	City of Seal Beach Employee (Dependent)	50% Discount
4.	City of Seal Beach Employee, Junior Lifeguard Instructor	(Dependent)Free
5.	Preparation swim class	\$150
6.	Conditioning swim class	\$150
7.	Last Chance swim class	\$75

SECTION 13. STATEMENT OF RESOLUTION

The restatement of this Resolution of existing rates and amounts for previously imposed taxes, fees, and charges is for the purpose of administrative convenience and is not intended, and shall not be construed, as the imposition, extension, or increase of any such tax, fee, or charge.

SECTION 14. EFFECTIVE DATE

This Resolution shall be effective <u>June 24, 2019</u> except for any agreements, contract contracts, plans and specifications submitted to the City prior to the date of adoption.



THIS PAGE INTENTIONALLY LEFT BLANK

